The Satisfaction of the Special Needâ D Students with E-Learning Experience During COVID-19 Pandemic: A Case of Educational Institutions in Indonesia,

by Juhriyansyah Dalle

Submission date: 08-Jun-2023 05:24PM (UTC+0700)

Submission ID: 2111680700

File name: -with-e-learning-experience-during-covid-19-pandemic-a-11371.pdf (662.27K)

Word count: 10139 Character count: 59159



CONTEMPORARY EDUCATIONAL TECHNOLOGY

ISSN: 1309-517X (Online)

2022, 14(1), ep334, https://doi.org/10.30935/cedtech/11371

Research Article



The Satisfaction of the Special Need' Students with E-Learning Experience During COVID-19 Pandemic: A Case of Educational Institutions in Indonesia

Amka Amka

Department of Special Need Education, Universitas Lambung Mangkurat, Banjarmasin, Indonesia ORCID: 0000-0003-4178-6196

Juhriyansyah Dalle

Department of Information Technology, Universitas Lambung Mangkurat, Banjarmasin, Indonesia ORCID: 0000-0002-5700-2766

Received: 31 May 2021 Accepted: 16 Sep 2021

Abstract

COVID-19 had a disastrous impact on the education sector resulting in a boom of online learning systems. This shift has severely impacted the underprivileged students with special needs due to the sudden implementation of special orders. Thus, it create the immense need to analyze distance learning media's effectiveness during the COVID-19 pandemic for students with special needs. The Elearning readiness and satisfaction of special needs students are scarcely investigated as in education and e-learning literature. Established on the community of inquiry (COI) model, this study aims to determine the factors that underpin students' satisfaction with their e-learning experience through the mediated mechanism of students online learning readiness. Surveying 178 special needs students from various Indonesian universities revealed that teaching presence, cognitive and social presence, and content quality, directly and indirectly, influence e-learning satisfaction. This extended and more comprehensive model would help educators better understand e-learning's use as an effective pedagogical platform, especially in the context of special needs students. Key policy implications and injections for future research are suggested.

Keywords: community of inquiry model, content quality, online learning readiness, students' cognitive presence, social presence, students' satisfaction with e-learning experience, teaching presence

INTRODUCTION

The year 2020 has been an unpredictable year due to the COVID-19 pandemic. This deadly pandemic affected businesses, jobs, and people's way of life across the globe (Ramos-Morcillo et al., 2020). Governments are striving to cope with the adverse effects on the economy and people's a day-to-day chore (Shehzadi et al., 2020; UN, 2020). Besides health, the education sector is the most affected sector, as schools, colleges, and universities had to shift to online learning system (Caskurlu et al., 2020; Fong et al., 2020). Therefore, online learning turned out to be an effective way of continuing the overall learning process between teachers and students (Warden et al., 2020).

There has been plenty of research on the effectiveness of the online education system and how students perceive it (Akyol & Garrison, 2008). Still, little to less is known about perceive it (Akyol & Garrison, 2008). Still, little to less is known about perceive it (Akyol & Garrison, 2008). Still, little to less is known about perceive it (Akyol & Garrison, 2008). Therefore, current study is an attempt to bridge this gap by investigating the factors leading to the satisfaction of the special need's students with e-learning

experience during the COVID-19 pandemic. Special needs students are those students who have any disability that impairs their ability to participate in a typical classroom environment (Samaila et al., 2020). For such students' various techniques and processes have been introduced to promote a healthy and effective learning environment.

One such thing is computer-aided technology, as it turned out to be supportive in aiding the students in understanding and learning the curriculum (Lee et al., 2020). In an online system, a teacher's role is to motivate, encourage, and guide students to achieve study-related objectives (Garrison et al., 2010; Luczak & Kalbag, 2018). Therefore, a teacher needs to have sound knowledge of the technological equipment, its usage, and its implications. To facilitate a positive learning environment, a teacher needs to ensure ongoing communication between learners and the teacher (Baharuddin & Dalle, 2019; Lim & Richardson, 2016; Yamamori, 2019). Therefore, teaching presence is highly important in the overall satisfaction of the learner, his/ her perceived learning, and sense of community.

Another importation factor in determining student satisfaction is the student's cognitive presence, which is the student's ability to construct and derive meaning through sustained reflection and discourse (Nagel & Kotzé, 2010; Sadeghi et al., 2018). For special needs students, the cognitive process differs from those of other students; therefore, they need individual attention and tools to be able to process, solve and integrate ideas they explored during the learning process (Beckmann & Weber, 2016). The cognitive presence requires a higher level of attention and thought process by the learner to critically look at things and explore them (Algahtani, 2011). Therefore, in this study, we will explore how special negative presence through e-learning. How their cognitive presence impacts their online learning readiness and satisfaction level with the e-learning experience?. The social presence of the students is another important factor described as the ability of learners to project themselves socially and symmetric properties and satisfaction, but research on its relationship with the online learning readiness of the special needs students and their satisfaction level with e-learning experience is scarce.

Moreover, e-learning supports flexibility in terms of time, space, and location, which has introduced innovation and creativity in teaching methods (Caskurlu et al., 2020). The content developed online for elearning can use various tools and methods like images, videos, audio, voice calls, instant messaging and emojis, etc., to create meaningful engagement between learners and instructors (Samaila et al., 2020). Learners can express opinions without hesitation and awkwardness associated with face-to-face interactions (Richard et al., 2020), reflecting that the content quality for e-learning greatly impacts the overall student's satisfaction, especially in the current pandemic, where institutes must rely highly on e-learning to cover study material. Moreover, in view of the sudden pandemic situation, it raised questions about the institutes' e-learning readiness in general and for students with special needs in focus. Therefore, this study also advanced by exploring online readiness for effective online interaction between the student and teacher, specifically for students with special needs. Online readiness is defined as an individual's ability to utilize e-learning resources and multimedia technologies to improve learning quality (Akyol & Garzino, 2008). In other words, online readiness involves having the physical and cognitive skills necessary to engage in an e-learning experience.

This study used the community of inquiry framework (COI model). COI assumes that teachers and students form a community. Thus, a satisfactory e-learning experience stems, which further engages them in critical thinking. Furthermore, it is stipulated that three popenees emerge from effective engagements between students and teachers in an online environment, i.e., teaching, social, and cognitive. However, in the elearning context, research into the community of inquiry framework is mostly theoretical rather than empirical (Bangert, 2008; Breivik, 2016). In addition to this limitation, the studies related to the community of inquiry framework that simultaneously takes into account the influence of all three factors' presence are scarce the literature (Kozan & Caskurlu, 2018; Law et al., 2019; Sawatsuk, 2018). To address these research gaps, this study developed a conceptual model to illustrate the influence of three presences, along with an environmental factor (content quality), on student's satisfaction with e-learning experiences through a mediated mechanism of online learning readiness. This study adds to the literature in terms of contributing

to special needs students' education and heir satisfaction with the e-learning experience. Thus, drawing on the community of inquiry (COI) model, this study attempts to determine the factors upper experience study with their e-learning experience. Moreover, the current study will answer the following questions.

- 1. Do teaching presence, students's online learning readiness and their satisfaction with e-learning experience?
- 2. Does special need students' online learning readiness is positively associated with their satisfaction with the e-learning experience?
- 3. Does special needs students' online learning readiness mediate between the presences (teaching presence, students' cognitive and social presence, and content quality) and satisfaction with the elearning experience?

2 LITERATURE REVIEW

Community of Inquiry (COI) Framework

The current study was established on the community of inquiry (COI) framework to investigate special needs students' satisfaction with the e-learning experience. COI explains the process of creating a deep and meaningful (collaborative-constructive) learning experience. It assumes that various actors of a particular scenario form a community; thus, a satisfactory e-learning experience makes them think critically. Furthermore, to create virtual environments like classroom-setting for effective engagement and interaction with students, many instructors shift to group-based learning through mediums like google, Zoom, and Microsoft Teams (Law et al., 2019). From these group-like communities, the concept of a community of inquiry framework has arisen. Besides, the community of inquiry (COI) framework was first developed to guide educators in using coffputer-mediated communications for learning purposes (Garrison et al., 2000; Wasike, 2017). Megeover, the community of inquiry framework suggests that an educational presence is created through teaching presence, social presence, and cognitive presence by incorporating meaningful collaborative activities between the teacher and student. Further, it illustrates that a group of individuals collaboratively construct knowledge for designing learning-based outcomes (Shehzadi et al., 2020). In the case of this study, these positive outcomes are special needs students' satisfaction level with their e-learning experience. The application of the COI framework in special needs students setting is another major advance made by this research.

Teaching Presence, Students' Cognitive Presence, Students' Social presence, Content Quality and Students' Satisfaction with the E-learning Experience

Teaching presence in this matter has been described as designing, facilitating, empowering, and leading the social and cognitive presence of the students to derive learning outcomes (Akyol & Garrison, 2008). In any online learning system, teaching presence is critical for the student's overall satisfaction as it depends upon the way a teacher designs coursework, its methodology, its delivery, and instruction (Law et al., 2019). Since physical availability is lacking in an online setting, hence a sound design developed by the teacher with clear instruction aids in creating a teaching presence (Richard et al., 2020). Literature reveals the impact of various factors that enhance the students' satisfaction level with the e-learning experience. However, the impact of teaching presence to enhance students' satisfaction level with e-learning experience, especially during the crises of COVID-19, has been rarely explored by the researchers. Additionally, in the case of a special need's student, it is important for a teacher to design courses and instructions that can improve understanding and ensure maximum engagement to make studer on the COI framework, the current study tried to bridge this gap in the literature and suggested that;

H1a: Teaching presence is positively associated with the students' satisfaction with the e-learning experience.

The term cognitive presence means designing a course that requires critical thinking and analysis by the 🚌 dents and involves them to come together for problem-solving (Garrison & Akyol, 2015; Law et al., 2019). Garrison et al. (2000) operationalize cognitive presence as a four-stage process leading to successful elearning outcomes starting from the ways students understand the problem, leading to their discussion about the problem with others, further leading to construction of information and meaning from that discussion, and ends with the solution of the problem through consensus building. In higher education, the importance of critical thinking is considered significant in building students' intellect (Kozan & Caskurlu, 2014); therefore, for this purpose, the interaction must be more structured and systematic (Beckmann & Weber, 2016; Giannousi & Kioumourtzoglou, 2016). Studies show that activity-based learning that involves problem-solving and intuitive thinking leads to higher satisfaction levels in students (Garrison & Cleveland-Innes, 2005; McKerlich et al., 2011). Moreover, especially in the context of special needs students and e-learning experience, it is found that many of them are physically or mentally impaired to perform cognitive presence (Samaila et al., 2020). Therefore, it lies in the design of the study to introduce ways that aid in developing these abilities in the students to make them more satisfied with their online learning experience (Garrison et al., 2010; Nedal & Alcoriza, 2018). Thus, based on the above literature and COI framework, which advocates the importance of cognitive abilities of an individual to get engage and happy with a particular learning experience, it is asserted that;

H1b: Student's cognitive presence is positively associated to students' satisfaction with the e-learning experience.

Students' social presence is "a sense of being in and belonging in a course and the ability to interact with other students and instructors although physical contact is not available" (Picciano, 2002, p. 20). Students consult each other to discuss projects and assignments, especially in a group assignment; they need to collaborate and participate actively (Bangert, 2008). Nonetheless, peer to peer online interaction builds up a social presence (Tung & Deng, 2006). Studies show that social presence affects online course enrollment, engagement, participation, and the students' satisfaction level (Lowenthal, 2010). Particularly for special needs, student studies found that emotional supports increase the level of satisfaction (Gunawardena & Zittle, 1997). Likewise, Rasmitadila et al. (2020), depicted the importance of instructional based strategies for enhancing special need students, satisfaction with their e-learning experience. Whereas the current study is unique in checking the impact of special need students' social presence to get satisfied with the online learning experience. Therefore, based on the above arguments and COI framework, which reflects the importance of social factors in an individual's learning experience, it can be stated that social presence for special needs students will help boost their confidence and expected to help them perform better for collaborative activities. Thus, it is hypothesized that;

H1c: Students' social presence is positively associated with students' satisfaction with the e-learning experience.

Content quality is an important and critical factor for developing overall satisfaction for e-learning based education (Bangert, 2008). It is particularly important that the e-learning systems can integrate different strides of content and navigation to respond to the diverse needs of the learners and avoid cognitive overload (Ehlers & Hilera, 2012). Literature shows that course intended interaction between students and teachers (Elzainy et al., 2020). Favale et al. (2020), in their study, reflected that in the e-learning system, the information quality determines the overall satisfaction of students with the system. Further, the institution and an instructor need to ensure that the content is well structured and well presented to ensure quality (Ramos-Morcillo et al., 2020). Exclusively for special needs students, the content matters a lot for developing sound understanding and engagement (Rasmitadila et al., 2020). Therefore, the content design would be of course, customized and unique based on the specific needs of the special needs students to promote a sense of community and collaboration to make the students satisfied (Caskurlu et al., 2020). Hence based on literature review and COI framework, it is proposed that:

H1d: Content quality is positively associated with students' satisfaction with the e-learning experience.

Teaching Presence and Students' Cognitive and Social presence, Content Quality and Students' Learning Readiness

Online readiness means the ability to adapt and manage self-directed online learning using tools, skills, and knowledge (Calli et al., 2013). This involves creating and sharing content online through synchronous and asynchronous applications (Shea et al., 2010). Students who emoll in online courses have varying readiness and preparedness levels (Joosten & Cusatis 2020). Rooted in the Community of Inquiry framework, the authors of the current study argued that some important factors trigger the students' online learning readiness positively, including teaching presence and students' cognitive and social presence, as well as content quality. The teacher's set of skills and knowledge is useful for designing the overall instructions, facilitating students to get ready for the online learning experience. A teacher can show his/her presence by taking various styles in an online session like a generative guide, conceptual facilitator, reflective guide, personal muse, and role-play who can motivate a student to participate in online sessions (Bangert, 2008). Effective learning has long been associated in the literature with an instructor's ability to convey necessary information and build understanding effectively (D Randy Garrison et al., 2010). Studies show that methodological choices compliment the complexity of one's learning outcomes; students get ready with the e-learning process. Still, students prefer face-to-face interaction for practical application of concepts (Giannousi & Kioumourtzoglou, 2016). Cognitive presence exists in the virtual environment created by providing the students to construct and derive meaning critically (Redmond, 2014). Therefore, cognitive presence forms the basis for the community of inquiry framework to derive learning-based outcomes (Law et al., 2019). Therefore, to support this process for special needs students online, the institutions and teachers must design an interactive session, provide tools required for problem-solving, and aid the students to feel comfortable with the e-learning process.

An important contribution of online social networks is that they have been able to bring people closer from around the globe, forming a sense of community (Lim & Richardson, 2016). People can share knowledge, information, and ideas with peers, friends, research scholars, and groups that are created specifically for knowledge sharing and information in information (Annand, 2011). Although many studies show that cognitive and teaching presence is a vital part of the community inquiry framework, social presence is necessary to create a sense of belonging among participants to accept the change (Shehzadi et al., 2020). Some studies also point out that groups with a strong social presence are more interested in learning via e-learning platforms (McKerlich et al., 2011). Literature shows that social presence promotes users' social motivation, improves the affordability of telecommunication systems, and enhances their willingness to participate in online interactions (Swan & Shih, 2005). In addition, the content developed should be relevant, up-to-date, flexible, interactive, and should be able to evaluate student's performance through examinations and quizzes so that they accept and get ready for the e-learning system (Shea et al., 2010). Studies show that high-quality content includes usability, the meaningfulness of content, and the adequacy of information (AlMulhem, 2020). For special need students, it is very critical to keep into consideration the quality of the content so that they feel comfortable to learn via the online platform as it is evident from the literature that students perceive a teacher's performance based on content quality in online interaction (Udo et al., 2011). Thus, based on the above discussion and COI framework following hypotheses are suggested:

H2a: Teaching presence is positively associated with the students' online learning readiness.

H2b: Students' cognitive presence is positively associated with their online learning readiness.

H2c: Students' social presence is positively associated with their online learning readiness.

H2d: Content quality is positively associated with students' online learning readiness.

Students' Online Learning Readiness and Satisfaction with E-learning Experience

There are various systems, software, and tools required to carry out e-learning (Calli et al., 2013). Therefore, higher-order learning is necessary to possess the intrinsic motivation and personal qualities to derive the meaning of online-based learning (Alnagar, 2020). The exact requirement varies with the contents of the design of the course. The know-how of operating telecommunication devices and using them to promote

learning, critical thinking, and research is known as online readiness (Calli et al., 2013). Moreover, online readiness includes technical skills, computer efficacy, attitude towards learning, and a sense of competitiveness (Ehlers & Figure 2012). Research suggests that students vary at their levels to interact and interpret information in an online learning environment (Azlan et al., 2020). In addition, Cooper et al. (2016), showed that greater online readiness leads to improved performance and learning, resulting in building overall satisfaction. Literature shows a direct and positive association between online learning readiness with students' enhanced performance (Wei & Chou, 2020) and satisfaction with the system (Kumar, 2021). Whereas, established on the COI framework current study is incremental in the body of research while examining the effect of online learning readiness on special need students' satisfaction with their e-learning experience during the tough times of COVID-19. Thus, it is hypothesized that;

H3: Online readiness is positively associated to students' satisfaction with the e-learning experience.

Mediating Mechanism of Online Readiness

The learning process in an online setting involves investigation, analysis, interpretation, and implementation of the information derived through online engagement. Goh et al. (2017) depicted that one hindrance leading towards dissatisfaction with online learning is the inability of the student to understand the content. Hence online readiness can help resolve that issue through building know-how and self-efficacy to promote understanding and learning. Literature shows that satisfaction is interrelated with interactive learning environments (Garrison & Cleveland-Innes, 2005). In terms of the current pandemic, where most universities are forced to switch towards online learning, students must possess online readiness for effective e-based learning (Fegert & Schulze, 2020).

Moreover, Ramos-Morcillo et al. (2020) argued that online readiness plays a critical role for teachers in designing an effective learning environment and improving the overall content quality. Online readiness is related to teaching presence because the teacher's design and structure will predict the kind of skills and information needed for effective learning. Also, the teacher's feedback impacts the understanding and interaction between student and teacher (Khalid & Quick, 2016). Similarly, cognitive presence greatly impacts the self-efficacy and technical ability of a student to perform learning-based activities (Chatzara et al., 2016). In addition, the social presence forms the basis of motivation and collaboration between students to construct a healthy learning environment through the exchange of information (Giannousi & Kioumourtzoglou, 2016).

Finally, a content quality greatly affects online readiness because it determines the subject matter's complexity and the information required to deal with it (AlMulhem, 2020). Despite the above literature review and arguments, which presents the impact of various factors affecting students' satisfaction level with their online learning experience. There is less evidence reflecting the underlying mechanisms that transmit various social and cognitive factors into positive outcomes related to students' learning. Hence, based on the above arguments, it is expected that online readiness will play the role of an underlying mechanism between all four presences mentioned in the conceptual framework of this study and special need students' satisfaction with the e-learning experience. Thus, the following hypotheses are suggested:

H4a: Online readiness mediates the association between the teaching presence and students' satisfaction with the e-learning experience.

H4b: Online readiness mediates the association between the students' cognitive presence and their satisfaction with the e-learning experience.

H4c: Online readiness mediates the association between the students' social presence and their satisfaction with the e-learning experience.

H4d: Online readiness mediates the association between content quality and students' satisfaction with the e-learning experience.

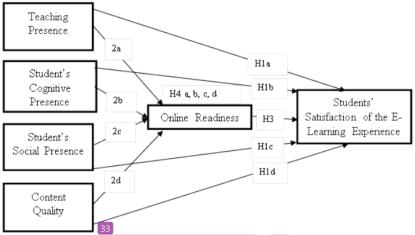


Figure 1. Theoretical framework of the study

Theoretical Framework

Based on the above hypotheses, the theoretical framework of the study incorporates using Garrison's Community of Inquiry framework and online readiness for special students is shown in **Figure 1**.

RESEARCH METHODOLOGY

A quantitative field survey comprised of 38 items was used to collect primary data from students with special needs studying in various campuses of six universities in the South Kalimantan province of Indonesia. These universities were ranked based on being chartered, is ensed, or accredited by the appropriate Indonesian higher education-related organization. They offered at least four-year undergraduate degrees (bachelor degrees) or post-graduate degrees (master or doctoral degrees) and delivered courses predominantly in a traditional, face-to-face, and distance education format. The survey started on 5 August 2020. In the first stage, data of potential participants was obtained by contacting the "Office of the Disability Accommodation" of the universities. In the second stage, students with disabilities were invited to seek their voluntary participation in the study using a link sent to them by email. From this link, they could access information on the research project. While sending links and information about the project, anonymity was assured to all potential participants. In total, 250 potential respondents with disabilities were approached who gave consent to participate in this study. Among all 210 students with a pecial needs returned the filled survey by email. After careful evaluation, it was noticed that some of the respondents gave incomplete responses, so they were excluded from the final response, and this study left with 178 useable questionnaires achieving a response rate of 71.2%.

The survey consisted of 38 items as well as 7 items about demographics. Teaching presence was measured with four items scale adapted from Arbaugh (2007). Students' cognitive and social presence was assessed with a 06 and 4-items scale, respectively, adopted from Arbaugh (2007). A four-item scale adopted from Ozkan & Koseler (2009) was used to measure the content quality, reflecting the students' perception that online module contents were up-to-date, interactive, and supported their learning purposes (Dalle et al., 2020, 2021). A 15-items scale adapted from Joosten & Cusatis (2020) was used to learning readiness. Finally, "students' satisfaction visit their online learning experience" was measured using four items adapted from Drennan et al. (2005). A "7-point Likert scale" ranging measured to assess the response of the students. Table 1 depicts the respondents' demographic characteristics.

Table 1. Respondents' demographic characteristics

Variables		Number	%age
Gender	Female	81	54.50%
	Male	97	45.50%
Age	18-25 years	74	41.57%
	26-30 years	49	27.52%
	31-35 years	41	23.03%
	36 and above	14	07.86%
Semester of experience with online courses	1-2	81	45.50%
	3-4	59	33.17%
	5-6	27	15.16%
	7- more	11	06.17%
Weekly time for 1 course	less than 1 hour	33	18.54%
	1-3 hour	42	23.59%
	4-6 hours or more	73	41.01%
	7 hours or more	30	16.85%
Degree level	Undergraduate	95	53.37%
	Graduate	74	41.57%
	Post-graduate	9	05.05%
Disability Type	ADD/ADHD	14	07.86%
	Learning disability	11	06.17%
	Psychiatric disability	21	11.79%
	Deaf/hard of hearing	59	33.16%
	Visual	33	18.54%
	brain injury	06	03.37%
	Cognitive/traumatic	08	04.49%
	Mobility disability	17	09.55%
	Other health	09	05.05%

DATA ANALYSIS AND RESULTS

Using SmartPIS 3, study results revealed a positive impact of the students' degree level on their satisfaction level with the e-learning experience. Therefore, it was controlled in all further analyses. Whereas SmartPLS3 was used to analyze the hypothesized paths along with reliabilities, validities, and factor loadings, etc. Tests of validity and reliability were performed to establish the discriminant validity amongst variables. To test the proposed hypotheses, measurement and structural models were analyzed.

Assessment of 65 Measurement Model

Confirmatory factor analysis; Reliability and validity

To investigate the psychometric 65 perties of the measures, confirmatory factor analysis was conducted using SmartPLS3. "Cronbach's α " and "composite reliability (CR)" were calculated to assess the reliability of measures as per directions provided by (Henseler et al., 2009; Mansoor & Noor, 2019). **Table 2** depicts the reliability of all the reflective measures based on Cronbach's α (above 0.70) and CR values. In addition, measures' "convergent and discriminant validity" was assessed. As "factor loadings" of all indicator variables were => 0.70 with \$\frac{1}{25}\$ ificant loading of each item (p < 0.01) onto its underlying variable and "average variance extracted" (AVE) of latent variables was above 0.50 for all study constructs, therefore, "convergent validity" was established (Henseler et al., 2015; Mansoor & Paul, 2021).

Amka & Dalle / Contemporary Educational Technology, 2022, 14(1), ep334

Table 2. Factor loadings, reliability, and validity

Constructs/indicators Ration Loadings AVE CR Cronback's or Presence Teaching presence 0.753 0.523 0.813 0.817 TP1 0.754 0.754 0.754 0.754 0.754 0.754 0.754 0.602 0.900 0.833 0.817 0.754 0.602 0.900 0.833 0.833 0.754 0.75	Table 2. Factor loadings, reliability, and validity									
Teaching presence 0.753 0.813 0.817 TP1 0.754 0.755 0.861 0.8285 0.755 0.861 0.8285 0.755 0.861 0.8285 0.755 0.805 0.755 0.805 0.755 0.805 0.755 0.805 0.755 0.805 0.755 0.805 0.805 0.805 0.755 0.805 0.805 0.755 0.805 0.750 0.805 0.755 0.805 0.750 0.805 0.750 0.805 0.750 0.805 0.805 0.750 0.750 0.804	Constructs/indicators		Factor L	oadings				AVE	CR	Cronbach's α
TP1		1	2	3	4	5	6			
TP2	Teaching presence							0.523	0.813	0.817
TP3	TP1									
TP4	TP2	0.754								
Students Cognitive Presence										
SCP1 0.786 SCP2 0.724 SCP3 0.790 SCP4 0.774 SCP5 0.841 SCP6 0.733 Students' Social Presence 0.761 SSP1 0.791 SSP2 0.791 SSP3 0.857 P4 0.706 CO1 0.789 CQ2 0.741 CQ3 0.706 CQ4 0.788 CQ5 0.7706 CQ4 0.788 CQ5 0.7706 CQ4 0.788 CQ5 0.7742 CQ6 0.7742 CQ7 0.741 CQ8 0.741 CQ9 0.741 CQ1 0.742 CQ2 0.742 CQ3 0.742 CQ4 0.736 CQ5 0.742 CQ6 0.742 CQ7 0.742 CQ8 0.691		0.761								
SCP2 0.724 SCP3 0.790 SCP4 0.774 SCP5 0.841 SCP6 0.733 SSUdents' Social Presence 0.761 SSP2 0.791 SSP3 0.857 P4 0.706 Content Quality 0.789 CQ2 0.741 CQ3 0.706 CQ4 0.788 CQ5 0.797 Spline Learning Readiness 0.552 0.907 0.844 OR1 0.704 OR2 0.742 0.751 0.755 0.751 0.7								0.602	0.900	0.833
SCP3 0.790 SCP4 0.774 SCP6 0.841 SCP6 0.733 Students' Social Presence 0.609 0.861 0.8285 SSP1 0.791 0.857 0.876 0.805 SSP3 0.857 0.706 0.876 0.805 CO1 0.789 0.285 0.876 0.805 CQ2 0.741 0.706 0.552 0.907 0.844 CQ3 0.706 0.706 0.552 0.907 0.844 CQ3 0.799 0.792 0.844 0.704										
SCP4 0.774 SCP5 0.841 SCP6 0.733 Students' Social Presence 0.609 0.861 0.8285 SSP1 0.761 SSP2 0.791 SSP3 0.857 0.805 0.805 P4 0.706 0.789 0.805 CQ1 0.741 0.789 0.805 CQ2 0.741 0.706 0.804 CQ3 0.706 0.706 0.805 CQ4 0.788 0.706 0.804 CQ5 0.797 0.844 CQ5 0.797 0.844 CQ2 0.742 0.742 0.742 CQ3 0.706 0.744 0.742 CQ4 0.736 0.736 0.853 CQ5 0.741 0.742 0.853 CQ6 0.755 0.742 0.742 CQ8 0.755 0.755 0.751 CQ8 0.773 0.730 0.811 CQ1 0.7751 0.760 0.760 CQ1 0.7751										
SCP5 0.841 SCP6 0.733 Students' Social Presence 0.601 SSP1 0.761 SSP2 0.791 SSP3 0.857 144 0.706 Content Quality 0.789 CQ2 0.7789 QQ2 0.7041 QQ3 0.706 QQ4 0.706 QQ4 0.708 QQ5 0.797 Spline Learning Readiness 0.704 QQ2 0.704 QQ3 0.805 QQ4 0.708 QQ5 0.907 QQ4 0.798 QQ5 0.907 QQ4 0.790 QQ5 0.907 QQ6 0.706 QQ7 0.844 QQ7 0.844 QQ8 0.704 QQ8 0.704 QQ8 0.704 QQ8 0.704 QQ8 0.704 QQ8 <td></td>										
SCP6 0.733 Students' Social Presence 0.609 0.861 0.8285 SSP1 0.791 0.791 0.701 0.701 0.701 0.701 0.701 0.702 0.702 0.702 0.702 0.702 0.704 0.702 0.704 0.702 0.704										
Students' Social Presence 0.609 0.861 0.8285 SSP1 0.791 0.791 0.791 0.791 0.791 0.791 0.791 0.791 0.791 0.792 0.792 0.792 0.792 0.792 0.792 0.792 0.792 0.792 0.792 0.792 0.792 0.792 0.794 0.792 0.794<										
SSP1 0.761 SSP2 0.791 SSP3 0.857 1P4 0.706 Content Quality 0.789 CQ2 0.741 CQ3 0.706 CQ4 0.788 CQ5 0.797 Inite Learning Readiness 0.704 OR2 0.794 OR3 0.742 OR3 0.742 OR3 0.741 OR5 0.722 OR6 0.736 OR4 0.741 OR5 0.723 OR6 0.853 OR7 0.742 OR8 0.0691 OR9 0.755 OR10 0.751 OR11 0.672 OR12 0.773 OR13 0.773 OR14 0.751 OR15 0.751 OR16 0.751 OR17 0.751 OR18 0.701 OR19 0.701 OR20 0.701 OR3 0			0.733							
SSP2 0.791 SSP3 0.857 CP4 0.706 Content Quality CQ2 0.741 CQ3 0.706 CQ4 0.788 CQ5 0.797 CQ5 0.797 Spine Learning Readiness 0.704 OR2 0.742 OR3 0.736 OR4 0.741 OR5 0.736 OR4 0.741 OR5 0.736 OR4 0.741 OR5 0.723 OR6 0.853 OR7 0.742 OR8 0.691 OR9 0.755 OR10 0.755 OR11 0.672 OR12 0.773 OR13 0.773 OR14 0.751 OR15 0.682 Students' Satisfaction with E-learning Experience 0.730 SSWELE1 0.871 SSWELE3 0.871				0.764				0.609	0.861	0.8285
\$\$P3\$ 0.857 0.706\$ Content Quality 0.789 0.741 0.706 CQ2 0.741 0.706 CQ3 0.706 CQ4 0.788 CQ5 0.797 CQ5 0.797 CQ6 0.797 CQ7 0.844 CQ7 0.704 CQ8 0.704 CQ8 0.742 CQ9 0.741 CQ9 0.741 CQ9 0.741 CQ9 0.741 CQ9 0.742 CQ9 0.742 CQ9 0.742 CQ9 0.755 CQ9 0.755 CQ9 0.755 CQ9 0.755 CQ9 0.751 CQ9 0.751 CQ9 0.751 CQ9 0.751 CQ9 0.751 CQ9 0.751 CQ9 0.773 CQ9 0.774 CQ9 0										
Content Quality CQ1 0.789 Q2 0.741 CQ3 0.706 CQ4 0.788 CQ5 0.797 CN1 CN2 CN2 CN3 CN3 CN4 CN5 CN5 CN7 CN1 CN2 CN3 CN3 CN3 CN3 CN3 CN3 CN3										
Content Quality 0.789 0.876 0.805 CQ1 0.741 0.706 0.706 0.706 0.706 0.706 0.704 0.706 0.704										
CQ1 0.789 CQ2 0.741 CQ3 0.706 CQ4 0.788 CQ5 0.797 Spline Learning Readiness 0.704 OR1 0.704 OR2 0.742 OR3 0.736 OR4 0.741 OR5 0.723 OR6 0.853 OR7 0.742 OR8 0.691 OR9 0.755 OR10 0.751 OR11 0.672 OR12 0.773 OR13 0.713 OR14 0.751 OR15 0.682 Students' Satisfaction with E-learning Experience 0.630 0.871 0.811 SWELE1 0.870 0.871 SWELE2 0.871 SWELE3 0.795				0.706					0.076	D 00F
CQ2 0.741 Q3 0.706 CQ4 0.788 CQ5 0.797 Shine Learning Readiness 0.704 OR1 0.7042 OR2 0.742 OR3 0.736 OR4 0.741 OR5 0.723 OR6 0.853 OR7 0.742 OR8 0.691 OR9 0.755 OR10 0.751 OR11 0.672 OR12 0.773 OR13 0.713 OR14 0.751 OR15 0.682 Students' Satisfaction with E-learning Experience 0.630 0.871 0.811 SWELE1 0.730 SWELE2 0.871 SWELE3 0.795					0.700			0.585	0.876	0.805
CQ3 0.706 CQ4 0.788 CQ5 0.797 Shine Learning Readiness 0.704 OR1 0.7042 OR2 0.742 OR3 0.736 OR4 0.741 OR5 0.723 OR6 0.853 OR7 0.742 OR8 0.691 OR9 0.755 OR10 0.751 OR11 0.672 OR12 0.773 OR13 0.713 OR14 0.751 OR15 0.682 Students' Satisfaction with E-learning Experience 0.630 0.871 0.811 SWELE1 0.730 SWELE2 0.871 SWELE3 0.795										
CQ4 0.788 CQ5 0.797 3 line Learning Readiness 0.704 OR1 0.704 OR2 0.742 OR3 0.736 OR4 0.741 OR5 0.723 OR6 0.853 OR7 0.742 OR8 0.691 OR9 0.755 OR10 0.751 OR11 0.672 OR12 0.773 OR13 0.713 OR14 0.751 OR15 0.682 Students' Satisfaction with E-learning Experience 0.630 0.871 0.811 SSWELE1 0.730 SSWELE2 0.871 SSWELE3 0.795										
COS 0.797 CoS 0.797 CoS										
Shine Learning Readiness 0.552 0.907 0.844										
OR1 0.704 OR2 0.742 OR3 0.736 OR4 0.741 OR5 0.723 OR6 0.853 OR7 0.742 OR8 0.691 OR9 0.755 OR10 0.751 OR12 0.773 OR13 0.713 OR14 0.751 OR15 0.682 Students' Satisfaction with E-learning Experience 0.630 0.871 0.811 SSWELE1 0.730 SSWELE2 0.871 SSWELE3 0.795					0.737			0.552	0.007	0.944
OR2 0.742 OR3 0.736 OR4 0.741 OR5 0.723 OR6 0.853 OR7 0.742 OR8 0.691 OR9 0.755 OR10 0.751 OR12 0.773 OR13 0.713 OR14 0.751 OR15 0.682 Students' Satisfaction with E-learning Experience 0.630 0.871 0.811 SSWELE1 0.730 SSWELE2 0.871 0.811 SSWELE3 0.795 0.795	OR1					0.704		0.332	0.307	0.844
OR3 0.736 OR4 0.741 OR5 0.723 OR6 0.853 OR7 0.742 OR8 0.691 OR9 0.755 OR10 0.751 OR12 0.773 OR13 0.713 OR14 0.751 OR15 0.682 Students' Satisfaction with E-learning Experience 0.630 0.871 0.811 SSWELE1 0.730 SSWELE2 0.871 0.811 SSWELE3 0.795 0.795										
OR4 0.741 OR5 0.723 OR6 0.853 OR7 0.742 OR8 0.691 OR9 0.755 OR10 0.751 OR11 0.672 OR12 0.773 OR13 0.713 OR14 0.751 OR15 0.682 Students' Satisfaction with E-learning Experience 0.630 0.871 0.811 SSWELE1 0.730 SSWELE2 0.871 0.811 SSWELE3 0.795 0.795										
ORS 0.723 OR6 0.853 OR7 0.742 OR8 0.691 OR9 0.755 OR10 0.751 OR12 0.773 OR13 0.713 OR14 0.751 OR15 0.682 Students' Satisfaction with E-learning Experience 0.630 0.871 0.811 SSWELE1 0.730 SSWELE2 0.871 0.811 SSWELE3 0.795										
OR6 0.853 OR7 0.742 OR8 0.691 OR9 0.755 OR10 0.751 OR11 0.672 OR12 0.773 OR13 0.713 OR14 0.751 OR15 0.682 Students' Satisfaction with E-learning Experience 0.630 0.871 0.811 SSWELE1 0.730 SSWELE2 0.871 SSWELE3 0.795										
OR7 0.742 OR8 0.691 OR9 0.755 OR10 0.751 OR11 0.672 OR12 0.773 OR13 0.713 OR14 0.751 OR15 0.682 Students' Satisfaction with E-learning Experience 0.630 0.871 0.811 SSWELE1 0.730 SSWELE2 0.871 SSWELE3 0.795										
OR8 0.691 OR9 0.755 OR10 0.751 OR11 0.672 OR12 0.773 OR13 0.713 OR14 0.751 OR15 0.682 Students' Satisfaction with E-learning Experience 0.630 0.871 0.811 SSWELE1 0.730 SSWELE2 0.871 SSWELE3 0.795										
OR9 0.755 OR10 0.751 OR11 0.672 OR12 0.773 OR13 0.713 OR14 0.751 OR15 0.682 Students' Satisfaction with E-learning Experience 0.630 0.871 0.811 SSWELE1 0.730 SSWELE2 0.871 SSWELE3 0.795										
OR10 0.751 OR11 0.672 OR12 0.773 OR13 0.713 OR14 0.751 OR15 0.682 Students' Satisfaction with E-learning Experience 0.630 0.871 0.811 SSWELE1 0.730 SSWELE2 0.871 0.871 SSWELE3 0.795										
OR12 0.773 OR13 0.713 OR14 0.751 OR15 0.682 Students' Satisfaction with E-learning Experience 0.630 0.871 0.811 SSWELE1 0.730 SSWELE2 0.871 SSWELE3 0.795						0.751				
OR13 0.713 OR14 0.751 OR15 0.682 Students' Satisfaction with E-learning Experience 0.630 0.871 0.811 SSWELE1 0.730 SSWELE2 0.871 SSWELE3 0.795	OR11					0.672				
OR14 0.751 OR15 0.682 Students' Satisfaction with E-learning Experience 0.630 0.871 0.811 SSWELE1 0.730 SSWELE2 0.871 SSWELE3 0.795	OR12					0.773				
OR15 0.682 Students' Satisfaction with E-learning Experience 0.630 0.871 0.811 SSWELE1 0.730 0.871 0.871 SSWELE2 0.871 0.795	OR13					0.713				
Students' Satisfaction with E-learning Experience0.6300.8710.811SSWELE10.730SSWELE20.871SSWELE30.795	OR14					0.751				
SSWELE1 0.730 SSWELE2 0.871 SSWELE3 0.795	OR15					0.682				
SSWELE2 0.871 SSWELE3 0.795	Students' Satisfaction with E-	learning E	xperience					0.630	0.871	0.811
SSWELE3 0.795							0.730			
	SSWELE2						0.871			
SSWELE4 0.772	SSWELE3						0.795			
	SSWELE4						0.772			

[&]quot;Note: CR, composite reliability; AVE, average variance extracted."

While using SmartPLS3, the most appropriate measure of discriminate validity is Heterotrait-Monotrait (HTMT) ratio (Henseler et al., 2015; Noor et al., 2021). The HTMT ratio value should be less than 0.9, as depicted in **Table 3** and **Figure 2** that all values were less than 0.9 for the entire model.

Table 3. Heterotrait-Monotrait ratio

Table 3. Heterotrait Monotrait ratio								
Constructs	Mean	STD.	1	2	3	4	5	6
Teaching presence	5.76	1.01	0.723					
Students' Cognitive Presence	5.23	1.23	0.453	0.776				
Students' Social Presence	5.08	1.80	0.501	0.394	0.780			
Content Quality	5.79	1.03	0.377	0.421	0.382	0.765		
Online Learning Readiness	5.62	1.41	0.523	0489	0.431	0.399	0.743	
Students' Satisfaction with E-learning Experience	5.18	1.32	0.465	0.542	0.468	0.479	0.401	0.793

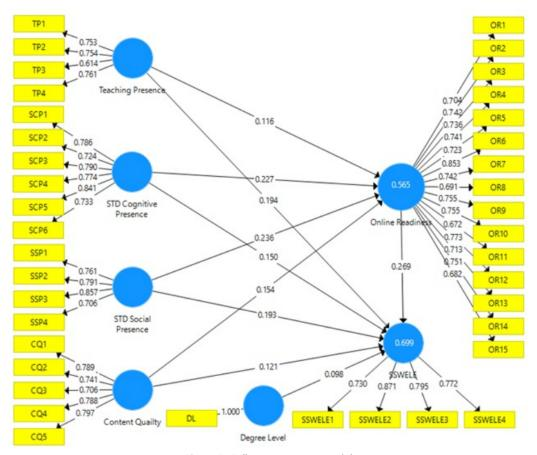


Figure 2. Full measurement model

70

Assessment of the Structural Model

To assess the structural paths, the Bootstrapping technique was performed, and 500 sub-samples were used to test the hypothesized links (see **Figure 3**). B-coefficient, t-value, and p-value were recorded to confirm the hypothesized relationships. Simultaneously, the Coefficient of Determination (R²) was used to assess the overall model fitness or change in the model (Mansoor, 2021). The results of the R² depicted a 69.9% change in the students' satisfaction level with the e-learning experience due to all direct variables as well as mediating variables. R² values reflect good model fitness.

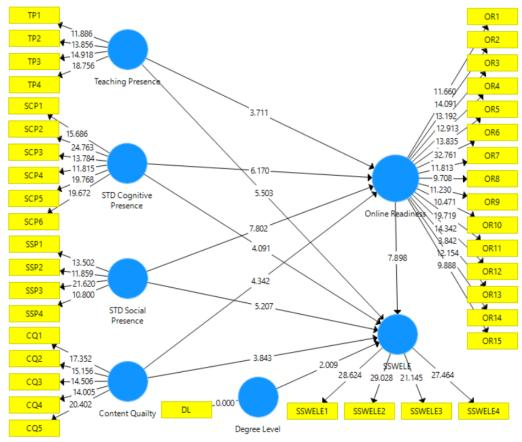


Figure 3. Full structural model

Direct hypothesis

Table 4 depicts the results of the direct as well as an indirect hypothesis. Results reveal a positive and significant association of teaching presence (β = .194***, t = 5.503), students' cognitive presence (β = .150***, t = 4.091) students' social presence (β = .193***, t = 5.207), and content quality (β = .121**, t = 3.843) with students' satisfaction with e-learning experience. Similarly, results also showed a positive and significant association of teaching presence (β = .116**, t = 3.711), students' cognitive presence (β = .227***, t = 6.170) students' social presence (β = .236***, t = 7.802), and content quality (β = .154**, t = 4.342) with students' online learning readiness. Students' online learning readiness was also positively and significantly related to their satisfaction with the e-learning experience (β = .269***, t = 7.898). Therefore, as shown in **Table 4**, hypothesis H1 a, b c and d and H2 a, b, c, and d and H3 of current study were supported by results.

Mediation hypothesis

As shown in **Table 4**, the mediation hypotheses H4 a, b, c, d was supported by study results. An indirect and positive effect of teaching presence (β = .211***, t = 6.023), students' cognitive presence (β = .141 **, t = 3.793) students' social presence (β = .123**, t = 3.121), and content quality (β = .207**, t = 5.832) with students' satisfaction with e-learning experience in the presence of students' online learning readiness as mediator was proved. Further, results showed the non-zero value for the lower and upper limit confidence interval supporting the significance level of findings.

Table 4. Hypothesis testing results

	Hypotheses	Std. Beta	t-Value	p-values	Findings
H _{1a}	TP → SSWELE	0.194	5.503	0.000	Supported
H _{1b}	SCP→ SSWELE	0.150	4.091	0.001	Supported
H _{1c}	SSP→ SSWELE	0.193	5.207	0.000	Supported
H_{1d}	cQ→ sswele	0.121	3.843	0.012	Supported
H_{2a}	TP → OR	0.116	3.711	0.017	Supported
H_{2a}	SCP→ OR	0.227	6.170	0.000	Supported
H_{2a}	SSP→ OR	0.236	7.802	0.000	Supported
H_{2a}	CQ→ OR	0.154	4.342	0.002	Supported
H ₃	OR→ SSWELE	0.269	7.898	0.000	Supported
H_{4a}	$TP \rightarrow OR \rightarrow SSWELE$	0.211	6.023	0.000	Supported
H_{4bc}	SCP→ OR→SSWELE	0.141	3.793	0.016	Supported
H _{4c}	SSP→ OR→ SSWELE	0.123	3.121	0.021	Supported
H_{4d}	CQ→ OR→SSWELE	0.207	5.832	0.000	Supported

Where: TP: Teaching presence; SCP: Students Cognitive Presence; SSP: Students' Social Presence; CQ: Content Quality; OR: Online Learning Readiness; SSWELE: Students' Satisfaction with E-learning

DISCUSSION

Findings of the Study

This study used the community of inquiry framework to determine special needs student's satisfaction with e-learning experience. The study also used content quality and online readiness to test their impact on student's satisfaction with the e-learning experience as the current pandemic has caused most educational institutions to shift towards e-based learning methods. Many concerns have arisen regarding the effectiveness of this method due to its sudden implementation to replace face to face learning methods. The most important is the students' satisfaction with online learning. Among various studies conducted on student satisfaction, only a few have investigated the needs of sizzal students with different disabilities (Chatzara et al., 2016). This study shows that teaching presence plays a vital role in building the overall satisfaction of student's e-learning experience, which is in line with previous literature (Khalid & Quick, 2016). The most important factor in teaching special needs student is to convey useful information conveniently that aids in learning and help to build understanding (Chukwuemeka & Samaila, 2020). This study showed that the instructor should make the course design highly accessible using different systems and apps to ensure flexibility and ease of use. The teacher should always ensure effective communication between the learner and the instructor. To address any ambiguities, a teacher should ensure presence both online and through emails for seamless communication (Caskurlu et al., 2020). A teacher should also provide clear instructions and expectations regarding the course and, in return, enhance students' performance.

The current study also showed that cognitive presence has a positive and significant impact on special needs students' satisfaction with the e-learning experience, which is also supported in previous studies (Akyol & Garrison, 2008; Redmond, 2014). To achieve this objective, the course should provide enough triggers that arouse interest and make students ponder over the puzzling question to initiate critical thinking and discussions. The cognitive process is also important for the healthy brain development of students with certain disabilities (Zhai et al., 2017). Therefore, it is inferred that the success of the overall inquiry framework relies on the student's cognitive presence. Hence the overall structure of the course must be cohesive to facilitate and engage learners.

Aligned with previous studies, the current study revealed that the students' social presence had a positive and significant impact in increasing their satisfaction with the e-learning experience (Annand, 2011; Lowenthal, 2010). The students participate and engage more actively when they develop strong bonds between group members. It also reduces anxiety and stress for following up with deadlines and exams. Also, constructive discussions within the group lead to cognitive discourse as they attract students to participate in various activities during online sessions (Kumar, 2021). Hence, courses with an innovative design that

encourage active participation and interaction between learners attract students to participate in group activities, further satisfying their overall learning experience.

This study also found a positive and significant relationship of content quality with students' satisfaction with the gearning experience, which is also in line with the literature (AlMulhem, 2020). Previous studies reflect that content quality plays an important role in special needs students' performance (Domínguez-Quintero et al., 2018), as it constitutes the foundation of learning; hence it affects the understanding, interaction, and cognitive skills necessa 32 to process the laid-out instructions. Adding to that, online adiness was found to be mediating between the student's satisfaction with the e-learning experience and teaching presence which is an important contribution of the current study. These findings suggest that the teacher needs to have sound knowledge about the systems and software involved in creating a meaningful experience. Besides, the instructor should be more interactive by creating open communication accessibility through asynchronous systems like email, recorded lectures on google classroom, YouTube, etc., so that the student can access it at convenience (Chung et al., 2020). Additionally, using an asynchronous system like instant messaging on WhatsApp, video call through skype or Microsoft teams, etc., also facilitates the students to learn at their best capacity.

Online readiness also mediated the association between the cognitive presence and student's satisfaction with the e-learning experience as to critically process and derive the meaning of the overall learning material; it is important for students to have thorough knowledge and information about how to access different apps and systems involved and how to follow instructions (Warden et al., 2020). Finally, online readiness was found to be playing a mediating role for social presence to increase student's satisfaction with the e-learning experience as it has been found in the literature that more time spent on social networks increases ease of each online readiness (Küsel et al., 2020). In the end, online readiness was found to be mediating between content quality and student's satisfaction with the e-learning experience. As discussed before, content quality is directly linked with increasing satisfaction of student learning experience; therefore, online readiness improves the overall interaction and seamless communication between instructor and learner.

Theoretical Implications

This study has made several theoretical advances. First of all, the current study utilized the community of inquiry framework while examining the impact of various social and cognitive factors on students' satisfaction level with e-learning experience, which has rarely been explored in literature. Moreover, including teaching' presence, content quality, students' social and cognitive presence and online readiness in a single conceptual model for empirical investigation is an important contribution of the current study, especially in the days of crises like COVID-19 where all the educational institutions are facing issues of connectivity with the students (Samaila et al., 2020b). Thus, the current study has opened future research avenues to use other such models and relevant theories with online readiness and students' satisfaction with the e-learning experience to bring important policy insights for the practitioners. The current study also contributes to building an understanding of special needs students and factors affecting their satisfaction; therefore, the educational institutions, educational leaders, and teachers can consider the discussed factors to facilitate the special needs students to gain maximum benefit from the online sessions. This study also contributes to dealing with challenges the higher education sector faces in the current pandemic, where e-learning has suddenly emerged as a mandatory part of the continuing learning process. This study shed light on the process to help understand how special needs student satisfaction can be increased by delivering an interactive program that builds on their cognitive and social presence. Another major advantage of this research is collecting data from special need students of Indonesian higher education institutions. Such attempts in literary circles, especially from developing Asian countries, are scarce, and empirical evidence would help conceptualize further growth in the field.

Practical Implications

This study has various implications for teachers, educational leaders, and policymakers. Special needs students are an important part of society, and they need special care and attention (Rasmitadila, 2020),

especially while facing a crisis like COVID 19 pandemic. Thus, based on the importance of teachers' presence as depicted by the study results, the developers and teachers should take caution in designing a course that ensures students' satisfaction with the e-learning experience. They should focus on giving clear instructions and offering multiple teaching methods that are accessible to the student. The instructor should also encourage real-time interaction beyond the classroom to develop understanding and address ambiguities. In addition, it is an instructor's job to provide an environment where students feel closer to each other and can share their ideas, concerns, and mutual interests. The instructor needs to set clear expectations for participants on how to be a productive member of the community. As the literature suggests that, the casestudy scenario and what-if questions also trigger critical thinking (Lee et al., 2020). Thus, quizzes, time-series, and activity-based training sessions also help students build and acquire critical discourse by contributi cognitive presence. Besides, there is a need to devise innovative teaching practices and processes to encourage students to socially participate in online learning sessions by engaging them in simple and distinctive tasks. Adding to that, the immediate evaluation system based on short term activities can also attract students to be cognitively active and participative in online sessions. Moreover, all these general implications should be customized for students with special needs, and before implementing any new elearning policy, the online readiness of special need students should be assessed and affirmative action to be taken to facilitate the students with special needs in higher education institutions. Hence, this research not only provided insights for global policymakers and scholars but has also attempted to grab the attention of Indonesian scholars and policymakers towards the necessity of a customized learning environment for students with special needs during current and post pandemic era.

Limitations and Future Directions

Although the researcher tried to cover most of the areas regarding the students' satisfaction in detail, there are some limitations as this study was conducted in a cross-sectional time setting and data was collected through structured survey items, which showed the impact and significant limitations but cannot cover detail feelings and emotions of these students. Although bootstrapping was performed to increase the generalizability of this research on a larger data set. But still, the data of 178 students from only one province of Indonesia is less to generalize the findings of this study. Future studies may consider this limitation and collect data from larger samples in a wider geographical area. Also, this study focused on special needs students; in general, any specific disability was not highlighted. Future studies can focus on what activities arouse the greatest cognitive triggers in special needs students. Future studies can also focus on the specific types of disabilities like hearing or sight or brain-related illness or physically impaired and what challenges are faced by those students, and what kind of course structure and the online interactive system can best suited for their needs. Future studies can also include more in-depth interviews and focus group discussions of parents and teachers who work together to supportanting for these students and what challenges are faced by them when creating a learning environment for students with special needs. A comparative study of students with special needs and normal students measuring both group satisfaction and e-learning readiness will help to answer many unanswered questions in literature and will shed light on multiple unexplored areas that the current study failed to capture due to time and resource constraints. Similarly, a cross-cultural study comparing the satisfaction and e-learning readiness of special need students from two different geographical regions will help shed light on many grey areas in this field. Such research attempts will surely help to advance the literature in this stream of research.

Author contributions: All authors were involved in concept, design, collection of data, interpretation, writing, and critically vising the article. All authors approve final version of the article.

Funding: The authors received no financial support for the research and/or authorship of this article.

Declaration of interest: Authors declare no competing interest.

Data availability: Data generated or analysed during this study are available from the authors on request.

REFERENCES

- Akyol, Z., & Garrison, D. R. (2008). The development of a community of inquiry over time in an online course: Understanding the progression and integration of social, cognitive, and teaching presence. *Journal of Asynchronous Learning Networks*, 12, 3-22.
- Algahtani, A. (2011). Evaluating the effectiveness of the e-learning experience in some universities in Saudi Arabia from male students' perceptions. (Doctor of Philosophy), The University of Durhan.
- AlMulhem, A. (2020). Investigating the effects of quality factors and organizational factors on university students' satisfaction of e-learning system quality. *Cogent Education*, 7(1), 1787004. https://doi.org/10.1080/2331186X.2020.1787004
- Alnagar, D. K. F. J. (2020). Using an artificial neural network to predicted student satisfaction in e-learning. American Journal of Applied Mathematics Statistics in Biopharmaceutical Research, 8(3), 90-95.
- Annand, D. (2011). Social presence within the community of inquiry framework. *International Review of Research in Open Distributed Learning*, 12(5), 40-56. https://doi.org/10.19173/irrodl.v12i5.924
- Arbaugh, J. B. (2007). An empirical verification of the community of inquiry framework. Journal of Asynchronous Learning Networks, 11(1), 73-85. https://doi.org/10.24059/olj.v11i1.1738
- Azlan, C. A., Wong, J. H. D., Tan, L. K., Huri, M. S. N. A., Ung, N. M., Pallath, V., Tan, C. P. L., Yeong, C. H., & Ng, K. H. (2020). Teaching and learning of post-graduate medical physics using Internet-based e-learning during the COVID-19 pandemic—A case study from Malaysia. *Physica Medica*, 80, 10-16. https://doi.org/10.1016/j.ejmp.2020.10.002
- Baharuddin, B., & Dalle, J. (2019). Transforming learning spaces for elementary school children with special needs. *Journal of Social Studies Education Research*, 10(2), 344-365.
- Bangert, A. (2008). The influence of social presence and teaching presence on the quality of online critical inquiry. *Journal of Computing in Higher Education*, 20(1), 34-61. https://doi.org/10.1007/BF03033431
- Beckmann, J., & Weber, P. (2016). Cognitive presence in virtual collaborative learning: Assessing and improving critical thinking in online discussion forums. *Interactive Technology Smart Education, 13*(1), 52-70. https://doi.org/10.1108/ITSE-12-2015-0034
- Breivik, J. (2016). Critical thinking in online educational discussions measured as progress through inquiry phases: A discussion of the cognitive presence constructs in the community of inquiry framework. *International Journal of E-Learning & Distance Education*, 32(1), 1-16.
- Calli, L., Balcikanli, C., Calli, F., Cebeci, H. I., & Seymen, O. F. (2013). Identifying factors that contribute to the satisfaction of students in e-learning. *Turkish Online Journal of Distance Education*, 14(1), 85-101.
- Caskurlu, S., Maeda, Y., Richardson, J. C., & Lv, J. (2020). A meta-analysis addressing the relationship between teaching presence and students' satisfaction and learning. *Computers Education for Primary Care, 157*, 103966. https://doi.org/10.1016/j.compedu.2020.103966
- Chatzara, K., Karagiannidis, C., & Stamatis, D. (2016). Cognitive support embedded in self-regulated e-learning systems for students with special learning needs. *Education Information Technologies*, 21(2), 283-299. https://doi.org/10.1007/s10639-014-9320-1
- Chukwuemeka, E. J., & Samaila, D. (2020). Teachers' perception and factors limiting the use of high-tech assistive technology in special education schools in North-West Nigeria. *Contemporary Educational Technology*, 11(1), 99-109. https://doi.org/10.30935/cet.646841
- Chung, E., Subramaniam, G., & Dass, L. C. (2020). Online Learning Readiness among University Students in Malaysia amidst COVID-19. *Asian Journal of University Education*, 16(2), 46-58. https://doi.org/10.24191/ajue.v16i2.10294

- Cooper, M., Ferguson, R., & Wolff, A. (2016). What can analytics contribute to accessibility in e-learning systems and to disabled students' learning? [Paper presentation]. Proceedings of the sixth international conference on learning analytics & knowledge. https://doi.org/10.1145/2883851.2883946
- Dalle, J., Raisinghani, M.S., Putra, P.P., Suriansyah A., Hadi, S., & Sahara, B. (2021). A technology acceptance case of Indonesian senior school teachers: Effect of facilitating learning environment and learning through experimentation. *International Journal of Online Pedagogy and Course Design*, 11(4), 45-60. https://doi.org/10.4018/IJOPCD.2021100104
- Dalle, J., Siyoto, S., Astika, N.D., Negara, D.J., Chandra, T., Anam, K. (2020). Moderating role of IT adoption and mechanism of dynamic capabilities on Indonesian pharmaceutical firms' performance. Systematic Reviews in Pharmacy, 11(9), 982-992. https://doi.org/10.31838/srp.2020.9.142
- Domínguez-Quintero, A. M., González-Rodríguez, M. R., & Paddison, B. (2018). The mediating role of experience quality on authenticity and satisfaction in the context of cultural-heritage tourism. *Current Issues in Tourism*, 23(2), 248-260. https://doi.org/10.1080/13683500.2018.1502261
- Drennan, J., Kennedy, J., & Pisarski, A. (2005). Factors affecting student attitudes toward flexible online learning in management education. *Journal of Educational Research*, *98*(6), 331-338. https://doi.org/10.3200/JOER.98.6.331-338
- Ehlers, U. D., & Hilera, J. R. (2012). Special Issue on quality in e-learning. *Journal of Computer Assisted Learning*, 28(1), 1-3. https://doi.org/10.1111/j.1365-2729.2011.00448.x
- Elzainy, A., El Sadik, A., & Al Abdulmonem, W. (2020). Experience of e-learning and online assessment during the COVID-19 pandemic at the College of Medicine, Qassim University. *Journal of Taibah University Medical Sciences*, 15(6), 456-462. https://doi.org/10.1016/j.jtumed.2020.09.005
- Favale, T., Soro, F., Trevisan, M., Drago, I., & Mellia, M. (2020). Campus traffic and e-Learning during COVID-19 pandemic. *Computer Networks*, 176, 107290. https://doi.org/10.1016/j.comnet.2020.107290
- Fegert, J. M., & Schulze, U. M. J. (2020). COVID-19 and its impact on child and adolescent psychiatry—a German and personal perspective. *Irish Journal of Psychological Medicine*, *37*(3), 243-245. https://doi.org/10.1017/ipm.2020.43
- Fong, S.J., Li, G., Dey, N., Crespo, R. G., & Viedma, E. H. (2020). Composite Monte Carlo decision-making under high uncertainty of novel coronavirus epidemic using hybridized deeplearning and fuzzy rule induction. *Applied Soft Computing Journal*, 93, 106282. https://doi.org/10.1016/j.asoc.2020.106282
- Garrison, D. R. (2003). Cognitive presence for effective asynchronous online learning: The role of reflective inquiry, self-direction and metacognition. Elements of quality online education: Practice direction, 4(1), 47-58.
- Garrison, D. R., & Cleveland-Innes, M. (2005). Facilitating cognitive presence in online learning: Interaction is not enough. *The American Journal of Distance Education*, 19(3), 133-148. https://doi.org/10.1207/s15389286ajde1903_2
- Garrison, D. R., Anderson, T., & Archer, W. (2000). Critical inquiry in a text-based environment: Computer conferencing in higher education. *The Internet and Higher Education, 2*(2-3), 87-105. https://doi.org/10.1016/S1096-7516(00)00016-6
- Garrison, D. R., Cleveland-Innes, M., & Fung, T. S. J. (2010). Exploring causal relationships among teaching, cognitive and social presence: Student perceptions of the community of inquiry framework. *The Internet Higher Education*, 13(1-2), 31-36. https://doi.org/10.1016/j.iheduc.2009.10.002
- Giannousi, M., & Kioumourtzoglou, E. (2016). Cognitive, social, and teaching presence as predictors of students' satisfaction in distance learning. *Mediterranean Journal of Social Sciences*, 7(2 S1), 439. https://doi.org/10.5901/mjss.2016.v7n2s1p439

- Goh, C., Leong, C., Kasmin, K., Hii, P., & Tan, O. (2017). Students' experiences, learning outcomes and satisfaction in e-learning. *Journal of E-learning Knowledge Society, 13*(2), 117-128. https://doi.org/10.20368/1971-8829/1298
- Gunawardena, C. N., & Zittle, F. J. (1997). Social presence as a predictor of satisfaction within a computer-mediated conferencing environment. American Journal of Distance Education, 11(3), 8-26. https://doi.org/10.1080/08923649709526970
- Henseler, J., Ringle, C. M., & Sarstedt, M. (2015). A new criterion for assessing discriminant validity in variance-based structural equation modeling. *Journal of the Academy of Marketing Science*, 43(1), 115-135. https://doi.org/10.1007/s11747-014-0403-8
- Henseler, J., Ringle, C. M., & Sinkovics, R. R. (2009). The use of partial least squares path modeling in international marketing. In *New challenges to international marketing*. Emerald Group Publishing Limited. https://doi.org/10.1108/S1474-7979(2009)0000020014
- Joo, Y. J., Lim, K. Y., & Kim, E. K. (2011). Online university students' satisfaction and persistence: Examining perceived level of presence, usefulness and ease of use as predictors in a structural model. *Computers Education for Primary Care*, 57(2), 1654-1664. https://doi.org/10.1016/j.compedu.2011.02.008
- Joosten, T., & Cusatis, R. (2020). Online learning readiness. American Journal of Distance Education, 34(3), 180-193. https://doi.org/10.1080/08923647.2020.1726167
- Khalid, M. N., & Quick, D. (2016). Teaching presence influencing online students' course satisfaction at an institution of higher education. *International Education Studies*, *9*(3), 62-70. https://doi.org/10.5539/ies.v9n3p62
- Kozan, K., & Caskurlu, S. (2018). On the Nth presence for the community of inquiry framework. *Computers & Education*, 122(1), 104-118. https://doi.org/10.1016/j.compedu.2018.03.010
- Kumar, S. P. (2021). Impact of online learning readiness on students satisfaction in higher educational institutions. *Journal of Engineering Education Transformations*, 34, 64-70. https://doi.org/10.16920/jeet/2021/v34i0/157107
- Küsel, J., Martin, F., & Markic, S. (2020). University students' readiness for using digital media and online learning—Comparison between Germany and the USA. *Education Sciences*, 10(11), 313. https://doi.org/10.3390/educsci10110313
- Law, K. M., Geng, S., & Li, T. (2019). Student enrollment, motivation and learning performance in a blended learning environment: The mediating effects of social, teaching, and cognitive presence. Computers Education for Primary Care, 136, 1-12. https://doi.org/10.1016/j.compedu.2019.02.021
- Lee, R., Hoe Looi, K., Faulkner, M., & Neale, L. (2020). The moderating influence of environmental factors in an extended community of inquiry model of e-learning. *Asia Pacific Journal of Education, 41*(1), 1-15. https://doi.org/10.1080/02188791.2020.1758032
- Lim, J., & Richardson, J. C. (2016). Exploring the effects of students' social networking experience on social presence and perceptions of using SNSs for educational purposes. *The Internet Higher Education, 29,* 31-39. https://doi.org/10.1016/j.iheduc.2015.12.001
- Lowenthal, P. R. (2010). Social presence. In Social computing: Concepts, methodologies, tools, and applications (pp. 129-136). IGI Global. https://doi.org/10.4018/978-1-60566-984-7.ch011
- Luczak, C., & Kalbag, A. (2018). The appropriateness and effectiveness of cross-aged peer mentoring in the learning environment. *International Journal of Humanities, Arts and Social Sciences, 4*(2), 76-84. https://doi.org/10.20469/ijhss.4.10003-2

- Mansoor, M. (2021). Citizens' trust in government as a function of good governance and government agency's provision of quality information on social media during COVID-19. *Government Information Quarterly*, 38(4), 101597. https://doi.org/10.1016/j.giq.2021.101597
- Mansoor, M., & Noor, U. (2019). Determinants of Green Purchase Intentions: Positive Word of Mouth as moderator. *Journal of Business & Economics*, 11(2), 143-160.
- Mansoor, M., & Paul, J. (2021). Consumers' choice behavior: An interactive effect of expected eudaimonic well-being and green altruism. *Business Strategy and the Environment*, 1-16. https://doi.org/10.1002/bse.2876
- McKerlich, R., Riis, M., Anderson, T., & Eastman, B. (2011). Student perceptions of teaching presence, social presence, and cognitive presence in a virtual world. *MERLOT Journal of Online Learning and Teaching*, 7(3), 324-336.
- Nagel, L., & Kotzé, T. G. (2010). Supersizing e-learning: What a Col survey reveals about teaching presence in a large online class. *The Internet Higher Education*, 13(1-2), 45-51. https://doi.org/10.1016/j.iheduc.2009.12.001
- Nedal, O. A., & Alcoriza, M. G. O. (2018). Challenges in education: The untold story of students in Lanao Kapanglao, Glan, Sarangani province. *Journal of Advances in Humanities and Social Sciences*, 4(3), 118-126. https://doi.org/10.20474/jahss-4.3.1
- Noor, U., Mansoor, M., & Rabbani, S. (2021). Brand hate and retaliation in Muslim consumers: does offensive advertising matter? *Journal of Islamic Marketing*. https://doi.org/10.1108/JIMA-10-2020-0316
- Ozkan, S., & Koseler, R. (2009). Multi-dimensional students' evaluation of e-learning systems in the higher education context: An empirical investigation. *Computers & Education*, *53*(4), 1285-1296. https://doi.org/10.1016/j.compedu.2009.06.011
- Picciano, A.G. (2002). Beyond student perceptions: Issues of interaction, presence, and performance in an online course. *Journal of Asynchronous Learning Networks*, 6(1), 21-40. https://doi.org/10.24059/olj.v6i1.1870
- Ramos-Morcillo, A. J., Leal-Costa, C., Moral-García, J. E., & Ruzafa-Martínez, M. J. (2020). Experiences of nursing students during the abrupt change from face-to-face to e-learning education during the first month of confinement due to COVID-19 in Spain. *International Journal of Environmental Research Public Health*, 17(15), 5519. https://doi.org/10.3390/ijerph17155519
- Rasmitadila, R., Widyasari, W., & Prasetyo, T. (2020, July). The Impact of Using Instructional Strategy Based on The Brain's Natural Learning Systems for Special Needs Students in the Inclusive Classroom. In *Proceeding of International Conference of Management, Education and Social Science* (Vol. 1, No. 1, pp. 1-7). https://doi.org/10.31098/mess.v1i1.8
- Redmond, P. (2014). Reflection as an indicator of cognitive presence. *E-Learning Digital Media*, 11(1), 46-58. https://doi.org/10.2304/elea.2014.11.1.46
- Richardson, J., Maeda, J., Lv, J., & Caskurlu, S. (2017). Social presence in relation to students' satisfaction and learning in the online environment. *Computers in Human Behavior*, 71, 402-417. https://doi.org/10.1016/j.chb.2017.02.001
- Sadeghi, S., Sajjadi, S. N., Nooshabadi, H. R., & Farahani, M. J. (2018). Social-cultural barriers of Muslim women athletes: Case study of professional female athletes in Iran. *Journal of Management Practices, Humanities and Social Sciences*, 2, 6-10. https://doi.org/10.33152/jmphss-2.1.2
- Samaila D., Chukwuemeka E. J., & Babatunde A.E. (2020). Assessment of availability, adequacy and condition of high-tech assistive technology resources in special education schools in North-West Nigeria. *International Journal of Research and Innovation in Social Science, IV*(I), 185-190.

- Samaila D., Mailafia I, A., Ayanjok K, M., & Chukwuemeka E. J., (2020). Impact of Covid-19 pandemic on people with disabilities and its implications on special education practice in Nigeria. *International Journal of Innovative Science and Research Technology (IJISRT)*, 5(6), 803-808.
- Sawatsuk, B., Darmawijaya, I. G., Ratchusanti, S., & Phaokrueng, A. (2018). Factors determining the sustainable success of community-based tourism: Evidence of good corporate governance of Mae Kam Pong Homestay, Thailand. *International Journal of Business and Economic Affairs*, 3(1), 13-20. https://doi.org/10.24088/IJBEA-2018-31002
- Shea, P., Hayes, S., Vickers, J., Gozza-Cohen, M., Uzuner, S., Mehta, R., Valchova, A., & Rangan, P. J. (2010). A re-examination of the community of inquiry framework: Social network and content analysis. *The Internet Higher Education*, 13(1-2), 10-21. https://doi.org/10.1016/j.iheduc.2009.11.002
- Shehzadi, S., Nisar, Q. A., Hussain, M. S., Basheer, M. F., Hameed, W. U., & Chaudhry, N. I. (2020). The role of digital learning toward students' satisfaction and university brand image at educational institutes of Pakistan: A post-effect of COVID-19. Asian Education Development Studies, 10(2), 276-294. https://doi.org/10.1108/AEDS-04-2020-0063
- Swan, K., & Ice, P. (2010). The community of inquiry framework ten years later: Introduction to the special issue. *The Internet and Higher Education*, 13(1-2), 1-4. https://doi.org/10.1016/j.iheduc.2009.11.003
- Swan, K., & Shih, L. F. (2005). On the nature and development of social presence in online course discussions. Journal of Asynchronous Learning Networks, 9(3), 115-136. https://doi.org/10.24059/olj.v9i3.1788
- Tung, F.-W., & Deng, Y.-S. (2006). Designing social presence in e-learning environments: Testing the effect of interactivity on children. *Interactive Learning Environments*, 14(3), 251-264. https://doi.org/10.1080/10494820600924750
- Udo, G. J., Bagchi, K. K., & Kirs, P. J. (2011). Using SERVQUAL to assess the quality of the e-learning experience. Computers in Human Behavior, 27(3), 1272-1283. https://doi.org/10.1016/j.chb.2011.01.009
- UN: Human Rights Commission (2020). Covid-19 and the rights of persons with disabilities: Guidance.
- Warden, C. A., Yi-Shun, W., Stanworth, J. O., & Chen, J. F. (2020). Millennials' technology readiness and self-efficacy in online classes. *Innovations in Education Teaching International*, 1-11. https://doi.org/10.1080/14703297.2020.1798269
- Wasike, C. N. (2017). Financial regulation as moderating in the influence of corporate governance, institutional quality, human capital, and firm size on financial institutions performance in Kenya. *Journal of Administrative and Business Studies*, 3(6), 292-304. https://doi.org/10.20474/jabs-3.6.4
- Wei, H. C., & Chou, C. (2020). Online learning performance and satisfaction: do perceptions and readiness matter?. *Distance Education*, 41(1), 48-69. https://doi.org/10.1080/01587919.2020.1724768
- Yamamori, K. (2019). Classroom practices of low-cost STEM education using scratch. Journal of Advanced Research in Social Sciences and Humanities, 4(6), 192-198. https://doi.org/10.26500/JARSSH-04-2019-0601
- Zhai, X., Gu, J., Liu, H., Liang, J.-C., & Tsai, C.-C. (2017). An experiential learning perspective on students' satisfaction model in a flipped classroom context. *Journal of Educational Technology Society and Mental Health*, 20(1), 198-210.

Correspondence: Amka Amka, Department of Special Need Education, Universitas Lambung Mangkurat, Banjarmasin, Indonesia. E-mail: amka.plb@ulm.ac.id

The Satisfaction of the Special Needâ 🗆 Students with E-Learning Experience During COVID-19 Pandemic: A Case of Educational Institutions in Indonesia,

ORIGINA	ALITY REPORT				
9 SIMILA	% ARITY INDEX	4% INTERNET SOURCES	6% PUBLICATIONS	2% STUDENT	PAPERS
PRIMAR	Y SOURCES				
1	ijmmu.c Internet Sourc				<1%
2	Submitt Student Pape	ed to American	College of Edu	ıcation	<1%
3	Walfish. Reliabilit Presente Measure	A. Wise, David L "A Review and ties of the MMP ed in Their Resp ement and Evalu elopment, 2017	Comparison of I-2, MCMI-III, a ective Test Ma uation in Coun	f the and PAI anuals",	<1%
4	library.c	oapen.org			<1%
5		ed to Kuala Lum ty College	npur Infrastruc	cture	<1%
6	Submitt Student Pape	ed to Middlesex	County Colleg	ge	<1%

7	Yunqing Zhang, Aweewan Mangmeechai. "Exploring the Factors of Undergraduate Learners' Engagement and Knowledge Sharing for Sustainable hMOOC Learning", International Journal of Sustainable Development and Planning, 2022 Publication	<1%
8	www.elektronikschule.de Internet Source	<1%
9	"Variables Affecting E-Learning Services Quality in Indonesian Higher Education:	<1%

10 www.econstor.eu
Internet Source

Information Technology Education: Research,

Students' Perspectives", Journal of

فوزية العوبثانى. "تحسين جودة المقررات الإلكترونية عبر الإنترنت للتعليم العالى: مراجعة للنظريات والأدبيات العلمية الإنترنت للتعليم العالى: مراجعة للنظريات والأدبيات العلمية (Quality) التى تدعم معايير الجودة كواليتى ماترز وتقديم نموذج مقترح للمقررات الإلكترونية عبر Improving the Quality of Online Courses for Higher Education: A Review of Theories and Scholarly Literature Underpinning Quality Matte", الأزهر): مجلة التربوية والنفسية والاجتماعية), علمية محكمة للبحوث التربوية والنفسية والاجتماعية),

Publication

2020

Publication

12	kuscholarworks.ku.edu Internet Source	<1%
13	digitalcollections.wesleyan.edu Internet Source	<1%
14	ieomsociety.org Internet Source	<1%
15	repository.up.ac.za Internet Source	<1%
16	www.lcbr-archives.com Internet Source	<1%
17	www.up.ac.za Internet Source	<1%
18	Long Pham, Kioh Kim, Bruce Walker, Thomas DeNardin, Hanh Le. "Development and Validation of an Instrument to Measure Student Perceived E-Learning Service Quality", International Journal of Enterprise Information Systems, 2019 Publication	<1%
19	"Parenting Across Cultures", Springer Science and Business Media LLC, 2022	<1%
20	Carlon, S "The community of inquiry instrument: Validation and results in online health care disciplines", Computers & Education, 201209	<1%

21	Fang-Wu Tung, Yi-Shin Deng. "Designing social presence in e-learning environments: Testing the effect of interactivity on children", Interactive Learning Environments, 2006 Publication	<1%
22	Heather Kanuka, Bob Heller, Kam Jugdev. "The factor structure of teaching development needs for distance - delivered e - learning", International Journal for Academic Development, 2008 Publication	<1%
23	Marcela Fang, Kijung Choi. "E-Learning Achievement of Higher Education Students: Role of Students' Learning Readiness, Grit and Characteristics", International Journal of e- Education, e-Business, e-Management and e- Learning, 2022 Publication	<1%
24	Submitted to Massey University Student Paper	<1%
25	cmuj.cmu.ac.th Internet Source	<1%
26	core.ac.uk Internet Source	<1%
27	journal2.um.ac.id Internet Source	<1%

34	Faten F. Kharbat, Abdallah Alshawabkeh, M. Lynn Woolsey. "Identifying gaps in using artificial intelligence to support students with intellectual disabilities from education and health perspectives", Aslib Journal of Information Management, 2020 Publication	<1%
35	Horng, Jeou-Shyan, Meng-Lei (Monica) Hu, Chih-Ching (Chris) Teng, Han-Liang Hsiao, and Chih-Hsing (Sam) Liu. "Development and validation of the low-carbon literacy scale among practitioners in the Taiwanese tourism industry", Tourism Management, 2013. Publication	<1%
36	International Journal of Retail & Distribution Management, Volume 42, Issue 5 (2014-09-16)	<1%
37	Joksimović, S., D. Gašević, V. Kovanović, B. E. Riecke, and M. Hatala. "Social presence in online discussions as a process predictor of academic performance: Social presence in online discussions", Journal of Computer Assisted Learning, 2015. Publication	<1%
38	Journal of Hospitality and Tourism Technology, Volume 7, Issue 2 (2016) Publication	<1%

- Liwei Hsu. "Modelling Determinants for the Integration of Web 2.0 Technologies into Hospitality Education: A Taiwanese Case", The Asia-Pacific Education Researcher, 2014

 Publication
- <1%

<1%

Mahfuza Zaman Ela, Tunvir Ahamed Shohel, Taufiq-E-Ahmed Shovo, Lubaba Khan, Nusrat Jahan, Md. Tanvir Hossain, Md. Nazrul Islam. "Prolonged lockdown and academic uncertainties in Bangladesh: A qualitative investigation during the COVID-19 pandemic", Heliyon, 2021

Publication

- Mohd Sadiq, Mohd Adil, Justin Paul. "Organic food consumption and contextual factors: An attitude-behavior-context perspective",
 Business Strategy and the Environment, 2022
- <1%

- Murat Çınar, Murat Ekici, Ömer Demir. "A snapshot of the readiness for e-learning among in-service teachers prior to the pandemic-related transition to e-learning in Turkey", Teaching and Teacher Education, 2021
- <1%

Publication

43

- Olga Goncharova, Alina Maslova, Svitlana Kirsanova, Alona Rutkovska, Yulia Yehorova. "Virtual learning anxiety: A case study of
- <1%

Pedagogical University (Ukraine)", Review of Education, 2022

Publication

44	Shea, P "A re-examination of the community of inquiry framework: Social network and content analysis", The Internet and Higher Education, 201001 Publication	<1%
45	aisel.aisnet.org Internet Source	<1%
46	dspace.ut.ee Internet Source	<1%
47	edisciplinas.usp.br Internet Source	<1%
48	eujournal.org Internet Source	<1%
49	library.purdueglobal.edu Internet Source	<1%
50	philpapers.org Internet Source	<1%
51	read.aupress.ca Internet Source	<1%
52	vbn.aau.dk Internet Source	<1%
	1 1	

www.pedocs.de
Internet Source

54

Ardvin Kester S. Ong, Yogi Tri Prasetyo, Mariela Celine C. Sacro, Alycia L. Artes et al. "Determination of factors affecting customer satisfaction towards "maynilad" water utility company: A structural equation modelingdeep learning neural network hybrid approach", Heliyon, 2023

<1%

Publication



Submitted to Institute of Graduate Studies, UiTM

<1%

Student Paper

56

Jiaming Fang, Yunfei Shao, Chao Wen.
"Transactional quality, relational quality, and consumer e-loyalty: Evidence from SEM and fsQCA", International Journal of Information Management, 2016

<1%

Publication

57

Kim A. Hosler, Bridget D. Arend. "The importance of course design, feedback, and facilitation: student perceptions of the relationship between teaching presence and cognitive presence", Educational Media International, 2012

<1%

Publication



63

Guoqiang Cui, Barbara Lockee, Cuiqing Meng. "Building modern online social presence: A review of social presence theory and its instructional design implications for future trends", Education and Information Technologies, 2012

<1%

Publication

64

HORZUM, Mehmet Baris, KAYMAK, Zeliha Demir and GUNGOREN, Ozlem Canan. "Structural Equation Modeling Towards Online Learning Readiness, Academic Motivations, and Perceived Learning", İletişim Hizmetleri, 2015.

<1%

Publication

65

Md. Mominur Rahman, Mohammad Ekramol Islam. "The Impact of Green Accounting on Environmental Performance: Mediating Effects of Energy Efficiency", Research Square Platform LLC, 2023

<1%

Publication

66

Meyer, Katrina A.. "Student Engagement in Online Learning: What Works and Why: Student Engagement Online", ASHE Higher Education Report, 2014.

<1%

Publication

67

Peggy Semingson, Pete Smith, Henry I. Anderson. "chapter 2 Emerging Big Data

<1%

Sources for Community of Inquiry-Focused Educational Researchers", IGI Global, 2018

Publication

68

Yasser Kareem Al-Rikabi, Gholam Ali Montazer. "Extracting the main aspects of e-Learning readiness assessment for Iraqi universities", 2023 10th International and the 16th National Conference on E-Learning and E-Teaching (ICeLeT), 2023

<1%

Publication

69

Yung-Ming Cheng. "How gamification and social interaction stimulate MOOCs continuance intention via cognitive presence, teaching presence and social presence?", Library Hi Tech, 2023

<1%

Publication



ir.unimas.my

Internet Source

<1%

Exclude quotes

On

Exclude matches

Exclude bibliography On

Off