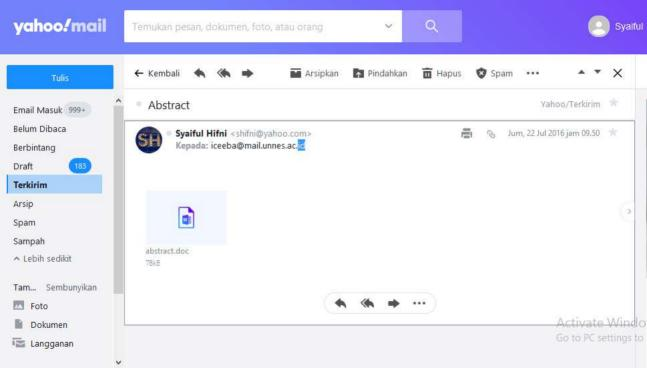
RIWAYAT KORESPONDENSI: Jurnal Dinamika Akuntansi Vol. 9, No. 1, March 2017, pp. 33-48

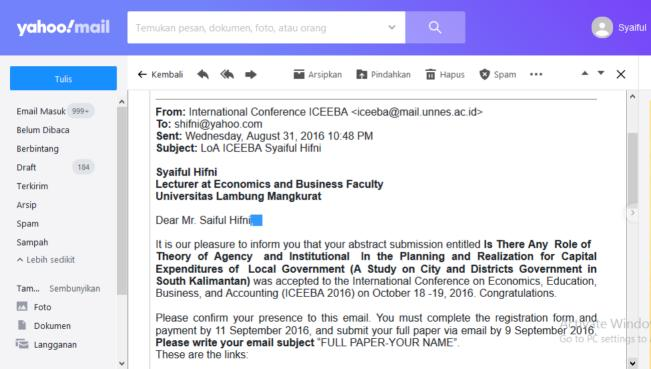
ARTIKEL: The Role of Agency and Institutional Theory in the Planning and Realization for Capital Expenditures

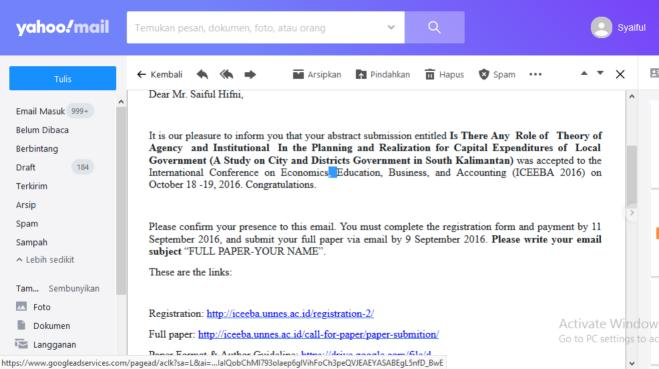
Tahap	Tanggal	Referensi dokumen
Artikel untuk ICEEBA 2016	22 Juli 2016-	File 2.1.;2.2.; 2.3; 2.4
Korespondensi ICEEBA untuk	3 Desember 2016	File 3.1.; 3.2.
Submit artikel ke JDA		
Proses komunikasi terkait	April 2017- Juni 2017	File 4.1.; 4.2.
publikasi *)		
Publikasi **)	31 March 2017	
		File 5.1.;5.2.; 5.3.

*) Konfirmasi karena artikel belum diterima publikasinya

**) Artikel dikomunikasikan, yang terbit bulan Maret 2017







https://mail.yahoo.com/d/folders/folders=2&sortOrder=date_asc/messages/A Md2imIAN1hTV-yU3gS68CnTcXc

Is There Any Role of Theory of Agency and Institutional In the Planning and Realization for Capital Expenditures of Local Government (A Study on City and Districts Government in South Kalimantan)

Syaiful Hifni Lecturer at Economics and Business Faculty Universitas Lambung Mangkurat shifni@yahoo.com

ABSTRACT

The capital expenditures are part of direct expenditure in the regional budget. The other elements of capital expenditures are: personnel expenditure, and spending on goods and services. Planning and realization for capital expenditure in the regional budget for Government Regional Work Units is a part of policy regional financial each management in fiscal decentralization policy which need be increased to achieve value significantly over time. Increasing in planning and realization of capital expenditures is directly related to the amount of capital expenditure element that strengthens physical infrastructure which would strengthen economic growth for social welfare, regional competitiveness for facilitation and liberalization a single market and production base in AEC era. This study examines the role of agency theory and institutional theory in relation with planning and realization of capital expenditures of 82 (Eighty Two) Government Work Units of 3 (Three) regional government, namely Banjarmasin City, Banjar District, and Tanah Laut District in South Kalimantan Province. This study contributes to the accounting literature to assess role of conceptual framework with agency theory and institutional theory. The result of study showed : there are differences in the implementation of capital expenditure to meet AEC pillars and social welfare purposes by increasing capital expenditure through the role of the agency theory, and institutional theory. Relationship of agency theory and institutional theory with social welfare and AEC with the amount of C Contingency coefficient 0,313 and Cramer Coefficient of Association 0.191 indicates there are "Moderate correlation: substantial relationship" and "Small correlation; Lower relationship association.

Keywords: Capital Expenditure, Theory of Agency, Institutional Theory, Social Welfare, ASEAN Economi Community (AEC)

1.Introduction

The decision making process of planning and realization of direct expenditure carried out referring to regulation in the financial management of the State / Region. To fulfill the duty in development, every regional government should prepare and create the budget framework and the regulatory framework of capital expenditure, as part of direct expenditures and as part regional expenditures which has the goal to achieve social welfare in realtion with the regional autonomous in Indonesia. In Article 2 of Law No. 17 of 2003 on State Finance, stated one of the country's financial scope is regional expenditure/regional spending. In this Act states, that government expenditure and regional expenditure was detailed down to organizational units, functions, programs, activities and types of expenditure. Spending classified into 2 (two) categories, namely: (i) Direct expenditure, and (ii) Indirect expenditure. Sidik (2007) argue that financial responsibility is a core component of decentralization. Fiscal decentralization AECns setting limits for decision making at the sub-national level by strengthening the power and responsibilities of lower tiers of public administration in providing and financing public goods and services. Government expenditure comprises three broad kinds of expenditure: (i) Transfer or benefiit, (ii) provisison of public services, and (iii) administration. The first category consists mainly of welfare and super payments, where the crown distributes money to people without expectation of a service of any kind to be provided. Public services include both direct government provision of services such as health and education as well as funding others to provide these services. Public administration which includes spending to provide policy advice, construct and enforce regulation, standard setting, and other administration related to the core functions of governmennt (NZIER, 2013: 4).

According to Law on State Finance, decision plans and budgeting as well as decision of capital expenditures realization are part of a system of financial management referring to local budgets instrument. This process includes a number of phases, where each phase requires the activity of decision-making in meeting planning management output namely Budget Work Plan (BWP) and Document of realization of direct expenditure in the Budget Execution Document (BED). Planning and realization of capital expenditure which referring to program/activities in local government is part of the participation process of budgeting, the establishment of the project or activity as an activity that involves many aspects through the attitude of managerial Budget Team for the performance of decision, as the way in which projects are planned and carried out follows a sequence beginning with an agreed strategy. Project management is the process of developing substantive, systematic data about each parameter in order to maximize the effectiveness of the decision. (Govindarajan, 1986, EC, 2002; HBS, 2002). Starting from the aspect of regulation as the primary basis for the policy to determine Budget Work Plan of GWUs and Budget Execution List of GWUs for capital expenditure/spending activity in the regional budget instrument.

Perspective of planning decisions and realization of capital expenditures is as contingency (Otley, 1980), because the result of this process be determined with many

different aspects in every decision-making environment. This perspective describing that no information system that is universally applicable to all circumstances and at all locations of its application. This theory explains there are other situational factors that interact in influencing certain situations. Brownell (1982), and Govindarajan (1986), describes classification aspects of contingency and individual and organizational attributes as a variable that is contingency. The variables are expressed as contingency factors that influence the planning and control systems within the organization.

In policy making was needed the conceptual framework approach for relevant strengthening of regulatory formal as reference in the decision of the planning and realization of capital expenditure. As the implementation of the decisions related to public policy, the explanations can be taken through the agency theory (Jensen and Meckling, 1976), and as well as institutional theory (DiMaggio and Powell, 1983). Perspective of agency theory put forward in accordance with the description that: "... conclusion drawn from formal economic models (i.e. agency theory) that ignored the behavioral factor should be interpreted cautiously" (Kren, 1997: 4). AECnwhile, DiMaggio and Powell (1983), put forward the concept of isomorphic mechanisme which described as competitive isomorphism and institutional isomorphism. The concept of competitive isomorphism with regard to the description of the organization's efficiency and economic survival of the organization, while the institutional isomorphism with regard to the strength of their social environment that gives rise to a certain pressure for organizations to be able to develop certain practices that can be accepted in the organizational environment.

The combination of the regulation framework and theoretical framework is required for fulfill planning and realization of capital expenditures. This process will involves many parties in planning and determining of capital expenditure, so that will cause conflicts of interest. Appropriate Agency Theory (Jensen and Meckling, 1976), explains the key points related to "agency relationship" which describes the contractual relationship between the agent and the principal or the stakeholders, the "divergent interests" and goals. In balancing the relationship with the "principal", whether the agent has acted appropriate and in-appropriate, because the agent has managerial opportunism. This concept describes the tendency of the attitude of behavior in specific actions to meet their own interests. Managerial opportunism inhibit prosperity principal on the main objective to be achieved organization. To explain the phenomenon of self-interest in the public budgeting, agency theory can be used as a theoretical basis (Smith & Bertozzi, 1998).

Based on relation in "A Principal-Agent Theory Approach" to Public Expenditure Management in Developing Countries, be stated A well-functioning public expenditure management (PEM) system is considered a critical pillar of government efficiency (Luc and Elisabeth, 2006). Meanwhile, Shantayana et al, (1996), has showed: "Using data from 43 developing contries over 20 years we show that an increase in the share of current expenditure has positive and statistically significant growth effects. By contrast, the relationship between the capital component of public expenditure and per capita growth is negative. Thus, seemingly productive expenditure when used in excess could become unpredictive. These results imply that developing contry government have been misallocating public expenditures in favor of capital expenditures at the expense of current expenditures (Shantayana et al, P. 313).

Institutional theory has explanation tool in the form of the concept of isomorphism. This concept is a tool or a trigger that explains how and why the organization will ultimately have a tendency to move from diversity (diversity) to the level of equalization or similarity (similarity). Di Maggio and Powell (1983) suggested a mechanism isomorpik among others in the form of Competitive isomorphism, as a reference for the practice of the organization's efficiency and survival of economically from the organization, and Institutional isomorphism as the strength of the social environment which gave specific pressure for institutions / organizations to be able to develop organizational practice which accepted by the organization (DiMaggio & W. Powell, 1983). This theory as a complement of the economic theory that has the common AECning (in general), and the special significance (particular) is Expressed as a resource dependency theory (Carpenter and Feroz, 2001: 565). Appropriate description of this theory, the integration of institutional theory and the theory of resources dependency is to develop a theoretical framework that helps explain an election process in planning decisions and decision taking in realization. This referring to the accountability of economic resource allocation for organization.

Appropriate mechanism refers to the regulation (Government Regulation No. 25 of 2004) describes the stages in the planning and realization of capital expenditure as part of the forming projected value of direct expenditure in Budget Work Plan of Governmental Work Units (GWUs) and determination of its realization in Budget Execution Document (BED) of GWUs. This stage shall refer to the stages of the activity: (i) the stage of determination Budget General Policy (BGP), which based on (Regional development plan in medium term / Government Work plan, aspirations of stakeholders, the performance of the previous period, the basic assumptions in economic, and policy development related to the development priorities). BGP containing program / activities with indicative ceiling value. (ii) the determination "Priorities and Ceiling Budget While" which was discussed between the executive and parliament. This stage as fulfilment a planning process which produces documents Work Plan Budget of GWUs. (Iii) determination of the realization budget as evaluation process stage to determine the Budget Execution/Realization Document of GWUs. Fulfillment for the stages above involve various aspects which into consideration for decision-making based on compliance with regulatory aspects.

Relevance of capital expenditure planning and its realization has implications for the achievement of good governance for local governments. This thing related with regard to efforts to suppress errors in the implementation of financial management procedures. This is related to the phenomenon (Garamfalvi (1997), which states that corruption can occur at all levels of budgeting, from planning to the payment of public funds. The phenomenon of corruption is politically (political corruption) can occur in the phase of planning and budgeting, as at this stage a political decision is dominant, there is a way to redirect the allocation of public resources. Then, the context of corruption occurring in the implementation of the budget is administrative corruption (administrative corruption), in this case due to the administrative decisions which are predominant. the phenomenon develops where there is a potential political corruption will lead to administrative corruption. Because of regulatory compliance (ex ante, ex post) for financial management, adherence to internal controls, compliance with accounting standards, and transparency in the management of government as the condition for the fulfillment of good governance.

Therefore, future research ought to focus more on the idea-based endogenous growth models to check the robustness of Policy Recommendations. Moreover, the inclusion of hitherto unexplored types of government expenditure, e. g., on the rule of law ", would be desirable (Andreas and Johanna, 2008). Various studies related to the planning and realization of capital expenditure on the organization has been done. Rating in percentage of the existing of spending on investment to serve the public to the expected of spending on investment to serve the public as a public service quality level of macro-level (Widojono, and Muzakar, 2013). Planning and realization of capital expenditure in terms of physical infrastructure spending which effectively became the basis for the development goals of social welfare and regional competitiveness in an era of AEC. It is as one component in economic growth in the global environment, namely the accumulation of capital which includes capital expenditure and investment in physical (Todaro, 2006). Econometric analysis of the results of research showed that in the short term, construction spending and employee spending are not significantly influence economic growth, but in the long term development spending significant effect on economic growth statistics, while the labor force has no effect on economic growth (Handoko, 2013: 179). Other studies previously, showed significantly, that there was a relationship between regional economic growth, spending and development expenditure Capital expenditure perspective gives a role to the (Adi, 2006, Nworji, 2012). achievement of development objectives for social welfare and even meet the requirements related to competitiveness in the era of the AEC. In accordance Adi Hari (2006) showed a CR value to the relationship between Spending for Development and Economic Growth amounted to 8.417. It can be concluded that the regional development spending has a positive and significant impact on economic growth.

In this case the role of regulation would guide for decision of plans and realization program/activity referring to capital expenditure projection. Capital expenditures be determined in planning and realization referring to Budget General Policy and "Priorities and Ceiling Budget While " which needs to strengthened with the perspective of agency theory and institutional theory. It will bring and enhance management to achieve relevan decision in order to meet social welfare and also to achieve regional competitiveness in the ASEAN region. the perspective of management in the planning and realization of capital expenditures was needed to achieve objectives the social welfare and in relation to the challenges and implementation of ASEAN Economic Community (AEC) 2015. Indeed, the whole point of a universal welfare policy is not to discriminate between citizens, not to separate "the needy" and "the poor" from other citizens and to treat them differently. Social policy should seek instead a moral obligation to furnish all citizens with, in Amarty Sen's words, basic capabilities (Sen 1982). This stands in contrast to the situation under a selective and a conservative (mixed) system, as the public discourse about social policy in a universal system cannot be conducted in the terms indicated by the question: "what shall we do about these deviant groups/individuals?" (Bo and Dietlind, 2001: p. 12).

Other Research result showed that: "The researcher found that there is a statistically significant impact of the current expenses paid on health, economic affairs, and housing and community facilities and of the capital expenditures on health and economic affairs

on economic growth in Jordan, and there is no statistically significant impact of the current expenses on education and of the capital expenditures on education, housing and community facilities on economic growth in Jordan." (Ali, 2014: p. 164). "In Paper [2], be stated the hypothesis that local (municipal) expenditures, in part, can be explained by regional (county) expenditures, with formulate and estimate a demand model for municipal services that is defined conditional on the county expenditures. The results imply a positive dependency between the provision of county and municipal services. Moreover, the results suggest that the hypothesis of weak separability between the provision of county and municipal services can be rejected. In addition, we cannot reject the hypothesis that the regional expenditures are weakly exogenous in the local expenditure equation". (Johan, 2001).

To fulfill duty in development, regional government takes reference namely regulation framework to establish budget framework. Determination for planning and realization of capital expenditure need as decision making process will related to content of decision and environment where decision will taken. This policy referring to decisions which will involves many parties. Jones stated policy definition (1984: 26): "as a standing decision characterized by behavioral consistency on the part of both Reviews those who make it and Reviews those who abide by it". Every establishment of policies will be related to the context of the "who" earned "what" and "how" to get it. There are various aspects determines for the policy implementation.

For global issue, perspective aspect in line with policy implementation has been investigated as antecedent variables that influences performance for implementation. One of this variable is the role of regulation with dimension, namely : (i) goal clarity, (ii) completeness of regulation forms, (iii) acceptance of regulation, and (iv) easiness to apply. (Syaiful, 2013; Mahfud, 2015). The result showed the fact for the weakest of the role of regulation toward the implementation. The weakness associated with the role of regulation which consists of : goal clarity, completeness of regulation forms, acceptance of regulation, and easiness to apply of regulation to support the implementation of the accounting system and performance of information system. This weakness can be appeared as failure to follow form and content of regulation in meet the preventive method (ex ante) from ineffectiveness of accounting system and performance of information system, and failure to avoid punitive (ex post) in administrative punishment form from supervision externally. This empirical facts show the existence of barriers to the effectiveness of achieving accrual base financial reporting in local government.

Based on the description in background, research problem formulation raised is, how do difference and relationship of planning and realization of capital expenditure with the role of the agency theory aspect, the institutional theory aspects and objectives of social welfare for Regional Competitiveness in AEC. Hipothesis test be acted to explain and to predict the phenomenon in decision making process for planning and realization capital expenditure regional governments. Research purposes based on the background and the formulation of the issues raised, is to know how differences and relationship of planning and realization of capital expenditure with the role of the agency theory aspect, the institutional theory aspects and objectives of social welfare for Regional Competitiveness in AEC.

2. METHODS 2.1.Research Design

This research is a quantitative research with non-parametric statistical tests.

2.2. Research methods

2.2.1. Subject and Object Research

Subjects of research are Government Work units (GWUs) in Banjarmasin City, Banjar District, and Tanah Laut District Government. Characteristics of the subjects be selected for each GWU which have Budget Work Plan and Budget execution Document for regional budget yearly. The object of study is the agency theory, and institutional theory, aspects of Social Welfare, and the implementation of AEC.

2.2.2. Data analysis

Data were analyzed by analysis of informational and statitistik analysis using nonparametric Chi-square and C Contingency. Phase of data analysis is done by collecting a score for each variable with each indicator. Indicators that fulfilled rated 1 and for indicators that are not met be valued 0. The maximum number of each indicator of each variable is 5 and the lowest value is 0. Use of Contingency table, where this table contains the distribution of observed frequencies (Fo) generated from tabulation of scores from each indicator of one variable. Based on data from Fo can be calculated distribution that expected as frequency (Fe)generated by using the formula:

 Σ ij = ni x nj / N, where:

 Σ ij = frequency distribution of expected in the row and column i to j

- ni = number of frequencies on the line to i
- nj = number of frequencies in the column to j
- N = the total number of frequencies

i = 1, 2, 3, ...

j - 1, 2, 3, ...

Xo² calculations generated from the data with the formula :

$$\begin{array}{l} r & k \\ Xo^2 &= \sum\limits_{I=1}^r \sum\limits_{j=1}^k (\ Oij - \sum ij \)^2 \ / \ \sum ij \ , \ where: \\ r = Coulumn \\ k = row \\ Oij = observed \ frequency \ distribution \ row \ i \ and \ column \ j \\ \sum ij = expected \ frequency \ distribution \ row \ i \ and \ column \ j \end{array}$$

 Xo^2 value compared to the value X2 table, namely to test Ho1 on different test, where if $Xo^2 > X^2$ table then H01 can be rejected, and, if $Xo^2 < X^2$ table then H01 can not be rejected. X^2 table is determined according to the table Chi-Square, namely the (row - 1) x (column 1). The coefficient of Contingency (Contingency C) obtained by the formula: $C = \sqrt{Xo^2 / N + Xo^2}$ where: $C = \text{coefficient value is limited ie associations between 0 < 1, where: 0 = no correlation and 1 = a perfect relationship$

 $Xo^2 = Chi$ squared observations

N = number of responses in observation

Contingency coefficient value is also calculated based on the formula Cramer Coefficient of Association by the formula: $C = \sqrt{Xo2 / N}$ (L-1) for $L = \min (r \ x \ c)$. Interpretation of the value of C based Guilford's Empirical Rule.

Table 1

Guilford's Empirical Rule

Nilai	Interpretasi
0,0 - < 0,2	Slight correlation : almost negligible relationship
> 0,2 - < 0,4	Small correlation ; low relationship
>0,4 - < 0,7	Moderate correlation : substantial relationship
>0,7 - < 0,9	High correlation: dependable relationship
>0,9-1	Very high correlation: very dependable relationship

http://psycnet.apa.org/index.cfm?fa=buy.optionToBuy&id=1974-01085-001

3.RESULT AND DISCUSSION

3.1. Description Data

Below be stated the descriptive statistics for "score keeping" based on uses questionnaire. Based on Table 2, 4, 6, and 8, which be varied of score for each variables from a score of 1 until score 5, showed relatively large scores at 4 and 5 which show the relative effectiveness for role of theory of agency and the role of institutional theory in planning and establishment of direct expenditure. AECnwhile, based on table 3, 5, 7, and 9, shows that the direct expenditure for social welfare efforts to achieve relatively more dominant than focus on meeting the competitiveness of regional competitiveness towards the AEC.

 Table 2

 Number Frequency of responses (Fo): Aspects of the agency theory

Frequency of Scores	1	2	3	4	5	Total
Responses of GWUs	1	1	4	22	53	81

Scores 4 and 5 has achieved with a relatively large up to 92.59 percent. It showing a High effectiveness and a positive response in the ranks GWUs to accept aspects of agency theory.

No	Indicators to be considered	Fulfilled	Not Fulfilled
1	Determination of capital expenditure carried out on the basis of the effectiveness of the performance of public services	77	5
2	Determination of capital expenditure can be realized related to the budget yearly;	58	24
3	Capital expenditures carried out according to the needs of society-private (as principals/stakeholders);	74	8
4	Capital expenditure of GWUs has full information for held accountable meet fairness in the assessment of the auditor;	80	2
5	Capital expenditure of GWUs with need rationality for development	79	3

Table 3.Responses for Role of Theory of Agency

Determination of capital expenditure which can be realized related to the budget yearly is lower than the indicators others of theory of agency. This AECn that in stages after determination of budget work plan be stated many aspects to be considered. Regional government face the contingency aspects with the environment in line with their duty to take policy action. In this policy, management of GWUs in Regional government should take and anticipate regulation "ex ante" or "ex post" for decision in planning and to realize capital expenditure in Budget execution document for regional budget yearly.

Table 4.Number Frequency of responses (Fo): Aspects of the Institutional theory

Frequency of Scores	1	2	3	4	5	Total
Responses of GWUs		1	6	22	52	81

Scores 4 and 5 has achieved with a relatively large up to 91.36 percent. It showing a High effectiveness and a positive response in the ranks GWUs to accept aspects of institutional theory.

Table 5
Responses for Role of Institutional Theory

No	Indicators to be considered	Fulfilled	Not Fulfilled
1	Capital expenditures are set in consideration of the limited funds available	79	3
2	In 3 years final, capital expenditure has increased	56	26
3	Direct Expenditure on Government Work Unit (GWU) considering the aspects of efficiency and economical	80	2
4	Capital expenditure as a budget framework in accordance with the reference regulations	80	2
5	Capital expenditures on Government Work Unit (GWU) to support the economic activities of society – private;	73	79

Based on AECsurement indicator the increasing of capital expenditure in 3 years showed low achievement of positive responses from GWUs in line with institutional theory.

Nominal growth of plan for direct expenditure and regional expenditure of Sampling unit of Regional Government:

Year	Direct Expenditure	Regional Expenditure
2011	397.954.817.291,00	924.607.371.591,00
2012	552.430.995.879,00	1.130.039.190.774,00
2013	769.127.801.254,00	1.444.700.363.596,00
2014	798.087.181.790,00	1.468.054.133.839,00
2015	767.583.763.845,00	1.764.174.168.887,00
2016	774.036.073.572,00	1.800.319.581.272,00

(Source: Financial Affair of Regional Government, 2016)

- The ratio of the growth in planning of "direct spending" (2011-2016): 39.04% (2012); 39.31% (2013); 3.77% (2014); -3.88% (2015); 0.91% (2016)
- The ratio of "capital expenditure" to the amount of direct expenditure (Personnel expenditure, spending on goods and services, and capital expenditure) in the years 2011 to 2015: 48.11% (2011); 55, 98% (2012); 57.09% (2013); 47.99% (2014); 41.59% (2015)

The ratio of capital expenditures to the regional expenditure (consisting of indirect expenditures and direct spending) (2011-2016): 20.67% (2011); 27.34% (2012); 30.40% (2013); 26.09% (2014); 18.08% (2015); 17.38% (2016)

- The ratio of capital expenditures to capital expenditure plan (2011-2014): 79.58% (2011); 75.08% (2012); 68.56% (2013); 86.42% (2014)
- The realization ratio of direct expenditures of the plan (2010-2015): 31.54% (2011); 61.78% (2012); 42.07% (2013); -12.76% (2014); -16.71% (2015).

Growth in direct spending of local government is not always grow up or progressive and even in fact has negative growth due to various conditions. One important thing is the tight expenditure requirements directly related to capital expenditure to meet the suitability for good project and accountable. Because a project is bounded by its results, time, and resources, it is often necessary to make tradeoffs among results, time, and resources, the three elements (or "parameters") by which a project is bound. *Thus, project management is the process of developing substantive, systematic data about each parameter in order to maximize the effectiveness of the tradeoff decision.* The project management process is itself a series of steps typically represented by a "project management process model." (HBS, 2002:4).

As author and Harvard Business School professor Robert Austin has stated: "Conventional project management methodologies work best when the chances are really good that the project will unfold as anticipated during its planning stages, when there is little that can happen during the project that planners can't see coming, when you can formulate responses to contingencies in advance. In other words: when there is not much genuine discovery going on." He points to building construction as an example, where the range of potential problems often can be anticipated and solutions planned in advance. The traditional tools of project management, however, are less useful when uncertainty is high. Something more is required: adaptability. (HBS, 2012:3). Referring to theory of agency, we can refer for the "Note, however, that some companies separate the role of the project "owner" from that of project manager. The owner takes care of meeting the business needs, and the manager is responsible for timely delivery. Yet even in this case, you cannot remove the team and its leader from their responsibility to make sure that their day-to-day work leads to the longterm success of the end result. (*Aaron J. Shenhar, Dov Dvir, 2007:4*).

We can to explain the function and role of an integrative approach in budgeting planning and realization of direct spending referring Project Cycle Managemment (PCM) with The basic format or structure of project and programme documents. "A basic 'format' is applied for all documents to be produced during the project cycle. It follows the core logic of the Logical Framework Approach. This model can be stated consits of: 1. Summary; 2. Background: Overall EC and Government policy objectives, and links with the Commission's country programme or strategy, commitment of Government to over-arching policy objectives of the EC such as respect of human rights; 3. Sectoral and problem analysis, including stakeholder analysis and their potentials; 4. Project / programme description, objectives, and the strategy to attain them Including lessons from past experience, and linkage with other donors' activities Description of the intervention (objectives, and strategy to reach them, including Project Purpose, Results and Activities and main Indicators); 5. Assumptions, Risks; 6. Implementation arrangements: Physical and non-physical AECns, Organisation and implementation procedures, Timetable (work plan), Estimated cost and financing plan, Special conditions and accompanying AECsures by Government / partners, Monitoring and Evaluation;

7. Quality factors: Participation and ownership by beneficiaries, Policy support, Appropriate technology, Socio-cultural aspects, Gender equality, Environmental protection, Institutional and management capacities, Financial and economic viability **Annex**: Logframe (completed or outline, depending on the phase) "(EC,2002:5).

Based on concept, determining a planning and budgeting is as the clarity of the process and the purpose of establishing the programs and activities which described by the stage set financial value on the aspect of "shopping" at every program and activity. A direct expenditure such as capital expenditure considered appropriate to be stated in Budget Work Plan (BWP) and in Budget Execution Document (BED) when can meet the characteristics referring to Accounting for Research and Development Costs, which fulfill cost recognition, namely: *"Three pervasive principles for recognizing costs as expenses are set forth in paragraphs 156-160 of APB Statement No. 4 as follows: Associating Cause and Effect, Systematic and Rational Allocation, Immediate Recognition."*. (FASB, SFAC No. 2, 1974).

 Table 6

 Number Frequency of responses (Fo): Aspects of Social Welfare

Frequency of scorers	1	2	3	4	5	Total
Responses of GWUs	2	10	13	16	39	80

Scores 4 and 5 has achieved with a relatively large up to 68,75 percent. It showing a effectiveness enough and "cukup memenuhi" a positive response in the ranks GWUs to accept aspects of social welfare.

	Responses for Role of Aspects of Social	Welfare	
No	Indicators to be considered	Fulfilled	Not Fulfilled
1	Capital expenditure on GWUs can fulfill the facilitation of sectoral development for basic services	74	8
2	Facilitating the GWU can meet growing business / leading sector in the regions	63	19
3	Facilitate GWU in the development of cross-sector basic services District / City	53	29
4	Capital expenditure on GWU meets the constraints of handling basic services	63	19
5	Capital expenditure on GWU related to the provision of facilities and infrastructure sectors;	67	15

Table 7.Responses for Role of Aspects of Social Welfard

Medium Term Development Plan (MTDP) is a description of the Vision, Mission, Regional Header programme by referring to the region and noticed Long Term Development Plan (LTDP) National. Contents of MTDP consists of : 1. The Regional Development Strategy

- 2. Public Policy
- 3. Direction of Regional Financial Policy

4. Programme of GWUs, Cross- GWUs, territorial, and cross-regional which includes activities in: Regulatory framework and Budget framework

The low achievement of development with the facilitation of cross-regional direct spending, requires the support and strengthening of capital expenditures of GWUs in the Regional Government. This is necessary for the implementation of the budget can be effectively towards social welfare achievement. The relevance of planning decisions and realization of capital expenditure has implications for good governance to achieve the purpose of social welfare by empowering role of the budget towards social welfare. This is spelled out through programs and activities to enhance (i) economic growth, (ii) employment, (iii) reduce poverty, and (iv) environmental protection. Direct spending, both capital expenditures for personnel, goods and services, and for capital goods should be fulfilled government in fulfillment for social welfare. Regional government need to enhance social welfare achievement with planning and realization for capital expenditure. This context in line with (Thomas et al, 2016: 218) in new approach to management theory and social welfare : themes and contributions (Thomas et al, 2016) they stated : " two themes emerge, First, fairness and justice are argued.

Table 8 Number Frequency of responses (Fo): Aspects of AEC

Frequency of Scorers	1	2	3	4	5	Total
Responses of GWUs	3	8	16	12	38	77

Scores 4 and 5 has achieved with a relatively large up to 64.94 percent. It showing a effectiveness enough and "cukup memenuhi" a positive response in the ranks GWUs to accept aspects of ASEAN Economic Community (AEC).

	Responses for Role of Aspects of AEC						
No	Indicators to be considered	Fulfilled	Not Fulfilled				
1	Policy-related capital expenditure budget for the empowerment of human resources quality basic service sector competition.	70	12				
2	Framework for capital expenditure budget to support the empowerment of single market competition	41	41				
3	Framework for capital expenditure budget to support the empowerment of competition production base	57	25				
4	Policies capital expenditure to support the strengthening of physical infrastructure	67	15				
5	Policies capital spending supported the strengthening of the	65	17				

Table 9.Responses for Role of Aspects of AEC

system infrastructure.	
------------------------	--

Strategies for capital expenditure as part of direct expenditure is related to the strengthening of regional competitiveness in AEC. Determination of Budget Work Plan and for Budget Execution Document as budget strategy for :

(i) Strategic Program / Administrative / Socio / Technical to support private sector in region referring to compete in single market and production base that includes five (5) core elements, namely: (i) free flow of goods; (Ii) free flow of services; (Iii) the free flow of investment; (Iv) the free flow of capital; and (v) free flow of skilled labor. The agreement also includes two important components, namely: the priority integration sectors, food, agriculture and forestry,

(ii) for Strategic program / Administration / Socio / Technical for strengthening of regions as Competitive Economic Region of AEC.

(iii) Implementation of Pillar 3 through relevance BWP and BED as Strategic program / Administration / Socio / Technical for strengthening Regions towards Equitable Economic Development, such as to: SME development; Initiative for ASEAN Integration, and

(iv) Implementation of Pillar 4 with BWP and BED asStrategic program / Administration / Socio / Technical for strengthening regions towards Integration into the Global Economy

Related research describes that: "Each countries has different result. Moreover, the situation of foreign direct investment in every contries at the time before AEC starts also shown the difference. The research emphasizes on one of the main objectives of the AEC itself the single market and production base..., it can be seen we predicted FDI towards the implementation of the AEC has increased, despite the fact that before we know the AEC, ASEAN contries themselves have imposed the name Regional Economic Integration (REI). Where AEC is the sustainability of the REI so can we assume the effects before and after the AEC is FDI will continue to increase in the countries that joined in ASEAN" (Darma and Achmad, 2013: 108).

3.2. Hypothesis Test

Frequency AECsurement data with each five (5) indicators on the 4 (four) study variables presented through the following table:

CONTINGENCY & CHI SQUARED TABLE- OBSERVATION							
			Social				
Variables	Agency	Institutional	Welfare	AEC	Total		
Implementation Pillars of							
AEC							
Very Implementable							
Score 5 (Fo)	53	52	39	38	182		
Fe	46.21316614	46.21316614	45.64263323	43.93103448			
Implementable							
Score 4 (Fo)	22	22	16	12	72		

Table 10 CONTINGENCY & CHI SOUARED TABLE- OBSERVATION

Fe	18.28213166	18.28213166	18.05642633	17.37931034	
Sufficient Implementable					
Score 3 (Fo)	4	6	13	16	39
Fe	9.902821317	9.902821317	9.780564263	9.413793103	
Less Implementable					
Score 2 (Fo)	1	1	10	8	20
Fe	5.078369906	5.078369906	5.015673981	4.827586207	
Not Implementable					
Score 1 (Fo)	1	0	2	3	6
Fe	1.523510972	1.523510972	1.504702194	1.448275862	
N (total of Responses)	81	81	80	77	319

Based on data in Chi Squared Table (observation) above will use to determine $Xo^2 = Chi$ squared observations with N as number of responses in observation.

		CIII SQUARI	ED ODSEKVA		
Variables	Agency	Institutional	Social Welfare	AEC	Total
	6.786833856	5.786833856	-6.642633229	-5.931034483	
	46.06111379	33.48744607	44.12457621	35.17717004	
Xo Observation	0.996709761	0.724629989	0.966740372	0.80073621	3.488816331
	3.717868339	3.717868339	-2.056426332	-5.379310345	
	13.82254498	13.82254498	4.22888926	28.93697979	
Xo Observation	0.756068561	0.756068561	0.23420411	1.665024631	3.411365863
	5.902821317	-3.902821317	3.219435737	6.586206897	
	34.8432995	15.23201423	10.36476646	43.37812128	
Xo Observation	3.518522488	1.538148952	1.05973093	4.607932298	10.72433467
	- 4.078369906	-4.078369906	4.984326019	3.172413793	
	16.63310109	16.63310109	24.84350586	10.06420927	
Xo Observation	3.275283486	3.275283486	4.953173981	2.084729064	13.58847002
	0.523510972	-1.523510972	0.495297806	1.551724138	
	0.274063738	2.321085681	0.245319916	2.4078478	
Xo Observasi	0.179889573	1.523510972	0.163035528	1.662561576	3.528997648
Jumlah				X ² Observation	34.74198453

Table 11 CHI SQUARED OBSERVATION

The coefficient of Contingency (Contingency C) obtained by the formula: $C = \sqrt{Xo^2 / N + Xo^2}$ m so that: $C = \sqrt{34.74 / 319 + 34.74} = 0$, 313, where: $Xo^2 =$ Chi squared observations is 34.74 and N = number of responses in observation is 319

Contingency coefficient value is also calculated based on the formula Cramer Coefficient of Association, namely: $C = \sqrt{Xo2 / N (L-1)}$ for L = min (b x k), where:

 $C = \sqrt{34.74} / 319 (4-1) = 0,191$

 X^2 table is determined according to the Chi-Square table, namely the (row - 1) x (column 1) with value 21,026. Referring to the results of study, where X^2 Observation 34,742 is greater than X^2 table, namely 21.026. This is indication and justify the differences in the implementation of capital expenditure to meet AEC pillars and social welfare purposes through the role of the agency theory, and institutional theory. Interpretation of the value of Contingency coefficient referring to Guilford's Empirical Rule, shows that C = coefficient value is limited in associations between 0 < 1, where: 0 = no associations/relationship and 1 = a perfect associations/relationship. Relationship of agency theory and institutional theory with social welfare and AEC Based on the amount of C Contingency coefficient is 0,313, and with Cramer Coefficient of Association is 0.191. This is indication that there is a relationship between the implementation for capital expenditures to meet AEC pillars and social welfare purposes through the role of the agency theory, and institutional theory. Based on the Guilford Empirical Rule indicates the degree of association between variables, which for coefficient C Contingensi is amounted to 0.313 can be stated as "Small correlation; low relationship". While based on the Cramer, showed coefficient 0.191 as "Slight correlation : almost negligible relationship".

4.CONCLUSION

Implementation for planning and realization for capital expenditures as regional investment which has done by regional government for social welfare and support facilitation of regional competitiveness in an era of AEA, reached via the main tasks and functions of each GWU. The function and role in the implementation unit to manage aspects of the development towards social welfare to citizens is appropriate with Development Plan for Long Term / Development Plan for Mid Term, Pillars of AEC, and even with the implications for the MDGs, SDGs as a global issue of development. This includes the implementation of capital expenditure through Principal task and function of GWUs, namely for services or functions: (i) Planning and control of development; (ii) Planning, utilization and control layout; (iii) The conduct of public order and public tranquility; (iv). Provision of facilities and general infrastructure; (v) Handling the field of health; (vi) Implementation of education and allocation of human resources potential; (vii) handling social problems; (viii) Services field of employment; (ix) Facilitate the development of cooperatives and small and medium enterprises; (x) Control of the environment; (xi) Service for land; (xii) Population Services, and civil; (xiii) Administrative services general government; (xiv) investment administration services; (xv) Other basic services.

Capital expenditures as investment needs can be managed in the pattern: (i) the fulfillment of capital expenditure which fulfill return of economic benefits and social benefits of capital goods in the construction (ii) For increasing of development services for the changes and demands of development, such as AEC as part of globalization, the competitiveness of regions other than the basics in social development and economic development (iii) the need of improvement, innovation, invention and breakthrough in enhancing the value of life in development that requires the fulfillment of direct expenditure with capital expenditure. (iv) In control of planning and controlling administrative expenditure management expenditure referring to capital expenditure in compliance with the inventory value of capital expenditure and capacity services for development.

In an global era, the capital expenditure planning and realization is a unity, so that, the relevance of the plan are achieved can asserts that the plan and realization of capital expenditure is not always because of the large numbers in the budget, but because of according to the conditions and the strength of the regional budget. We can refers for relevant situation with policy in planning and realization for Budget Work Plan (BWP) and Budget Execution Document (BED) with the qualitative policy of "Charles Darwin" referring to the Survival of the fittest, the which stated: "" It is not the strongest of the species that survives, nor the most intelligent, but the one most responsive to change ". This idiomatic phrases stressed that theories will give role for regulation functions as "ex ante" to predict for decision which will taken, and as ex post to control for impact of decision.

According to the results of the study, referring to contingency aspect, showed there was the role of agency theory and institutional theory in the implementation of the planning and realization of capital expenditure, but the role that has shown in this relationship was too low related with social welfare goal and for strengthening regional competitiveness in an era of AEC. Low role is indicated by: (i) Determination of capital expenditure can be realized related to the budget yearly (Theory of Agency); (ii) In 3 years final, capital expenditure has increased (Institutional Theory); (iii) Facilitate GWU in the development of cross-sector basic services District / City (Social welfarre aspect), and (iv) Framework for capital expenditure budget to support the empowerment of single market competition (AEC aspect).

Need to strengthen the role of the agency theory and the institutional theory to achieve empowerment for the role of regulation with dimension, namely: (i) goal clarity, (ii) completeness of regulation forms, (iii) acceptance of regulation, and (iv) easiness to apply, which became foundation in the control phase of the establishment of the planning and realization of capital expenditure in regional government in global era.

References

Aaron J. Shenhar, Dov Dvir, HBS, 2007, *What Makes a Project Successful, Excerpted from Reinventing Project Management:* The Diamond Approach to Successful Growth and Innovationwww.HBSPress.org,

Adi, Priyo Hari, 2006, *The Relationship Between Regional Economic Growth, Developmnet Expenditure and Regional Origin Revenue*, National Symposium Accounting 9 Padang, 23 to 26 August 2006

Agung Riyard, Widojono, Muzakir Isa, Agung Riyard, Widojono, Muzakir Isa, 2013, *Analysis of the Sragen Local Governmennt Organizational Capacity*, Proceeding, The 14th MIICEMA Conference, AEC 2015, Issues and Challenges, October 9-10th, 2013, Bogor, Indonesia, p. 74-82

Ali Sulieman Al-Shatti, 2014, *The Impact of Public Expenditures on Economic Growth in Jordan, International Journal of Economic and Finance,* Vol. 6, No 10, 2014, Published by Canadian Center of Science and Education.

Andreas Irmen and Johanna Kuehnel, 2008, *Productive Government Expenditure and Economic Growth*, Discussion Paper Series No. 464, Andreas Irmen ; University of Heidelberg, CEPR, London, and CESifo, Munich; Johanna Kuehnel, University of Heidelberg

BO Rothstein and Ditlind Stolle, 2001, Social Capital and Street –Level Bureaucracy: An Institutional Theory of Generalized Trust, Center for The Study Democratic Politics, Princeton University, UK,

Brownell P, 1982, The Role of Accounting Data in Performance Evaluation, Budgetary Participation and Organizational Effectiveness, *Journal of Accounting Research*, Vol 23, No. 3, pp: 124-153

Carpenter L Vivian & Feroz, H, Ehsan, 2001. Institutional Theory and Accounting Rule Choice: An Analysis of Four US State Governments' Decisions To Adopt Generally Accepted Accounting Principle, *Accounting, Organizations, and Society*, Florida, USA,

Development Center Accounting (PPA) Faculty of Economic and Bussiness ULM, 2016, *Road Map To Competitiveness AEC of Banjar District (2016-2020-2025)*, Board of Planning and Regional Development Banjar district

Dharma Rika Swaramarinda & Achmad fauzi, 2013, *The Impact of ASEAN Economic Community (AEC) on Foreign Direct Investment*, Proceeding, The 14th MIICEMA Conference, AEC 2015, Issues and Challenges, October 9-10th, 2013, Bogor, Indonesia, p. 101-109.

DiMaggio PJ and Powel W W, 1983, The Iron Cage Revisited: Institutional Isomorphism and Collective Rationallity in Organizational Fields, *American Sociological*, No 48. Pp 147-160

Eisenhartd, Kathleen M, 1989, Agency Theory: An Assessmet And Review, Academy of management Review No 14 (1), pp 57-74

EUROPEAN COMMISSION EuropeAid Co-operation Office General Affairs Evaluation, 2002, *Project Cycle Management Handbook*, FTP International Ltd., FIN-00101 Helsinki, Finland Prospect C&S, B-1000 Brussels, Belgium South Research, B-3010 Kessel-Lo, Belgium

FASB, 1974, SFAS No 2, About Accounting for Research and Development Costs, in paragraphs 156-160 of APB Statement No. 4 as follows: Associating Cause and Effect. Systematic and Rational Allocation. Immediate Recognition.

FASB, 1980, Qualitative Characteristic of Accounting Information, *Statement of Financial* Accounting Concept No. 2 Govindarajan, V, 1986, Impact of Participation in The Budgetary Process on Managerial Attitudes and Performance; Universalistic and Contingency Perspective, Decision Sciences; 496-516

Garamfalvi, L. 1997. Corruption in the public expenditures management process. *Paper* presented at 8th International Anti-Corruption Conference, Lima, Peru, 7-11 September. <u>http://www.transparency.org/iacc/8th_iacc/papers/garamfalvi/garamfalvi.html</u>.

Harvard Business Scholl (HBS), 2002, Project Management Manual, Rev. March, 26, 2002, <u>http://www.hbsp.harvard.edu</u>.

Harvard Business School, 2006, Project Adaptation: Dealing With What You Cannot Anticipate, Excerpted from Managing Projects Large and Small: The Fundamental Skills for Delivering on Budget and on Time, Harvard Business School Press, Boston, Massachusetts

Harvard Business Review, Nadim F Matta and Ronald N Ashkenas, 2003, *Why Good Project Fail Anyway*, Best Practice, <u>www.hbr.org</u>.

Handoko, Hadiyanto, 2013, *The Influences of Expenditure Development and Labor Force to The Economic Growth in Bengkulu Province*, Proceeding, The 14th MIICEMA Conference, AEC 2015, Issues and Challenges, October 9-10th, 2013, Bogor, Indonesia, p. 176-180

Horn, John L.; Knapp, John R., *On the subjective character of the empirical base of Guilford's structure-of-intellect model*, Psychological Bulletin, Vol 80(1), Jul 1973, 33-43. http://psycnet.apa.org/index.cfm?fa=buy.optionToBuy&id=1974-01085-001

Institute for Research & PKM UNLAM, 2015, Report: *Road Map To the AEC 2015 For City Government (2016-2020)*, Section Economic Secretariat of the Government of Banjarmasin

Jensen, C, Michael and Meckling, H William, 1976, Theory of The Firm: Managerial Behaviour, Agency Costs and Ownership Structure, *Journal of Financial Economics*, Harvard,

Johan Lundberg Fil lic., 2001, *Local Government Expenditures and Regional Growth in Sweden*, Umeå Economic Studies No. 554,148 pages. (https://www.google.co.id/?gws_rd=cr&ei=BLWWV8TDOoT7vgSOrILgDA#q=direct+expendit ure+in+regional+government)

Jones, Charles O, 1984, An Introduction to The Study of Publik Policy, California Wadsworth Inc.

Kren, Leslie, 1997. The Role of Accounting Information in Organizational Control: The State of The Art, *Behavioral Accounting Research, Foundation and Frontiers, AAA*, Connecticut, USA,

Luc E Leruth and Elisabeth Paul, 2006, *A Principal-Agent Theory Approach to Public Expenditure Management Systems in Developing Countries* (EPub), IMF, https://books.google.co.id/books?hl=id&id=YZb8a5tnLlEC&dq=agency+theory+and+expe nditure+growth&q=

Moh Mahfud. MD, *The Role of Law in escorting Sovereignty and Development In Indonesia Toward AEC 2015*, Prime Lecture Graduate Program UNLAM, Saturday, September 5, 2015

Nworji, Ifeanyi Desmond; Okwu, Andy Titus; Obiwuru Timothy C.; and Nworji, Lucy Odiche, 2012, *Effects of Public Expenditure on Economic Growth in Nigeria: A Disaggregated*

Time Series Analysis, International Journal of Management Sciences and Business Research, 2012, Vol. 1, Issue 7. (ISSN: 2226-8235)

NZIER, New Zealand Institute of Economic Research, Report to MBIE and Treasury, 2013, *Regional Government Expenditure, Estimate of Core Crown Spending by Region*, Grand Thornton House, 251 Lambton Quay, Wellington 6140, econ@nzier.org.nz

Otley, D & Berry A.J, 1980, Control, Organizations and Accounting, Accounting Organization and Society, 231-244

ShantaYana Devarajan; Vinaya Swaroop; Heng- Fu Zou, 1996, *The Composition of Public Expenditure and Economic Growth*, Elsevier, Journal of Monetary Economics 37, p 313-344

Sidik Machfud,, 2007, A New Perspective Of Intergovernmental Fiscal Relations, Lessons From Indonesia's Experience, Edition 1st, PT Insan Muda Gemilang, Jakarta,

Shah, Anwar, 2007, *Public Sector Governance and Accountability Series*; Participatory Budgeting, The World Bank, Washington. DC

Smith, Robert W. & Mark Bertozzi. 1998. Principals and agents: An explanatory model of public budgeting. *Journal of Public Budgeting, Accounting and Financial Management* (Fall): 325-353.

Syaiful Hifni, 2012, Policy Implementation For Regional Revenues Management Toward Regional Budget's Empowerement in South Kalimantan, The 11 th IRSA International Conference, Banjarmasin, 9-11 JULY,

Thomas M Jones, Thomas Donaldson, R. Edward Freeman, Jeffrey S. Harisson, Carrie R. Leana, Joseph T. Mahoney, and Jone L Pearce, 2016, Academy on Management Review, Volume 41, No 2, pp 216-228

Thinking Globally, Prospering Regionally ASEAN Economic Community 2015, General information on ASEAN appears online at the ASEAN Website: www.asean.org

Todaro, P. Michael, 2006, Ilmu Ekonomi Bagi Negara Dunia Ketiga (Economic Science for The Third World Country), VII Edition, Jakarta

Regulations:

UU RI Number 17 Year of 2003 About State Finance

UU RI Number 1 Year of 2004 About State Treasury

UU RI Number 15 Year of 2004 About Auditing Management and State Finance Accountability Government regulation Number 24 Year of 2005 About Governmental Accounting Standard

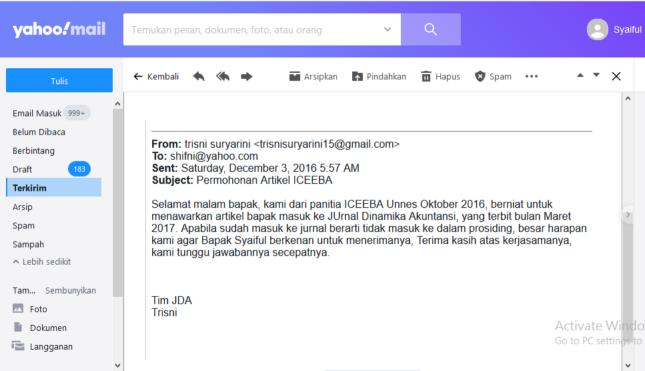
Governmental Regulation Number 58 Year of 2005 About Regional Financial Management

- Governmental Regulation Number 8 Year of 2006 About Financial Reporting and Performance of Governmental Institution
- Governmental regulation Number 56 Year of 2005 About Regional Financial Information System

Governmental Regulation Number 71 Year of 2010, About Governmental Accounting Standard

- Regulation of Ministry of Internal Affair Number 4 Year of 2008 About Guidance for Review of Financial Statement of Regional Government
- Regulation of Ministry of Finance Number 46 Year of 2006 About Communicating of Regional Financial Information

- Regultion of Ministry of Internal Affair Number 13 Year of 2006 About Regional Financial Management Guidance
- Regultion of Ministry of Internal Affair Number 59 Year of 2007 About Regional Financial Management Guidance



A HOME MAIL	NEWS FINANCE SPORTS ENTERTAINMENT LIFE SEARCH SHOPPING YAHOO PLUS MORE	Upgrade Now
yahoo!mail	Find messages, documents, photos or people Advanced V Q	syaiful 🏫 Home
Compose	← Back ♠ ♠ ➡ Archive ➡ Move Delete Spam ••• ▲ ▼ ★	3 10 17 10 🔅
Inbox 4.8K	● Re: Permohonan Artikel ICEEBA Yahoo/Sent ☆	
Unread Starred Drafts 186	Sun, Dec 4, 2016 at 1:44 AM	yahoo/mail ORGANIZED CUSTOMIZED
Sent Archive Spam	Yth. Panitia ICEEBA Unnes 2016 Saya dengan senang hati menerima artikel tersebut untuk dimasukan ke dalam Jurnal Dinamika Akuntansidan tidak untuk prosiding. Terima kasih bu Trisni Suryarini	AWESOMIZED Get the app
Trash ^ Less	Salam hormat Syaiful Hifni	-
Views Hide Photos Documents		
Emails to myself	From: trisni survarini <trisnisurvarini15@amail.com></trisnisurvarini15@amail.com>	-

https://mail.yahoo.com/d/folders/folders=2&sortOrder=date_asc/messages/ACh3w0MADE7LWPRJLwY gINNknQs

Re: Re Confirm artikel untuk Jurnal Yahoo/Sent

Syaiful Hifni <shifni@yahoo.com> To:trisnisuryarini15@gmail.com Mon, Apr 17, 2017 at 12:48 PM

Terima kasih banyak....akan saya akses dan, menunggu saja dukungan bentuk cetaknya. semoga sukses..

salam

Syaiful Hifni ------ Original Message ------From:Syaiful Hifni Sent:Mon, 17 Apr 2017 12:26:49 +0700 To:trisni suryarini Subject:Re Confirm artikel untuk Jurnal

Selamat siang..

Saya ingin menanyakan apakah komunikasi tentang menggunakan artikel untuk jurnal atas nama saya dari ULM Banjarmasin dan tidak digunakan untuk proceding sudah direalisir pada jurnal di maksud? Mohon infonya , Terimakasih

Dikirim dari iPhone saya

From: "trisnisuryarini15@gmail.com" <trisnisuryarini15@gmail.com> To: Syaiful Hifni <shifni@yahoo.com> Sent: Sunday, April 16, 2017 9:44 PM Subject: Re: Re Confirm artikel untuk Jurnal

Selamat siang Bapak, sudah kami terbutkan di bulan september 2016 mohon bisa di vek di e journal unnes, untk cetaknya baru kami kirim menyusul. Terima kasih

Sent from my ASUS

https://mail.yahoo.com/d/folders=3&sortOrder=date_asc/edit/0911681716?.intl=id&.lang=id-ID

Dari: trisni suryarini <trisnisuryarini15@gmail.com> Kepada: Syaiful Hifni <shifni@yahoo.com> Dikirim: Rabu, 28 Juni 2017 17:31 Judul: Re: artikel

Yth Bapak Syaiful Hifni,

Selamat pagi, Selamat Hari Raya Idul Fitri, mohon maaf lahit batin...
Kami mohon maaf atas ketidak nyaman dari artikel yang akan kami muat, karena kami (JDA) juga harus melalui proses yang cukup panjang:
1. Kami harus memasukkan lewat author di JDA (prosedur memasukkan artikel lewat OJS)
2. REview lewat Online maupun manuallewat editor maupun reviewer (prosedur lazimnya artikel yang akan muat)
3. Editing templet dan perbaikan dari revier
4. Trenslet maupun profread
Posisi sekarang di point yang ke4, karena terpotong libur Lebaran sehingga terpending. Demikian yang bisa saya sampaikan, terima kasih atas pemahamannya.

Trisni

2017-06-28 12:46 GMT+07:00 Syaiful Hifni <<u>shifni@yahoo.com</u>>: Yth Bu Trisni Suryarini

Maaf menanyakan kembali apakah artikel saya jadi masuk jurnal UNNES atau tetap saja dalam sajian prosiding..?

minta informasinya ya

Trims Syaiful Hifni ULM Banjarmasin

Jurnal Dinamika Akuntansi Department of Accounting, Faculty of Economics, Universitas Negeri Semarang,

https://journal.unnes.ac.id/nju/index.php/jda

Focus and Scope

Ethics Statement

Abstracting/Indexing

Editorial Board

Peer Reviewer

Author Guidelines

Manuscript Template

Online Submissions

Google Citation

Author Index

Title Index

Profile in DOAJ

Citedness in Scopus

Contact Us

0556281 Statistik Pengunjung

USER

Username

Password

Search

Search Scope

Remember me

JOURNAL CONTENT

\$

p-ISSN 2085-4277 | e-ISSN 2502-6224

HOME ABOUT ARCHIVES	LOGIN	REGISTER	SEARCH	CURRENT					
Home > Archives > Vol 9, No 1 (2017)									
Vol 9, No 1 (2017)									
March 2017	March 2017								
DOI: <u>https://doi</u>	.org/10.1	<u>5294/jda.v9i</u>	<u>1</u>						
Table of Contents Articles									
Testing of Technology Acceptance Model on CorePDF 11-22Banking System: A Perspective on Mandatory UseBurhan Suryo Ambodo, Rudy Suryanto, HafiezSofyani									
<u>Public Accountin</u> <u>Companies Liste</u> Nurul Dwi Setia	PDF 23-32								
The Role of Agency and Institutional Theory in the Planning and Realization for Capital Expenditures Syaiful Hifni									
Segregation of Job Duties and Types of Personalityin Responding the RisksPDF 49-62Antonius Bimo Rentor, Amelia Setiawan, Gery LusanjayaPDF 49-62									
<u>The Managemen</u> Inten Meutia, L	-		ICES	<u>PDF</u> 63-81					
				DDE					

Analysis of Factors Affecting Manufacturing Companies in Indonesia Performing a Switching Auditor

Atika Sukma Winata, Indah Anisykurlillah

Development Model of E-Budgeting and E-

Reporting System on the Management of Village Fund Finance

Supanji Setyawan, Nuwun Priyono, Chaidir Iswanaji



Jurnal Dinamika Akuntansi is licensed under a Creative **Commons Attribution 4.0 International License**



PDF 92-99

p-ISSN 2085-4277 | e-ISSN 2502-6224 http://journal.unnes.ac.id/nju/index.php/jda

The Role of Agency and Institutional Theory in the Planning and Realization for Capital Expenditures

Syaiful Hifni[⊠]

Faculty of Economics, Universitas Lambung Mangkurat, Indonesia Jl. Brigjen Haji Hasan Basri No.29 Banjarmasin, Kalimantan Selatan, Indonesia

DOI: http://dx.doi.org/10.15294/jda.v9i1.12001

Received: 12 October 2016. Revised: 22 December 2016. Accepted: 2 February 2017. Published: 31 March 2017

Abstract

The capital expenditures are part of direct expenditure in the regional budget. The other elements of capital expenditures are: personnel expenditure, and spending on goods and services. Planning and realization for capital expenditure in the regional budget for each Government Regional Work Units is a part of policy regional financial management in fiscal decentralization policy which need be increased to achieve value significantly over time. Increasing in planning and realization of capital expenditures is directly related to the amount of capital expenditure element that strengthens physical infrastructure which would strengthen economic growth for social welfare, regional competitiveness for facilitation and liberalization a single market and production base in AEC era. This study examines the role of agency theory and institutional theory in relation with planning and realization of capital expenditures of 82 (Eighty Two) Government Work Units of 3 (Three) regional government, namely Banjarmasin City, Banjar District, and Tanah Laut District in South Kalimantan Province. This study contributes to the accounting literature to assess role of conceptual framework with agency theory and institutional theory. The result of study showed: there are differences in the implementation of capital expenditure to meet AEC pillars and social welfare purposes by increasing capital expenditure through the role of the agency theory, and institutional theory. Relationship of agency theory and institutional theory with social welfare and AEC with the amount of C Contingency coefficient 0,313 and Cramer Coefficient of Association 0.191 indicates there are "Moderate correlation: substantial relationship" and "Small correlation; Lower relationship association.

Keywords: Capital Expenditure; Theory of Agency; Institutional Theory; Social Welfare; ASEAN Economi Community (AEC)

How to cite (APA 6th Style)

Hifni, S. (2017). The Role of Agency and Institutional Theory in the Planning and Realization for Capital Expenditures. *Jurnal Dinamika Akuntansi*, 9(1), 33-48.

INTRODUCTION

The decision making process of planning and realization of direct expenditure carried out referring to regulation in the financial management of the State / Region. To fulfill the duty in development, every regional government should prepare and create the budget framework and the regulatory framework of capital expenditure, as part of direct expenditures and as part regional expenditures which has the goal to achieve social welfare in realtion with the regional autonomous

in Indonesia. In Article 2 of Law No. 17 of 2003 on State Finance, stated one of the country's financial scope is regional expenditure/regional spending. In this Act states, that government expenditure and regional expenditure was detailed down to organizational units, functions, programs, activities and types of expenditure. Spending classified into 2 (two) categories, namely: direct expenditure, and indirect expenditure. Sidik (2007) argue that financial responsibility is a core component of decentralization. Fiscal decentralization AECns setting limits for decision making at the sub-national level by strengthening the power and responsibilities of lower tiers of public administration in providing and financing public goods and services. Government expenditure comprises three broad kinds of expenditure: (i) Transfer or benefiit, (ii) provisison of publicservices, and (iii) administration. The first category consists mainly of welfare and super payments, where the crown distributes money to people without expectation of a service of any kind tobe provided. Public services include both direct government provision of services such as health and education as well as funding others to provide these services. Public administration which includes spending to provide policy advice, construct and enforce regulation, standard setting, and other administration related to the core functions of government (NZIER, 2013).

According to Law on State Finance, decision plans and budgeting as well as decision of capital expenditures realization are part of a system of financial management referring to local budgets instrument. This process includes a number of phases, where each phase requires the activity of decision-making in meeting planning management output namely Budget Work Plan (BWP) and Document of realization of direct expenditure in the Budget Execution Document (BED). Planning and realization of capital expenditure which referring to program/activities in local government is part of the participation process of budgeting, the establishment of the project or activity as an activity that involves many aspects through the attitude of managerial Budget Team for the performance of decision, as the way in which projects are planned and carried out follows a sequence beginning with an agreed strategy. Project management is the process of the decision. (Govindarajan, 1986, EC, 2002; HBS, 2002). Starting from the aspect of regulation as the primary basis for the policy to determine Budget Work Plan of GWUs and Budget Execution List of GWUs for capital expenditure/spending activity in the regional budget instrument.

Perspective of planning decisions and realization of capital expenditures is as contingency (Otley, 1980), because the result of this process be determined with many different aspects in every decision-making environment. This perspective describing that no information system that is universally applicable to all circumstances and at all locations of its application. This theory explains there are other situational factors that interact in influencing certain situations. Brownell (1982), and Govindarajan (1986), describes classification aspects of contingency and individual and organizational attributes as a variable that is contingency. The variables are expressed as contingency factors that influence the planning and control systems within the organization.

In policy making was needed the conceptual framework approach for relevant strengthening of regulatory formal as reference in the decision of the planning and realization of capital expenditure. As the implementation of the decisions related to public policy, the explanations can be taken through the agency theory (Jensen & Meckling, 1976), and as well as institutional theory (DiMaggio and Powell, 1983). Perspective of agency theory put forward in accordance with the description that: "...conclusion drawn from formal economic models (i.e. agency theory) that ignored the behavioral factor should be interpreted cautiously" (Kren, 1997). AEC's while, DiMaggio and Powell (1983), put forward the concept of isomorphic mechanisme which described as competitive isomorphism and institutional isomorphism. The concept of competitive isomorphism with regard to the description of the organization's efficiency and economic survival of the organization, while the institutional isomorphism with regard to the description pressure for organizations to be able to develop certain practices that can be accepted in the organizational environment.

The combination of the regulation framework and theoretical framework is required for fulfill planning and realization of capital expenditures. This process will involves many parties in planning and determining of capital expenditure, so that will cause conflicts of interest. Appropriate Agency Theory (Jensen & Meckling, 1976), explains the key points related to "agency relationship" which describes the contractual relationship between the agent and the principal or the stakeholders, the "divergent interests" and goals. In balancing the relationship with the "principal", whether the agent has acted appropriate and in-appropriate, because the agent has managerial opportunism. This concept describes the tendency of the attitude of behavior in specific actions to meet their own interests. Managerial opportunism inhibit prosperity principal on the main objective to be achieved organization. To explain the phenomenon of self-interest in the public budgeting, agency theory can be used as a theoretical basis (Smith & Bertozzi, 1998).

Based on relation in "A Principal-Agent Theory Approach" to Public Expenditure Management in Developing Countries, be stated a well-functioning public expenditure management (PEM) system is considered a critical pillar of government efficiency (Luc and Elisabeth, 2006). Meanwhile, Shantayana *et al.*, (1996), has showed: "Using data from 43 developing contries over 20 years we show that an increase in the share of current expenditure has positive and statistically significant growth effects. By contrast, the relationship between the capital component of public expenditure and per capita growth is negative. Thus, seemingly productive expenditure when used in excess could become unpredictive. These results imply that developing contry government have been misallocating public expenditures in favor of capital expenditures at the expense of current expenditures (Shantayana *et al.*, 1996).

Institutional theory has explanation tool in the form of the concept of isomorphism. This concept is a tool or a trigger that explains how and why the organization will ultimately have a tendency to move from diversity (diversity) to the level of equalization or similarity (similarity). Di Maggio and Powell (1983) suggested a mechanism isomorpik among others in the form of Competitive isomorphism, as a reference for the practice of the organization's efficiency and survival of economically from the organization, and Institutional isomorphism as the strength of the social environment which gave specific pressure for institutions / organizations to be able to develop organizational practice which accepted by the organization (DiMaggio & W.Powell, 1983). This theory as a complement of the economic theory that has the common AECning (in general), and the special significance (particular) is Expressed as a resource dependency theory (Carpenter & Feroz, 2001). Appropriate description of this theory, the integration of institutional theory and the theory of resources dependency is to develop a theoretical framework that helps explain an election processin planning decisions and decision taking in realization. This referring to the accountability of economic resource allocation for organization.

Appropriate mechanism refers to the regulation (Government Regulation No. 25 of 2004) describes the stages in the planning and realization of capital expenditure as part of the forming projected value of direct expenditure in Budget Work Plan of Governmental Work Units (GWUs) and determination of its realization in Budget Execution Document (BED) of GWUs. This stage shall refer to the stages of the activity: (i) the stage of determination Budget General Policy (BGP), which based on (Regional development plan in medium term / Government Work plan, aspirations of stakeholders, the performance of the previous period, the basic assumptions in economic, and policy development related to the development priorities). BGP containing program / activities with indicative ceiling value. (ii) the determination "Priorities and Ceiling Budget While" which was discussed between the executive and parliament. This stage as fulfilment a planning process which produces documents Work Plan Budget of GWUs. (iii) determination of the realization budget as evaluation process stage to determine the Budget Execution/Realization Document of GWUs. Fulfillment for the stages above involve various aspects which into consideration for decision-making based on compliance with regulatory aspects.

Relevance of capital expenditure planning and its realization has implications for the achievement of good governance for local governments. This thing related with regard to efforts

to suppress errors in the implementation of financial management procedures. This is related to the phenomenon (Garamfalvi (1997), which states that corruption can occur at all levels of budgeting, from planning to the payment of public funds. The phenomenon of corruption is politically (political corruption) can occur in the phase of planning and budgeting, as at this stage a political decision is dominant, there is a way to redirect the allocation of public resources. Then, the context of corruption occurring in the implementation of the budget is administrative corruption (administrative corruption), in this case due to the administrative decisions which are predominant. the phenomenon develops where there is a potential political corruption will lead to administrative corruption. Because of regulatory compliance (ex ante, ex post) for financial management, adherence to internal controls, compliance with accounting standards, and transparency in the management of government as the condition for the fulfillment of good governance.

Therefore, future research ought to focus more on the idea-based endogenous growth models to check the robustness of Policy Recommendations. Moreover, the inclusion of hitherto unexplored types of government expenditure, e.g., on the rule of law", would be desirable (Andreas & Johanna, 2008). Various studies related to the planning and realization of capital expenditure on the organization has been done. Rating in percentage of the existing of spending on investment to serve the public to the expected of spending on investment to serve the public as a public service quality level of macro-level (Widojono, & Muzakar, 2013). Planning and realization of capital expenditure in terms of physical infrastructure spending which effectively became the basis for the development goals of social welfare and regional competitiveness in an era of AEC. It is as one component in economic growth in the global environment, namely the accumulation of capital which includes capital expenditure and investment in physical (Todaro, 2006). Econometric analysis of the results of research showed that in the short term, construction spending and employee spending are not significantly influence economic growth, but in the long term development spending significant effect on economic growth statistics, while the labor force has no effect on economic growth (Handoko, 2013). Other studies previously, showed significantly, that there was a relationship between regional economic growth, spending and development expenditure (Adi, 2006, Nworji, 2012). Capital expenditure perspective gives a role to the achievement of development objectives for social welfare and even meet the requirements related to competitiveness in the era of the AEC. In accordance Adi Hari (2006) showed a CR value to the relationship between Spending for Development and Economic Growth amounted to 8.417. It can be concluded that the regional development spending has a positive and significant impact on economic growth.

In this case the role of regulation would guide for decision of plans and realization program/activity referring to capital expenditure projection. Capital expenditures be determined inplanning and realization referring to Budget General Policy and "Priorities and Ceiling Budget While " which needs to strengthened with the perspective of agency theory and institutional theory. It will bring and enhance management to achieve relevan decision in order to meet social welfare and also to achieve regional competitiveness in the ASEAN region. the perspective of management in the planning and realization of capital expenditures was needed to achieve objectives the social welfare and in relation to the challenges and implementation of ASEAN Economic Community (AEC) 2015. Indeed, the whole point of a universal welfare policy is not to discriminate between citizens, not to separate "the needy" and "the poor" from other citizens and to treat them differently. Social policy should seek instead a moral obligation to furnish all citizens with, in Amarty Sen's words, basic capabilities (Sen 1982). This stands in contrast to the situation under a selective and a conservative (mixed) system, as the public discourse about social policy in a universal system cannot be conducted in the terms indicated by the question: "what shall we do about these deviant groups/individuals?" (Bo & Dietlind, 2001).

Other Research result showed that: "The researcher found that there is a statistically significant impact of the current expenses paid on health, economic affairs, and housing and

community facilities and of the capital expenditures on health and economic affairs on economic growth in Jordan, and there is no statistically significant impact of the current expenses on education and of the capital expenditures on education, housing and community facilities on economic growth in Jordan." (Ali, 2014). "In Paper, be stated the hypothesis that local (municipal) expenditures, in part, can be explained by regional (county) expenditures, with formulate and estimate a demand model for municipal services that is defined conditional on the county expenditures. The results imply a positive dependency between the provision of county and municipal services. Moreover, the results suggest that the hypothesis of weak separability between the provision of county and municipal services can be rejected. In addition, we cannot reject the hypothesis that the regional expenditures are weakly exogenous in the local expenditure equation" (Johan, 2001).

To fulfill duty in development, regional government takes reference namely regulation framework to establish budget framework. Determination for planning and realization of capital expenditure need as decision making process will related to content of decision and environment where decision will taken. This policy referring to decisions which will involves many parties. Jones stated policy definition (1984): "as a standing decision characterized by behavioral consistency on the part of both Reviews those who make it and Reviews those who abide by it". Every establishment of policies will be related to the context of the "who" earned "what" and "how" to get it. There are various aspects determines for the policy implementation.

For global issue, perspective aspect in line with policy implementation has been investigated as antecedent variables that influences performance for implementation. One of this variable is the role of regulation with dimension, namely: (i) goal clarity, (ii) completeness of regulation forms, (iii) acceptance of regulation, and (iv) easiness to apply. (Syaiful, 2013; Mahfud, 2015). The result showed the fact for the weakest of the role of regulation toward the implementation. The weakness associated with the role of regulation which consists of: goal clarity, completeness of regulation forms, acceptance of regulation, and easiness to apply of regulation to support the implementation of the accounting system and performance of information system. This weakness can be appeared as failure to follow form and content of regulation in meet the preventive method (ex ante) from ineffectiveness of accounting system and performance of information system, and failure to avoid punitive (ex post) in administrative punishment form from supervision externally. This empirical facts show the existence of barriers to the effectiveness of acciult base financial reporting in local government.

Based on the description in background, Penelitian ini mencoba untuk memahami secara komprehensif bagaimana perencanaan dan realisasi dari belanja modal pada instansi pemerintahan di Indonesia karena penelitian yang ada sebelumnya tentang Indonesia menurut peneliti baru dipandang secara parsial. This research tries to comprehend comprehensively how the planning and realization of capital expenditure in government institutions in Indonesia because of previous research according to new researchers viewed partially. The research problem was, how do difference and relationship of planning and realization of capital expenditure with the role of the agency theory aspect, the institutional theory aspects and objectives of social welfare for Regional Competitiveness in AEC. Hipothesis test be acted to explain and to predict the phenomenon in decision making process for planning and realization capital expenditure regional governments. Research purposes based on the background and the formulation of the issues raised, is to know how differences and relationship of planning and realization and the formulation of capital expenditure with the role of the agency theory aspect, the institutional theory aspects and objectives and objectives of capital expenditure regional governments. Research purposes based on the background and the formulation of the issues raised, is to know how differences and relationship of planning and realization capital expenditure with the role of the agency theory aspect, the institutional theory aspects and objectives of social welfare for Regional Competitiveness in AEC.

METHODS

This research is a quantitative research with non-parametric statistical tests. Subjects of research are Government Work units (GWUs) in Banjarmasin City, Banjar District, and Tanah

Laut District Government. Characteristics of the subjects be selected for each GWU which have Budget Work Plan and Budget execution Document for regional budget yearly. The object of study is the agency theory, and institutional theory, aspects of Social Welfare, and the implementation of AEC. Data were analyzed by analysis of informational and statitistik analysis using nonparametric Chi-square and C Contingency. Phase of data analysis is done by collecting a score for each variable with each indicator. Indicators that fulfilled rated 1 and for indicators that are not metbe valued 0. The maximum number of each indicator of each variable is 5 and the lowest value is 0. Use of Contingency table, where this table contains the distribution of observed frequencies (Fo) generated from tabulation of scores from each indicator of one variable. Based on data from Fo can be calculated distribution that expected as frequency (Fe)generated by using the formula: Σ ij = ni x nj / N, where:

 $\Sigma ij = frequency\,distribution of\,expected\,in\,the\,row\,and\,columni\,toj$

ni = number of frequencies on the line to i

 $nj = number {\it of frequencies} in the column to j$

N = the total number of frequencies

i = 1, 2, 3, ...

j - 1, 2, 3, ...

Xo2 calculations generated from the data with the formula :

r k Xo2 = $\sum \sum (\text{Oij} - \sum ij)2 / \sum ij$, where: I=1 j=1 r=Coulumn k = row Oij = observed frequency distribution row i and column j $\sum ij$ = expected frequency distribution row i and column j

Xo2 value compared to the value X2 table, namely to test Ho1 on different test, where if Xo2>X2 table then H01 can be rejected, and, if Xo2<X2 table then H01 can not be rejected. X2 table is determined according to the table Chi-Square, namely the (row - 1)x (column 1). The coefficient of Contingency (Contingency C) obtained by the formula: $C = \sqrt{Xo2/N + Xo2}$ where: C = coefficient value is limited ie associations between 0 < 1, where: 0 = no correlation and 1 = a perfect relationship

Xo2 = Chi squared observations

N = number of responses in observation

Contingency coefficient value is also calculated based on the formula Cramer Coeefficient of Association by the formula: $C = \sqrt{Xo2/N(L-1)}$ for $L = \min(r \times c)$. Interpretation of the value of C based Guilford's Empirical Rule.

Table 1.	Guilford'	s Emj	pirical	Rule

-		
	Nilai	Interpretasi
	0,0 - < 0,2	Slightcorrelation:almostnegligiblerelationship
	>0,2-<0,4	Small correlation ; low relationship
	>0,4 - < 0,7	Moderate correlation : substantial relationship
	>0,7 - < 0,9	High correlation: dependable relationship
	>0,9-1	Very high correlation: very dependable relationship

Source: psycnet.apa.org/index.cfm?fa=buy.optionToBuy&id=1974-01085-001

RESULT AND DISCUSSION

Below be stated the descriptive statistics for "score keeping" based on uses questionnaire. Based on Table 2, 4, 6, and 8, which be varied of score for each variables from a score of 1 until score 5, showed relatively large scores at 4 and 5 which show the relative effectiveness for role of theory of agency and the role of institutional theory in planning and establishment of direct expenditure. AECnwhile, based on table 3, 5, 7, and 9, shows that the direct expenditure for social welfare efforts to achieve relatively more dominant than focus on meeting the competitiveness of regional competitiveness towards the AEC.

Table 2. Number Free	uency	of resp	oonses ((Fo)	: Ast	pects of	the ag	gency	theory
	L			· · · ·	-		· · · · · ·	<u> </u>	

Frequency of Scores	1	2	3	4	5	Total
Responses of GWUs	1	1	4	<u>22</u>	53	81

Scores 4 and 5 has achieved with a relatively large up to 92.59 percent. It showing a High effectiveness and a positive response in the ranks GWUs to accept aspects of agency theory.

Table 3	. Responses	for Role of	Theory of Agency
---------	-------------	-------------	------------------

Indicators to be considered	Ful- filled	Not Ful- filled
Determination of capital expenditure carried out on the basis of the effec- tiveness of the performance of public services	77	5
Determination of capital expenditure can be realized related to the budget yearly;	58	24
Capital expenditures carried out according to the needs of society-private (as principals/stakeholders);	74	8
Capital expenditure of GWUs has full information for held accountable meet fairness in the assessment of the auditor;	80	2
Capital expenditure of GWUs with need rationality for development	79	3

Determination of capital expenditure which can be realized related to the budget yearly is lower than the indicators others of theory of agency. This AECn that in stages after determination of budget work plan be stated many aspects to be considered. Regional government face the contingency aspects with the environment in line with their duty to take policy action. In this policy, management of GWUs in Regional government should take and anticipate regulation "ex ante" or "ex post" for decision in planning and to realize capital expenditure in Budget execution document for regional budget yearly.

Table 4. Number Frequency of responses (Fo): Aspects of the Institutional theory

Frequency of Scores	1	2	3	4	5	Total
Responses of GWUs		1	6	22	52	81

Scores 4 and 5 has achieved with a relatively large up to 91.36 percent. It showing a High effectiveness and a positive response in the ranks GWUs to accept aspects of institutional theory.

Table 5. Responses for Role of Institutional Theory	

Indicators to be considered	Ful- filled	Not Ful- filled
Capital expenditures are set in consideration of the limited funds available	79	3
In 3 years final, capital expenditure has increased	56	26
Direct Expenditure on Government Work Unit (GWU) considering the aspects of efficiency and economical	80	2
Capital expenditure as a budget framework in accordance with the reference regulations	80	2
Capital expenditures on Government Work Unit (GWU) to support the economic activities of society – private;	73	79

Based on AECsurement indicator the increasing of capital expenditure in 3 years showed low achievement of positive responses from GWUs in line with institutional theory. Nominal growth of plan for direct expenditure and regional expenditure of Sampling unit of Regional Government:

Table 6. Nominal growth of plan for direct expenditure and regional

Year	Direct Expenditure	Regional Expenditure
2011	397.954.817.291,00	924.607.371.591,00
2012	552.430.995.879,00	1.130.039.190.774,00
2013	769.127.801.254,00	1.444.700.363.596,00
2014	798.087.181.790,00	1.468.054.133.839,00
2015	767.583.763.845,00	1.764.174.168.887,00
2016	774.036.073.572,00	1.800.319.581.272,00

Source: Financial Affair of Regional Government, 2016

The ratio of the growth in planning of "direct spending" (2011-2016): 39.04% (2012); 39.31% (2013); 3.77% (2014); -3.88% (2015); 0.91% (2016). The ratio of "capital expenditure" to the amount of direct expenditure (Personnel expenditure, spending on goods and services, and capital expenditure) in the years 2011 to 2015: 48.11% (2011); 55, 98% (2012); 57.09% (2013); 47.99% (2014); 41.59% (2015). The ratio of capital expenditures to the regional expenditure (consisting of indirect expenditures and direct spending) (2011-2016): 20.67% (2011); 27.34% (2012); 30.40% (2013); 26.09% (2014); 18.08% (2015); 17.38% (2016). The ratio of capital expenditures to capital expenditure plan (2011-2014): 79.58% (2011); 75.08% (2012); 68.56% (2013); 86.42% (2014). The realization ratio of direct expenditures of the plan (2010-2015): 31.54% (2011); 61.78% (2012); 42.07% (2013); -12.76% (2014); -16.71% (2015).

Growth in direct spending of local government is not always grow up or progressive and even in fact has negative growth due to various conditions. One important thing is the tight expenditure requirements directly related to capital expenditure to meet the suitability for good project and accountable. Because a project is bounded by its results, time, and resources, it is often necessary to make tradeoffs among results, time, and resources, the three elements (or "parameters") by which a project is bound. *Thus, project management is the process of developing substantive, systematic data about each parameter in order to maximize the effectiveness of the tradeoff decision.* The project management process is itself a series of steps typically represented by a "project management process model." (HBS, 2002).

As author and Harvard Business School professor Robert Austin has stated: "Conventional project management methodologies work best when the chances are really good that the project will unfold as anticipated during its planning stages, when there is little that can happen during the project that planners can't see coming, when you can formulate responses to contingencies in advance. In other words: when there is not much genuine discovery going on." He points to building construction as an example, where the range of potential problems often can be anticipated and solutions planned in advance. The traditional tools of project management, however, are less useful when uncertainty is high. Something more is required: adaptability. (HBS, 2012). Referring to theory of agency, we can refer for the "Note, however, that some companies separate the role of the project "owner" from that of project manager. The owner takes care of meeting the business needs, and the manager is responsible for timely delivery. Yeteven in this case, you cannot remove the team and its leader from their responsibility to make sure that their day-to-day work leads to the long term success of the end result. (Shenhar & Dvir, 2007).

We can to explain the function and role of an integrative approach in budgeting planning and realization of direct spending referring Project Cycle Managemment (PCM) with The basic format or structure of project and programme documents. "Abasic 'format' is applied for all documents to be produced during the project cycle. It follows the core logic of the Logical Framework Approach. This model can be stated consits of: 1. Summary; 2. Background: Overall EC and Government policy objectives, and links with the Commission's country programme or strategy, commitment of Government to over-arching policy objectives of the EC such as respect of human rights; 3. Sectoral and problem analysis, including stakeholder analysis and their potentials; 4. Project / programme description, objectives, and the strategy to attain them Including lessons from past experience, and linkage with other donors' activities Description of the intervention (objectives, and strategy to reach them, including Project Purpose, Results and Activities and main Indicators); 5. Assumptions, Risks; 6. Implementation arrangements: Physical and non-physical AECns, Organisation and implementation procedures, Timetable (work plan), Estimated cost and financing plan, Special conditions and accompanying AECsures by Government / partners, Monitoring and Evaluation; 7. Quality factors: Participation and ownership by beneficiaries, Policy support, Appropriate technology, Socio-cultural aspects, Gender equality, Environmental protection, Institutional and management capacities, Financial and economic viability Annex: Logframe (completed or outline, depending on the phase) "(EC, 2002).

Based on concept, determining a planning and budgeting is as the clarity of the process and the purpose of establishing the programs and activities which described by the stage set financial value on the aspect of "shopping" at every program and activity. A direct expenditure such as capital expenditure considered appropriate to be stated in Budget Work Plan (BWP) and in Budget Execution Document (BED) when can meet the characteristics referring to Accounting for Research and Development Costs, which fulfill cost recognition, namely: "Three pervasive principles for recognizing costs as expenses are set forth in paragraphs 156-160 of APB Statement No. 4 as follows: Associating Cause and Effect, Systematic and Rational Allocation, Immediate Recognition.". (FASB, SFAC No. 2, 1974).

Table 7. Number Frequency of responses (Fo): Aspects of Social Welfare

Frequency of scorers	1	2	3	4	5	Total
Responses of GWUs	2	10	13	16	39	80

Scores 4 and 5 has achieved with a relatively large up to 68,75 percent. It showing a effectiveness enough and "cukup memenuhi" a positive response in the ranks GWUs to accept aspects of social welfare.

II			
Indicators to be considered		Ful- filled	Not Ful- filled
Capital expenditure on GWUs can ful ment for basic services	fill the facilitation of sectoral develop-	74	8
Facilitating the GWU can meet growi gions	ing business / leading sector in the re-	63	19
Facilitate GWU in the development of City	of cross-sector basic services District /	53	29
Capital expenditure on GWU meets th	e constraints of handling basic services	63	19
Capital expenditure on GWU related	to the provision of facilities and infra-	67	15
structure sectors;			

Table 8. Responses for Role of Aspects of Social Welfare

Medium Term Development Plan (MTDP) is a description of the Vision, Mission, Regional Header programme by referring to the region and noticed Long Term Development Plan (LTDP) National. Contents of MTDP consists of :

1. The Regional Development Strategy

2. Public Policy

3. Direction of Regional Financial Policy

4. Programme of GWUs, Cross- GWUs, territorial, and cross-regional which includes activities in: Regulatory framework and Budget framework.

The low achievement of development with the facilitation of cross-regional direct spending, requires the support and strengthening of capital expenditures of GWUs in the Regional Government. This is necessary for the implementation of the budget can be effectively towards social welfare achievement. The relevance of planning decisions and realization of capital expenditure has implications for good governance to achieve the purpose of social welfare by empowering role of the budget towards social welfare. This is spelled out through programs and activities to enhance (i) economic growth, (ii) employment, (iii) reduce poverty, and (iv) environmental protection. Direct spending, both capital expenditures for personnel, goods and services, and for capital goods should be fulfilled government in fulfillment for social welfare. Regional government need to enhance social welfare achievement with planning and realization for capital expenditure. This context in line with (Thomas *et al.*, 2016: 218) in new approach to management theory and social welfare : themes and contributions (Thomas *et al.*, 2016) they stated : " two themes emerge, First, fairness and justice are argued.

Table 9. Number Frequency of responses (Fo): Aspects of AEC							
Frequency of Scorers	1	2	3	4	5	Total	
Responses of GWUs	3	8	<u>16</u>	<u>12</u>	38	77	

Scores 4 and 5 has achieved with a relatively large up to 64.94 percent. It showing a effectiveness enough and "cukup memenuhi" a positive response in the ranks GWUs to accept aspects of ASEAN Economic Community (AEC).

Table 10.	Responses	for Role of	Aspects of AEC
-----------	-----------	-------------	----------------

Indicators to be considered	Ful- filled	Not Ful- filled
Policy-related capital expenditure budget for the empowerment of human resources quality basic service sector competition.	70	12
Framework for capital expenditure budget to support the empowerment of single market competition	41	41
Framework for capital expenditure budget to support the empowerment of competition production base	57	25
Policies capital expenditure to support the strengthening of physical infrastructure	67	15
Policies capital spending supported the strengthening of the system infrastructure.	65	17

Strategies for capital expenditure as part of direct expenditure is related to the strengthening of regional competitiveness in AEC. Determination of Budget Work Plan and for Budget Execution Document as budget strategy for: (i) Strategic Program / Administrative / Socio / Technical to support private sector in region referring to compete in single market and production base that includes five (5) core elements, namely: (i) free flow of goods; (Ii) free flow of services; (Iii) the free flow of investment; (Iv) the free flow of capital; and (v) free flow of skilled labor. The agreement also includes two important components, namely: the priority integration sectors, food, agriculture and forestry, (ii) for Strategic program / Administration / Socio / Technical for strengthening of regions as Competitive Economic Region of AEC. (iii) Implementation of Pillar 3 through relevance BWP and BED as Strategic program / Administration / Socio / Technical for strengthening Regions towards Equitable Economic Development, such as to: SME development; Initiative for ASEAN Integration, and (iv) Implementation of Pillar 4 with BWP and BED asStrategic program / Administration / Socio / Technical for strengthening regions towards Integration into the Global Economy

Related research describes that: "Each countries has different result. Moreover, the situation of foreign direct investment in every contries at the time before AEC starts also shown the difference. The research emphasizes on one of the main objectives of the AEC itself the single market and production base..., it can be seen we predicted FDI towards the implementation of the AEC has increased, despite the fact that before we know the AEC, ASEAN contries themselves have imposed the name Regional Economic Integration (REI). Where AEC is the sustainability of the REI so can we assume the effects before and after the AEC is FDI will continue to increase in the countries that joined in ASEAN" (Darma & Achmad, 2013).

Hypothesis Test

Frequency AECsurement data with each five (5) indicators on the 4 (four) study variables presented through the following table:

Table 11. Contingency & Chi Squared Table- Observation							
Variables	Agency	Institutional	Social Welfare	AEC	Total		
Implementation Pillars of AEC							
Very Implementable							

Table 11. (Contingency	& Chi	Squared	Table-	Observation
-------------	-------------	-------	---------	--------	-------------

Score 5 (Fo)	53	52	39	38	182
Fe	46.21316614	46.21316614	45.64263323	43.93103448	
Implementable					
Score 4 (Fo)	22	22	16	12	72
Fe	18.28213166	18.28213166	18.05642633	17.37931034	
Sufficient Implementable					
Score 3 (Fo)	4	6	13	16	39
Fe	9.902821317	9.902821317	9.780564263	9.413793103	
Less Implementable					
Score 2 (Fo)	1	1	10	8	20
Fe	5.078369906	5.078369906	5.015673981	4.827586207	
Not Implementable					
Score 1 (Fo)	1	0	2	3	6
Fe	1.523510972	1.523510972	1.504702194	1.448275862	
N (total of Responses)	81	81	80	77	319

Based on data in Chi Squared Table (observation) above will use to determine $Xo^2 = Chi$ squared observations with N as number of responses in observation.

۲.	Fable	12.	Chi	Squared	Observation

Variables	Agency	Institutional	Social Welfare	AEC	Total
	6.786833856	5.786833856	-6.642633229	-5.931034483	
	46.06111379	33.48744607	44.12457621	35.17717004	
Xo Observa- tion	0.996709761	0.724629989	0.966740372	0.80073621	3.488816331
	3.717868339	3.717868339	-2.056426332	-5.379310345	
	13.82254498	13.82254498	4.22888926	28.93697979	
Xo Observa- tion	0.756068561	0.756068561	0.23420411	1.665024631	3.411365863
	-5.902821317	-3.902821317	3.219435737	6.586206897	
	34.8432995	15.23201423	10.36476646	43.37812128	
Xo Observa- tion	3.518522488	1.538148952	1.05973093	4.607932298	10.72433467
	-4.078369906	-4.078369906	4.984326019	3.172413793	
	16.63310109	16.63310109	24.84350586	10.06420927	
Xo Observa- tion	3.275283486	3.275283486	4.953173981	2.084729064	13.58847002
	0.523510972	-1.523510972	0.495297806	1.551724138	
	0.274063738	2.321085681	0.245319916	2.4078478	

Xo Ob- servasi	0.179889573	1.523510972	0.163035528	1.662561576	3.528997648
Jumlah				X ² Observation	34.74198453

The coefficient of Contingency (Contingency C) obtained by the formula: $C = \sqrt{Xo^2/N + Xo^2} m$ so that: $C = \sqrt{34.74/319 + 34.74} = 0,313$, where: Xo² = Chi squared observations is 34.74 and N = number of responses in observation is 319

Contingency coefficient value is also calculated based on the formula Cramer Coeefficient of Association, namely: $C = \sqrt{Xo2 / N} (L-1)$ for L = min (b x k), where:

 $C = \sqrt{34.74} / 319 (4-1) = 0,191$

X2 table is determined according to the Chi-Square table, namely the (row - 1)x (column 1) with value 21,026. Referring to the results of study, where X2 Observation 34,742 is greater than X2 table, namely 21.026. This is indication and justify the differences in the implementation of capital expenditure to meet AEC pillars and social welfare purposes through the role of the agency theory, and institutional theory. Interpretation of the value of Contingency coefficient referring to Guilford's Empirical Rule, shows that C = coefficient value is limited ie associations between 0<1, where: 0=no associations/relationship and 1= a perfect associations/relationship. Relationship of agency theory and institutional theory with social welfare and AEC Based on the amount of C Contingency coefficient is 0,313, and with Cramer Coefficient of Association is 0.191. This is indication that there is a relationship between the implementation for capital expenditures to meet AEC pillars and social welfare purposes through the role of the agency theory, and institutional theory. Based on the Guilford Empirical Rule indicates the degree of association between variables, which for coefficient C Contingensi is amounted to 0.313 can be stated as "Small correlation; low relationship ".While based on the Cramer, showed coefficient 0.191 as "Slight correlation : almost negligible relationship".

CONCLUSIONS

Implementation for planning and realization for capital expenditures as regional investment which has done by regional government for social welfare and support facilitation of regional competitiveness in an era of AEA, reached via the main tasks and functions of each GWU. The function and role in the implementation unit to manage aspects of the development towards social welfare to citizens is appropriate with Development Plan for Long Term / Development Plan for Mid Term, Pillars of AEC, and even with the implications for the MDGs, SDGs as a global issue of development. This includes the implementation of capital expenditure through Principal task and function of GWUs, namely for services or functions: (i) Planning and control of development; (ii) Planning, utilization and control layout; (iii) The conduct of public order and public tranquility; (iv). Provision of facilities and general infrastructure; (v) Handling the field of health; (vi) Implementation of education and allocation of human resources potential; (vii) handling social problems; (viii) Services field of employment ; (ix) Facilitate the development of cooperatives and small and medium enterprises; (x) Control of the environment; (xi) Service for land; (xii) Population Services, and civil; (xiii) Administrative services general government; (xiv) investment administration services; (xv) Other basic services.

Capital expenditures as investment needs can be managed in the pattern: (i) the fulfillment of capital expenditure which fulfill return of economic benefits and social benefits of capital goods in the construction (ii) For increasing of development services for the changes and demands of

development, such as AEC as part of globalization, the competitiveness of regions other than the basics in social development and economic development (iii) the need of improvement, innovation, invention and breakthrough in enhancing the value of life in development that requires the fulfillment of direct expenditure with capital expenditure. (iv) In control of planning and controlling administrative expenditure management expenditure referring to capital expenditure in compliance with the inventory value of capital expenditure and capacity services for development.

In an global era, the capital expenditure planning and realization is a unity, so that, the relevance of the plan are achieved can asserts that the plan and realization of capital expenditure is not always because of the large numbers in the budget, but because of according to the conditions and the strength of the regional budget. We can refers for relevant situation with policy in planning and realization for Budget Work Plan (BWP) and Budget Execution Document (BED) with the qualitative policy of "Charles Darwin" referring to the Survival of the fittest, the which stated: "" It is not the strongest of the species that survives, nor the most intelligent, but the one most responsive to change ". This idiomatic phrases stressed that theories will give role for regulation functions as "ex ante" to predict for decision which will taken, and as expost to control for impact of decision.

According to the results of the study, referring to contingency aspect, showed there was the role of agency theory and institutional theory in the implementation of the planning and realization of capital expenditure, but the role that has shown in this relationship was too low related with social welfare goal and for strengthening regional competitiveness in an era of AEC. Low role is indicated by: (i) Determination of capital expenditure can be realized related to the budget yearly (Theory of Agency); (ii) In 3 years final, capital expenditure has increased (Institutional Theory); (iii) Facilitate GWU in the development of cross-sector basic services District / City (Social welfarre aspect), and (iv) Framework for capital expenditure budget to support the empowerment of single market competition (AEC aspect).

Need to strengthen the role of the agency theory and the institutional theory to achieve empowerment for the role of regulation with dimension, namely: (i) goal clarity, (ii) completeness of regulation forms, (iii) acceptance of regulation, and (iv) easiness to apply, which became foundation in the control phase of the establishment of the planning and realization of capital expenditure in regional government in global era.

REFERENCES

- Aaron J. Shenhar, Dov Dvir, HBS, 2007, What Makes a Project Successful, Excerpted from Reinventing Project Management: The Diamond Approach to Successful Growth and Innovationwww.HBSPress. org,
- Adi, Priyo Hari, 2006, The Relationship Between Regional Economic Growth, Developmnet Expenditure and Regional Origin Revenue, National Symposium Accounting 9 Padang, 23 to 26 August 2006
- Agung Riyard, Widojono, Muzakir Isa, Agung Riyard, Widojono, Muzakir Isa, 2013, Analysis of the Sragen Local Governmennt Organizational Capacity, Proceeding, The 14th MIICEMA Conference, AEC 2015, Issues and Challenges, October 9-10th, 2013, Bogor, Indonesia, p. 74-82
- Ali Sulieman Al-Shatti, 2014, The Impact of Public Expenditures on Economic Growth in Jordan, International Journal of Economic and Finance, Vol. 6, No 10, 2014, Published by Canadian Center of Science and Education.
- Andreas Irmen and Johanna Kuehnel, 2008, Productive Government Expenditure and Economic Growth, Discussion Paper Series No. 464, Andreas Irmen ; University of Heidelberg, CEPR, London, and CESifo, Munich; Johanna Kuehnel, University of Heidelberg
- BO Rothstein and Ditlind Stolle, 2001, Social Capital and Street –Level Bureaucracy: An Institutional Theory of Generalized Trust, Center for The Study Democratic Politics, Princeton University, UK,
- Brownell P, 1982, The Role of Accounting Data in Performance Evaluation, Budgetary Participation and Organizational Effectiveness, Journal of Accounting Research, Vol 23, No. 3, pp: 124-153
- CarpenterL Vivian & Feroz, H, Ehsan, 2001. Institutional Theory and Accounting Rule Choice: An Analysis

of Four US State Governments' Decisions To Adopt Generally Accepted Accounting Principle, Accounting, Organizations, and Society, Florida, USA,

- Development Center Accounting (PPA) Faculty of Economic and Bussiness ULM, 2016, Road Map To Competitiveness AEC of Banjar District (2016-2020-2025), Board of Planning and Regional Development Banjar district
- Dharma Rika Swaramarinda & Achmad fauzi, 2013, The Impact of ASEAN Economic Community (AEC) on Foreign Direct Investment, Proceeding, The 14th MIICEMA Conference, AEC 2015, Issues and Challenges, October 9-10th , 2013, Bogor, Indonesia, p. 101-109.
- DiMaggio PJ and Powel W W, 1983, The Iron Cage Revisited: Institutional Isomorphism and Collective Rationallity in Organizational Fields, American Sociological, No 48. Pp 147-160
- Eisenhartd, Kathleen M, 1989, Agency Theory: An Assessmet And Review, Academy of management Review No 14 (1), pp 57-74
- EUROPEAN COMMISSION EuropeAid Co-operation Office General Affairs Evaluation, 2002, Project CycleManagementHandbook, FTPInternationalLtd., FIN-00101Helsinki, Finland ProspectC&S, B-1000 Brussels, Belgium South Research, B-3010 Kessel-Lo, Belgium
- FASB, 1974, SFASNo2, About Accounting for Research and Development Costs, in paragraphs 156-160 of APB Statement No. 4 as follows: Associating Cause and Effect. Systematic and Rational Allocation. Immediate Recognition.
- FASB, 1980, Qualitative Characteristic of Accounting Information, Statement of Financial Accounting Concept No. 2
- Garamfalvi, L. 1997. Corruption in the public expenditures management process. Paper presented at 8th International Anti-Corruption Conference, Lima, Peru, 7-11 September. http://www.transparency. org/iacc/8th_iacc/papers/garamfalvi/garamfalvi.html.
- Government regulation Number 24 Year of 2005 About Governmental Accounting Standard Governmental Regulation Number 8 Year of 2006 About Financial Reporting and Performance of Governmental Institution
- Governmental regulation Number 56 Year of 2005 About Regional Financial Information System Governmental Regulation Number 58 Year of 2005 About Regional Financial Management
- Governmental Regulation Number 71 Year of 2010, About Govermental Accounting Standard
- Govindarajan, V, 1986, Impact of Participation in The Budgetary Process on Managerial Attitudes and Performance; Universalistic and Contingency Perspective, Decision Sciences; 496-516
- Handoko, Hadiyanto, 2013, The Influences of Expenditure Development and Labor Force to The Economic Growth in Bengkulu Province, Proceeding, The 14th MIICEMA Conference, AEC 2015, Issues and Challenges, October 9-10th, 2013, Bogor, Indonesia, p. 176-180
- Harvard Business Review, Nadim F Matta and Ronald N Ashkenas, 2003, Why Good Project Fail Anyway, Best Practice, www.hbr.org.
- Harvard Business Scholl (HBS), 2002, Project Management Manual, Rev. March, 26, 2002, http://www. hbsp.harvard.edu.
- Harvard Business School, 2006, Project Adaptation: Dealing With What YouCannot Anticipate, Excerpted from Managing Projects Large and Small: The Fundamental Skills for Delivering on Budget and on Time, Harvard Business School Press, Boston, Massachusetts
- Horn, John L.; Knapp, John R., On the subjective character of the empirical base of Guilford's structureof-intellect model, Psychological Bulletin, Vol 80(1), Jul 1973, 33-43. http://psycnet.apa.org/index. cfm?fa=buy.optionToBuy&id=1974-01085-001
- Institute for Research & PKM UNLAM, 2015, Report: Road Map To the AEC 2015 For City Government (2016-2020), Section Economic Secretariat of the Government of Banjarmasin
- Jensen, C, Michael and Meckling, H William, 1976, Theory of The Firm: Managerial Behaviour, Agency Costs and Ownership Structure, Journal of Financial Economics, Harvard,
- Johan Lundberg Fil lic., 2001, Local Government Expenditures and Regional Growth in Sweden, Umeå Economic Studies No. 554,148 pages. (https://www.google.co.id/?gws_rd=cr&ei=BLWWV8TDOo T7vgSOrILgDA#q=direct+expenditure+in+regional+government)
- Jones, Charles O, 1984, An Introduction to The Study of Publik Policy, California Wadsworth Inc. Kren, Leslie, 1997. The Role of Accounting Information in Organizational Control: The State of The Art, Behavioral Accounting Research, Foundation and Frontiers, AAA, Connecticut, USA,
- Luc E Leruth and Elisabeth Paul, 2006, A Principal-Agent Theory Approach to Public Expenditure Management Systems in Developing Countries (EPub), IMF, https://books.google.co.id/books?hl=i

d&id=YZb8a5tnLlEC&dq=agency+theory+and+expenditure+growth&q=

- Moh Mahfud. MD, The Role of Law in escorting Sovereignty and Development In Indonesia Toward AEC 2015, Prime Lecture Graduate Program UNLAM, Saturday, September 5, 2015
- Nworji, Ifeanyi Desmond; Okwu, Andy Titus; Obiwuru Timothy C.; and Nworji, Lucy Odiche, 2012, Effects of Public Expenditure on Economic Growth in Nigeria: A Disaggregated Time Series Analysis, International Journal of Management Sciences and Business Research, 2012, Vol. 1, Issue 7. (ISSN: 2226-8235)
- NZIER, New Zealand Institute of Economic Research, Report to MBIE and Treasury, 2013, Regional Governmment Expenditure, Estimate of Core Crown Spending by Region, Grand Thornton House, 251 Lambton Quay, Wellington 6140, econ@nzier.org.nz
- Otley, D&Berry A.J, 1980, Control, Organizations and Accounting, Accounting Organization and Society, 231-244
- Regulation of Ministry of Internal Affair Number 4 Year of 2008 About Guidance for Review of Financial Statement of Regional Government
- Regulation of Ministry of Finance Number 46 Year of 2006 About Communicating of Regional Financial Information
- Regultion of Ministry of Internal Affair Number 13 Year of 2006 About Regional Financial Management Guidance
- Regultion of Ministry of Internal Affair Number 59 Year of 2007 About Regional Financial Management Guidance
- Shah, Anwar, 2007, Public Sector Governance and Accountability Series; Participatory Budgeting, The World Bank, Washington. DC
- ShantaYanaDevarajan; VinayaSwaroop; Heng-FuZou, 1996, TheComposition of Public Expenditure and Economic Growth, Elsevier, Journal of Monetary Economics 37, p 313-344
- Sidik Machfud,, 2007, A New Perspective Of Intergovernmental Fiscal Relations, Lessons From Indonesia's Experience, Edition 1st, PT Insan Muda Gemilang, Jakarta,
- Smith, Robert W.& Mark Bertozzi. 1998. Principals and agents: An explanatory model of public budgeting. Journal of Public Budgeting, Accounting and Financial Management (Fall): 325-353.
- Syaiful Hifni, 2012, Policy Implementation For Regional Revenues Management Toward Regional Budget's Empowerement in South Kalimantan, The 11 th IRSA International Conference, Banjarmasin, 9-11 JULY,
- Thinking Globally, Prospering Regionally ASEAN Economic Community 2015, General information on ASEAN appears online at the ASEAN Website: www.asean.org
- Thomas M Jones, Thomas Donaldson, R. Edward Freeman, Jeffrey S. Harisson, Carrie R. Leana, Joseph T. Mahoney, and Jone L Pearce, 2016, Academy on Management Review, Volume 41, No2, pp 216-228
- Todaro, P. Michael, 2006, Ilmu Ekonomi Bagi Negara Dunia Ketiga (Economic Science for The Third World Country), VII Edition, Jakarta
- 2013, Dissertation, Antecedent Implementation Accounting System and The Qonsequences Toward Performance of Information System (Study of Regional Government in South Kalimantan), Dissertation, Airlangga University, Surabaya
- UU RI Number 1 Year of 2004 About State Treasury
- UURI Number 15 Year of 2004 About Auditing Management and State Finance Accountability
- UU RI Number 17 Year of 2003 About State Finance

