Spatial distribution of vegetation diversity, timber production, and carbon storage in secondary tropical rainforest at South Borneo

by Pandu Yudha Adi Putra Wirabuana

Submission date: 20-Oct-2022 03:07PM (UTC+0900)

Submission ID: 1930363844

File name: Plagiarism Checker.doc (992.5K)

Word count: 5460 Character count: 32019

Spatial distribution of vegetation diversity, timber production, and carbon storage in secondary tropical rainforest at South Borneo

SUYANTO¹, YUSANTO NUGROHO¹, MOEHAR MARAGHIY HARAHAP², LIA KUSUMANINGRUM⁴, PANDU YUDHA ADI PUTRA WIRABUANA⁵,

Faculty of Forestry, Universitas Lambung Mangkurat, Jln. Ahmad Yani km 36 Banjarbaru, South Kalimantan, Indonesia
Faculty of Forestry, Universitas Sumatera Utara, Jln. Tri Dharma Ujung No. 1 Medan, North Sumatra, Indonesia
Faculty of Mathematics and Natural Sciences, Universitas Sebelas Maret, Jln. Jend. Urip Sumoharjo No.1 16 Surakarta, Central Java, Indonesia
Faculty of Forestry, Universitas Gadjah Mada, Jln. Agro No. 1 Bulaksumur, Yogyakarta, Indonesia
Femail: pandu.yudha.a.p@ugm.ac.id

Manuscript received: Revision accepted:

Abstract. Sustainable management in secondary tropical rainforests requires basic information about stand characteristics, mainly related to productivity and biodiversity. This study aimed to quantify vegetation diversity, timber production, and carbon storage from various sites of secondary forests in South Borneo. Forest inventory was conducted using a census method at seven different natural forest management unit compartments. Four parameters were measured from each tree, including the type of species, commercial categories, tree diameter, and tree height. Individual tree volume and biomass were estimated using allometric equations, while carbon storage was determined using a conversion factor from biomass. Three indicators were used to evaluate vegetation diversity: richness, heterogeneity, and evenness. The analysis of correlations was applied to examine the relationship between vegetation diversity and stand productivity with a significant level of 5%. Results found that there were 41 tree species in the study site comprising 20 commercial and 21 non-commercial species. The highest richness (*R*') was recorded in compartment 18X by approximately 4.0, while the most increased heterogeneity (*H*') and evenness (*E*') were observed in compartment 18Y by around 2.4 and 0.7, respectively. The accumulation of timber production varied in each site, with a range of 45.46–68.32 m³ ha⁻¹. The highest carbon storage was noted in compartment 19Y (38.74±1.79t ha⁻¹), while the lowest was found in compartment 18W (20.76±0.93 t ha⁻¹). The relative contribution of commercial species to timber production and carbon storage was substantially higher than non-commercial species at all sites. However, there was not a significant correlation between vegetation diversity and stand productivity (*P*>0.05). Overall, our study concluded that the secondary tropical forest ecosystems in the site had good vegetation diversity, timber production, and carbon storage.

- Keywords: biodiversity, ecosystems, inventory, natural forest, productivity
- 27 Running title: Spatial distribution of vegetation diversity

28 INTRODUCTION

Biodiversity conservation, climate change mitigation, and economic development are essential issues in sustainable forest management, particularly in Indonesia. In this context, the management of forests is expected to stabilize wood supplies for commercial industries, support species conservation, and reduce carbon emissions in the atmosphere (Wirabuana et al. 2021b). To tackle these challenges, information about standedynamics is required as baseline considerations to determine alternative forest management strategies (Pretzsch et al. 2014). It is related to timber production and includes vegetation diversity and carbon storage.

In general, the quantity of timber production will provide adequate information about the economic value of the forest and its capacity for supporting industry viability (Simmons et al. 2021). It also determines the maximum annual allowable cutting from the forest ecosystem (Asamoah et al., 2020). The number of timber production also describes the regeneration stock from different life stages of trees to maintain business sustainability (Zambiazi et al. 2021). Meanwhile, vegetation diversity information indicates the stability of environmental health and forest ecosystems (Pan et al. 2018). It also shows how many species live in the forest and their relative contribution to ecological functions (Matatula et al. 2021). The vegetation diversity can also be used to understand the natural competition in the ecosystems (Duan et al. 2021). On another side, the accumulation of carbon storage indicates the ability of the forest ecosystem to support climate change mitigation, primarily for reducing carbon emissions (Sadono et al. 2021a). Many studies explain forest vegetation generally absorbs CO₂ through the photosynthesis process. First, it converts it into biomass (Sasaki et al. 2016, Ma et al. 2017, Kocurek et al. 2020, Wirabuana et al. 2020, Sadono et al. 2021b, Setiahadi 2021). Then, the biomass will be distributed in components like roots, stems, branches, and foliage (Poorter et al. 2012, Yue et al. 2018, Altanzagas et al. 2019, Wirabuana et al. 2021a). Higher biomass indicates excellent carbon storage wherein the carbon absorption in forests

will increase along with vegetation age (Arora et al. 2014). Another study report the critical role of vegetation on carbon absorption is also a part of the balance in biogeochemical cycles (Taillardat et al. 2018). To collect this information, forest inventory is necessary to support forest managers in monitoring the stand dynamics in each forest ecosystem, including secondary tropical rainforest (STR).

Before the 1990s, STR played an essential role in economic development. It provided wood materials for forest industries like furniture, veneer, and plywood. STR also occupied the second position of important sectors contributing to country revenue. However, the occurrence of deforestation has declined its contribution significantly to the gross domestic product. Most STR currently have low productivity and high biodiversity loss (Gaveau et al. 2014). To anticipate this condition, the government has conducted the effort of reforestation to recover forest productivity and prevent vegetation extinction. However, this program is not easy to implement because STR commonly has high variation in land configuration with low accessibility (Wardhana et al. 2020).

Moreover, soil quality in these sites is also dominated by mature soil with low fertility, like oxisols and ultisols (Fujii et al. 2018). Therefore, it causes the low survival rate of vegetation generated from the reforestation program. Nevertheless, several concession areas of STR still exist and maintain their functions for economic development, biodiversity conservation, and climate change mitigation. One of them is a secondary tropical rainforest area managed by PT Aya Yayang Indonesia (AYI) located in South Borneo. Although it has been managed for over 30 years, the information about forest dynamics in this location is still limited, mainly related to vegetation diversity and carbon storage. Therefore, it is essential to provide more comprehensive details on stand dynamics in this area to support better forest management efforts.

This study aims to document vegetation diversity, timber production, and carbon storage from several compartments of secondary tropical rainforests managed by AYI. This information will help forest manager to determine the forest planning strategy, mainly related to yield regulation and harvesting schedules. Thus, even though it is managed as a production zone, forest regeneration is still maintained and minimizes the risk of biodiversity loss. We hypothesize that:

- (a) Every compartment has a different value for vegetation diversity, timber production, and carbon storage.
- (b) Higher vegetation diversity significantly increases timber production and carbon storage.
- (c) The contribution of non-commercial species on stand productivity is higher than commercial species.

MATERIALS AND METHODS

Study area

This study was conducted in the secondary tropical rainforest concession area managed by PT Aya Yayang Indonesia. It is situated in Tabalong District, approximately 270 km from Banjarmasin, the capital city of South Borneo province. The geographic coordinates of this area are located in S1°39'–1°40' and E115°29'–115°30'. Altitude ranges from 225 to 470 m above sea level. Land configuration is dominated by hills with a slope level of 15–40%. The average daily temperature is 27.6°C with a minimum of 25.7°C and a maximum of 30.3°C. The mean annual rainfall during the past ten years is 2,589 mm year⁻¹, with an average air humidity of 87.6%. The highest rainfall is recorded in November. Dry periods are relatively short, only around two months from July to August. Oxisols and ultisols dominate soil types with high acidity levels.

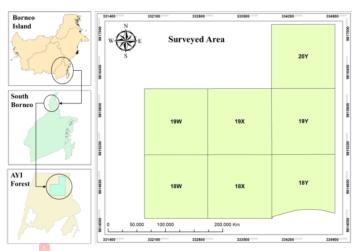


Figure 1. The study area of secondary tropical rainforest in South Borneo

Data Collection

87

88

89

90

91

92

93

94

95

96

97

98

99

102

103

104

105

106

107

108

109

110

111 112

113

114

115

116

117

118 119

120 121

122 123

124

125 126

127

128

129

130

131

132

133

134

135

Forest inventory was conducted using a census method at seven compartments of the secondary tropical rainforest management unit, namely 18W, 18X, 18Y, 19W, 19X, 19Y, and 20Y. The total surveyed area reached 700 ha, with each site 100 ha. To facilitate the measurement process, the field survey was conducted step by step using sub-plots of 20 m x 20 m. These sub-plots were arranged systematically; all trees in compartments could be covered and measured correctly. Four parameters were measured from each tree, i.e., type of species, commercial categories, tree diameter, and tree height. The determination of commercial and non-commercial species was undertaken, referring to the guidance from the company. Tree diameter was measured using a phi band at 1.3 m aboveground, while tree height was quantified using a haga altimeter from aboveground to the top crown. Moreover, the coordinate of trees was also recorded using a global

Data Analysis

positioning system (GPS).

Three indicators were selected to describe vegetation diversity, i.e., richness, heterogeneity, and evenness. Vegetation richness was determined by Margalef Index (R'), while its heterogeneity was quantified using Shannon-Wiener Index (H'). On another side, the evenness of vegetation was assessed by Pielou Evenness Index (E'). Detail equations for calculating

100

101 those indicators are expressed below (Nugroho et al. 2022):

$$R' = S - I/ln(N) \tag{1}$$

$$H' = -\sum (n_i/N) (\ln n_i/N)$$
 (2)

$$E' = H'/ln(S) \tag{3}$$

where S was the number of species observed, N represented the total tree population in each compartment, and n_i described the sum of trees for each species.

To determine the quantity of timber production, individual tree volume was calculated using the following equation:

$$V = 0.25 \pi \, dbh^2 \, h \, f \tag{4}$$

where V was tree volume (m^3) , dbh indicated tree diameter (cm), h represented tree height (m), and f showed a constant of form factor (0.6) (Akossou et al. 2013). Then, the timber production degree was assumed to be the mean stand volume in hectare units. This value could be derived by dividing the total tree volume in a compartment by its area.

The quantification of carbon storage and CO2 absorption were also calculated using a similar principle to timber production. However, we used biomass accumulation as a conversion to compute both parameters. In this context, the individual tree biomass was estimated using a generalized allometric model for secondary tropical rainforest as given (Krisnawati et al. 2012):

> $B = 0.047454 dbh^{2.078}$ (4)

B was aboveground biomass (kg), and dbh indicated tree diameter (cm). Next, the carbon stock of each tree was computed by multiplying its biomass with a conversion factor of 0.46 (Latifah et al. 2018), while CO2 absorption was estimated by multiplying carbon stock with a constant of 3.67 (Latifah & Sulistiyono 2013). Then, the result was converted into a hectare unit.

Descriptive analysis was selected to compare the value of vegetation diversity, timber production, and carbon storage among different compartments based on the trend of the histogram and the summarized information from the table. Meanwhile, the spatial distribution of three parameters was processed using QGIS. Finally, to evaluate the relationship between vegetation diversity and stand productivity, both in timber production and carbon storage, Pearson correlation analysis was applied with a significant level of 5%.

RESULTS AND DISCUSSION

Vegetation Diversity

Results found that vegetation diversity among compartments was substantially different (Table 1). The highest species abundance was recorded in the compartment of 18Y, while the lowest number of species was observed in the compartment of 20Y. Similar trends were also discovered in the richness, heterogeneity, and evenness, wherein the highest value of those indicators was noted in compartment 18Y. These findings directly confirmed our first hypothesis that assumed there was different vegetation diversity between compartments in the study site.

The diversity of vegetation in secondary tropical rainforests was generally caused by the interaction between vegetation and the environment. This process generated natural competition wherein trees compete with each other to obtain sufficient resources to support their survival (Wirabuana et al. 2022b). On another side, environmental variation also became a limiting factor for certain species; thus, it could inhibit several vegetation from growing well (Wang et al. 2019). Consequently, the regeneration capacity of each species in this ecosystem was highly dynamic depending on their adaptation to environmental conditions. Several previous studies also reported similar results wherein the natural regeneration in secondary tropical rainforests was exceptionally dynamics due to the impact of intraspecific and interspecific competition between trees for obtaining light, water, nutrients, and space (Barabás et al. 2016, Adler et al. 2018, Yang et al. 2019).

Table 1. Comparison of species abundance, richness, heterogeneity, and evenness among compartments

Compartment	N species	Richness	Heterogeneity	Evenness
18W	32	4.01	1.91	0.55
18X	31	3.79	2.10	0.61
18Y	36	4.43	2.42	0.68
19W	32	3.99	1.96	0.57
19X	30	3.59	1.84	0.54
19Y	31	3.89	1.86	0.54
20Y	4	0.38	0.81	0.58

139 140 141

142 143

144 145

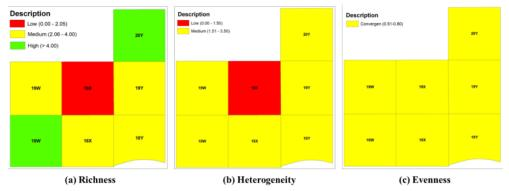
136

137

138

This study recorded that the heterogeneity of vegetation in the study location was dominated by medium classes with a range of 1.51-3.50 (Table 1) (Hidayat 2013). It was similar to previous studies that documented the secondary tropical rainforests commonly had medium vegetation biodiversity (Siregar and Undaharta 2018, Murdjoko et al. 2021, Tawer et al. 2021). This condition could happen because this site was managed using a selective cutting system; thus, only certain species were maintained to support the ecological function of the forest (Butarbutar 2014). In addition, most trees with a limit diameter of more than 50 cm and having commercial values were harvested to provide better-growing space for younger trees (Matangaran et al. 2019). Therefore, this scheme was expected to stabilize the regeneration capacity of secondary forests without sacrificing its economic benefits.

146 147 148



149 150 151

152

153

154

155 156

157

158

159

160

161

162 163

164 165

166

167

Figure 2. Spatial distribution of vegetation diversity in the study site

Our results also indicated that species distribution in the study site was not evenly distributed. It was shown by the evenness index value ranging from 0.54 to 0.68 (Table 1). These outcomes signified that most species in this location grew in groups (Hussain et al. 2012). It was not surprising since Dipterocarpaceae families dominated most species in secondary tropical rainforests. Many studies explained that these families naturally live in groups and have a specific preference for their habitat (Purwaningsih 2004, Hadi et al. 2019, Sari et al. 2019).

According to the results, it was seen that vegetation diversity in the study site was still maintained well. It also implied that the forest management activity in this area fulfills the principle of sustainability by minimizing the risk of biodiversity loss. However, the effort of enrichment planting is required to improve biodiversity in the compartment with low diversity level. This scheme will also facilitate the conservation of native species from the secondary tropical rainforests.

Timber Production

Summarized observation results documented that timber production in the study area ranged from 44.49±1.72 m³ ha⁻¹ to 68.32±2.69 m3 ha1 (Table 2). These values were substantially higher than the average productivity of Borneo's natural forests, ranging from 30 m3 ha-1 (KLHK, 2019). Therefore, it indicated that the secondary tropical rainforest in this area had high productivity and could still support industry development. Moreover, this study recorded that the average timber production in each compartment was relatively different, wherein the most increased timber production was found in the compartment of 19Y. These findings also confirmed our first hypothesis that timber production was highly varied between compartments in secondary tropical rainforests.

168 169 170

Table 2. Comparison of timber production, biomass accumulation, carbon storage, and CO2 absorption among compartments

Compartment	Timber production (m ³ ha ⁻¹)	Biomass accumulation (t ha ⁻¹)	Carbon stock (t ha ⁻¹)	CO ₂ absorption (t ha ⁻¹)
18W	44.49±1.72	45.13±2.02	20.76±0.93	76.18±3.40
18X	56.05±2.05	68.35±2.85	31.44±1.31	115.38±4.81
18Y	54.3±2.43	69.25±3.74	31.86±1.73	116.92±6.32
19W	45.56±1.86	48.83±2.42	22.46±1.12	82.44±4.08
19X	54.96±1.55	67.11±2.44	30.87±1.12	113.29±4.11
19Y	68.32±2.69	84.22±3.89	38.74±1.79	142.17±6.56
20Y	50.57±2.30	46.37±2.36	21.33±1.09	78.29±3.98

 Interestingly, the compartment of 18Y only occupied the fourth position of the most productivity compartments, even though it had the highest vegetation diversity (Table 2). Our study also did not find a significant correlation between vegetation diversity and timber production (Table 3). It was in contrast to previous studies that documented a substantial effect of vegetation diversity on stand productivity in tropical rainforest ecosystems (Cai et al. 2016, Gevaña et al. 2017, McNicol et al. 2018). These findings rejected our second hypothesis that higher vegetation diversity significantly increases timber production in the study site. However, several kinds of literature also found a similar outcome to ours wherein there was no significant relationship between vegetation diversity and forest productivity (Belote et al. 2011, Bravo-Oviedo et al. 2021). In this context, forest ecosystems may have diverse patterns regarding the connection between biodiversity and productivity.

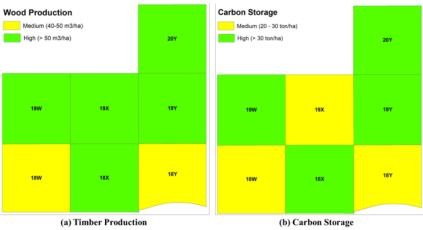


Figure 3. Spatial distribution of timber production and carbon storage in the study site

 Table 3. Correlation between diversity indicators and stand productivity parameters

Diversity	Productivity parameter		
parameter	Timber production	Carbon Storage	
Richness	0.123 ^{ns}	0.420 ^{ns}	
Heterogeneity	0.116^{ns}	0.442ns	
Evenness	-0.056ns	0.098^{ns}	

ns: non-significant based on correlation test

Forest ecosystems in the study site had high productivity since their vegetation was dominated by trees with a diameter of more than 50 cm (Figure 4). On another side, the frequency of trees with a diameter lower than 20 cm was only around 2%. These indicated there was sufficient stock of timber production for selective cutting. Moreover, the relative contribution of non-commercial species to total timber production was considerably lower than commercial species (Figure 4). It demonstrated that the current standing stock had high economic value. These results confirmed our third hypothesis that commercial species' relative contribution to stand productivity was higher than non-commercial species. Although this site had increased productivity, forest managers should be careful to determine the quantity of annual allowable cutting (AAC) since the implementation of timber extraction can be impacted young trees' regeneration. Most

importantly, the process of timber extraction should not harvest trees that generate seeds for maintaining natural regeneration.

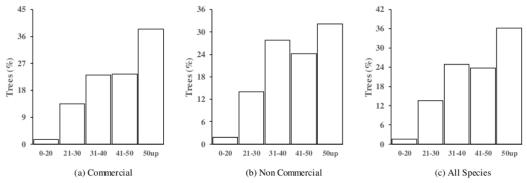


Figure 4. Diameter distribution of tree species in the study site

Carbon Storage

Carbon storage in each compartment varied, wherein the carbon stock in the study site ranged from 20.76±0.93 t ha⁻¹ to 38.74±1.79 t ha⁻¹ (Table 3). The highest CO₂ absorption was recorded in the compartment of 19Y by around 142.17±6.56 t ha⁻¹. In addition, the relative contribution of commercial species on carbons stock was considerably higher than species non-commercial (Figure 4). These findings directly verified our first and third hypotheses in this study. However, similarly to timber production, our study did not find a significant effect of vegetation diversity on carbon storage in this area (Table 3).

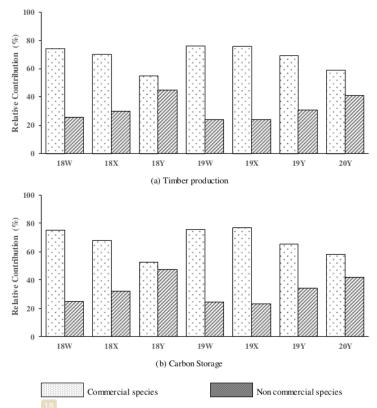


Figure 4. The relative contribution of commercial and non-commercial species on timber production and carbon storage

The accumulation of carbon storage in forest ecosystems has a positive relationship with stand productivity. Higher stand productivity increases carbon stock since it was generated from photosynthesis (Cai et al. 2016, Brancalion et al. 2019, Alam et al. 2022, Wirabuana et al. 2022a). A study reported the average carbon stock in tropical rainforest ecosystems was 51.18 t ha⁻¹ (Butarbutar et al. 2019). This value is higher than carbon storage in the study site. However, this study's carbon stock measurement is still limited to the tree level. We still have not quantified the carbon stock in other life stages like poles, saplings, seedlings, and understorey. Thereby, the actual carbon storage in the study area may be higher than the current estimation. It is also essential for forest managers in the study location to consider the quantity of carbon stock as the additional value of sustainable natural resources management.

Implication Results

This study concluded that the secondary tropical rainforest ecosystems in the study site had good vegetation diversity, timber production, and carbon storage. Furthermore, it indicated that forest managers had applied sustainability principles in the context of operation scale. Nevertheless, some improvements are still required to increase the value of forest management on this site. Besides conducting enrichment planting in the compartment with low biodiversity levels, we also suggest forest managers determine the scheme of yield regulation to minimize forest disturbance due to the impact of harvesting operations. Furthermore, the cutting process has a high potential to decline regeneration capacity since the felled trees will override the younger plants like seedlings and saplings.

We also suggest forest managers identify the distribution of mother trees in their concession area for obtaining seed as plant material in artificial regeneration. The seed collection is also essential to maintain the genetic diversity in this area. On another side, it is also necessary to document the carbon dynamics during the rotation periods, including loss and increment, since it will provide comprehensive information about forest management's effectiveness in tackling the climate change mitigation issue. We also encourage forest managers in this area to share their knowledge with other natural resources managers who fail to manage the secondary tropical rainforest ecosystems. It is highly required since forest ecosystems play an essential role in economic development, climate change mitigation, and biodiversity conservation. They have a strategic position in hydrological cycles related to food security and natural disaster.

236 ACKNOWLEDGEMENTS

The authors address our appreciation to the management of PT Aya Yayang Indonesia, who allows us to conduct this study in their concession forest area. We are also grateful to the Faculty of Forestry, Lambung Mangkurat University, which provides a surveyor team to help with forest inventory. Finally, the authors also thank the anonymous reviewer who offers suggestions to improve this article.

241 REFERENCES

Adler PB, Smull D, Beard KH, Choi RT, Furniss T, Kulmatiski A, Meiners JM, Tredennick AT, Veblen KE. 2018. Competition and coexistence in plant communities: intraspecific competition is stronger than interspecific competition. Ecology Letters 21: 1319–1329. - DOI: 10.1111/ele.13098

Akossou AYJ, Arzouma S, Attakpa EY, Fonton NH, Kokou K. 2013. Scaling of teak (*Tectona grandis*) logs by the xylometer technique: accuracy of volume equations and influence of the log length. Diversity 5: 99–113. - DOI: 10.3390/d5010099

Alam S, Ginting S, Hemon MT, Leomo S, Kilowasid LMH, Karim J, Nugroho Y, Matatula J, Wirabuana PYAP. 2022. Influence of land cover types on soil quality and carbon storage in Moramo Education Estate, Southeast Sulawesi, Indonesia. Biodiversitas Journal of Biological Diversity 23: 4371–4376. - doi: 10.13057/biodiv/d230901

Altanzagas B, Luo Y, Altansukh B, Dorjsuren C, Fang J, Hu H. 2019. Allometric equations for estimating the aboveground biomass of five forest tree species in Khangai, Mongolia. Forests 10: 1–17. - DOI: 10.3390/f10080661

Arora G, Chaturvedi S, Kaushal R, Nain A, Tewari S. 2014. Growth, biomass, carbon stocks, and sequestration in an age series of Populus deltoides plantations in Tami region of central Himalaya. Turkish Journal of Agriculture and Egyestry 38: 550-560. DOI: 10.3906/jar-1307-94

plantations in Tarai region of central Himalaya. Turkish Journal of Agriculture and Forestry 38: 550–560. - DOI: 10.3906/tar-1307-94

Asamoah O, Kuittinen S, Danquah JA, Quartey ET, Bamwesigye D, Boateng CM, Pappinen A. 2020. Assessing wood waste by timber industry as a contributing factor to deforestation in Ghana. Forests 11: 1–15. - DOI: 10.3390/f11090939

Barabás G, Michalska-Smith MJ, Allesina S. 2016. The effect of intra- and interspecific competition on coexistence in multispecies communities. American Naturalist 188: 1–12. - DOI: 10.1086/686901

Belote RT, Prisley S, Jones RH, Fitzpatrick M, de Beurs K. 2011. Forest productivity and tree diversity relationships depend on ecological context within mid-Atlantic and Appalachian forests (USA). Forest Ecology and Management 261: 1315–1324. - DOI: 10.1016/j.foreco.2011.01.010

Brancalion PHS, Campoe O, Mendes JCT, Noel C, Moreira GG, van Melis J, Stape JL, Guillemot J. 2019. Intensive silviculture enhances biomass accumulation and tree diversity recovery in tropical forest restoration. Ecological Applications 29. - DOI: 10.1002/eap.1847

Bravo-Oviedo A, Kastendick DN, Alberdi I, Woodall CW. 2021. Similar tree species richness-productivity response but differing effects on carbon stocks and timber production in eastern US and continental Spain. Science of the Total Environment 793: 1–10. - doi: 10.1016/j.scitotenv.2021.148399

Butarbutar T. 2014. Silviculture system of Indonesia selective cutting for mitigation on climate change in the perspective of REDD+. Jumal Analisis Kebijakan Kehutanan 11: 163–173. - doi: 10.20886/jakk.2014.11.2.163-173

Butarbutar T, Soedirman S, Neupane PR, Köhl M. 2019. Čarbon recovery following selective logging in tropical rainforests in Kalimantan, Indonesia. Forest Ecosystems 6: 1–14. - doi: 10.1186/s40663-019-0195-x

Cai H, Di X, Chang SX, Jin G. 2016. Stand density and species richness affect carbon storage and net primary productivity in early and late successional temperate forests differently. Ecological Research 31: 525–533. - doi: 10.1007/s11284-016-1361-z

Duan T, Zhang J, Wang Z. 2021. Responses and indicators of composition, diversity, and productivity of plant communities at different levels of

275 276 277

278 279

280 281

282

283

284

285

286

287

288

289

290

291

292

293

294

295

296

297 298 299

300

301

302

303 304

305

306

307

308

309

310

311

312

313

314

315

316

318

319

320 321

322

323

324

325 326 327

328

329

330 331

332

333 334

335

336

337

338

339

340

341

342

344

345

- Fujii K, Shibata M, Kitajima K, Ichie T, Kitayama K, Turner BL. 2018. Plant-soil interactions maintain biodiversity and functions of tropical forest ecosystems. Ecological Research 33: 149–160. DOI: 10.1007/s11284-017-1511-y
 Gaveau DLA, Sloan S, Molidena E, Yaen H, Sheil D, Abram NK, Ancrenaz M, Nasi R, Quinones M, Wielaard N, Meijaard E. 2014. Four decades of
- Gaveau DLA, Sloan S, Molidena E, Yaen H, Sheil D, Abram NK, Ancrenaz M, Nasi R, Quinones M, Wielaard N, Meijaard E. 2014. Four decades of forest persistence, clearance and logging on Bomeo. PLoS ONE 9: 1–11. DOI: 10.1371/journal.pone.0101654
- Gevaña DT, Camacho LD, Camacho SC. 2017. Stand density management and blue carbon stock of monospecific mangrove plantation in Bohol, Philippines. Forestry Studies 66: 75–83. - doi: 10.1515/fsmu-2017-0008
- Hadi S, Rafdinal R, Linda R. 2019. Density and distribution pattern of Shorea Leprosula Miq. in Panti branch research station Gunung Palung National Park South Borneo. Jurnal Protobiont 8: 229–235. - doi: 10.26418/protobiont.v8i3.36877
- Hidayat O. 2013. Diversity avifauna species in KHDTK Hambal, East Nusa Tenggara Timur. Journal of Forestry Research Wallacea 2: 12. DOI: 10.18330/jwallacea.2013.vol2iss1pp12-25
- Hussain NA, Ali AH, Lazem LF. 2012. Ecological indices of key biological groups in Southern Iraqi marshland during 2005-2007. Mesopotamian Journal of Marine Science 27: 112–125.
- Kementerian Lingkungan Hidup dan Kehutanan (KLHK). 2019. Public press release: improving productivity of natural forest using intensive silviculture. SP. 028/HUMAS/PP/HMS.3/01/2019
- Kocurek M, Kornas A, Wierzchnicki R, Lüttge U, Miszalski Z. 2020. Importance of stem photosynthesis in plant carbon allocation of Clusia minor. Trees Structure and Function 34: 1009–1020. DOI: 10.1007/s00468-020-01977-w
- Krisnawati H, Imanuddin R, Adinugroho WC. 2012. Monograph allometric models for estimating tree biomass at various forest ecosystems types in Indonesia. Ministry of Forestry, Center for research and development of conservation and rehabilitation, Bogor, pp. 1–141. - DOI: 10.13140/RG.2.1.4139.2161
- Latifah S, Muhdi M, Purwoko A, Tanjung E. 2018. Estimation of aboveground tree biomass Toona sureni and Coffea arabica in agroforestry system of Simalungun, North Sumatra, Indonesia. Biodiversitas Journal of Biological Diversity 19: 620–625. doi: 10.13057/biodiv/d190239
- Latifah S, Sulistiyono N. 2013. Carbon Sequestration Potential in Aboveground Biomass of Hybrid Eucalyptus Plantation Forest. Journal of Tropical Forest Management 19: 54–62. doi: 10.7226/jtfm.19.1.54
- Ma L, Shen C, Lou D, Fu S, Guan D. 2017. Ecosystem carbon storage in forest fragments of differing patch size. Scientific Reports 7: 1–8. DOI: 10.1038/s41598-017-13598-4
- Matangaran JR, Putra EI, Diatin I, Mujahid M, Adlan Q. 2019. Residual stand damage from selective logging of tropical forests: A comparative case study in central Kalimantan and West Sumatra, Indonesia. Global Ecology and Conservation 19: 1–9. DOI: 10.1016/j.gecco.2019.e00688
- Matatula J, Afandi AY, Wirabuana PYAP. 2021. A comparison of stand structure, species diversity, and aboveground biomass between natural and planted mangroves in Sikka, East Nusa Tenggara, Indonesia. Biodiversitas Journal of Biological Diversity 22: 1098–1103. doi: 10.13057/biodiv/d220303
- McNicol IM, Ryan CM, Dexter KG, Ball SMJ, Williams M. 2018. Aboveground carbon storage and its links to stand structure, tree diversity and floristic composition in South-Eastern Tanzania. Ecosystems 21: 740–754. DOI: 10.1007/s10021-017-0180-6
- Murdjoko A, Djitmau DA, Ungirwalu A, Sinery AS, Siburian RHS, Mardiyadi Z, Wanma AO, Wanma JF, Rumatora A, Mofu WY, Worabai D, May NL, Jitmau MM, Mentansan GAF, Krey K, Musaad I, Manaf M, Abdullah Y, Mamboai H, Pamuji KE, Raharjo S, Kilmaskossu A, Bachri S, Nur-Alzair NA, Benu NMH, Tambing J, Kuswandi R, Khayati L, Lekitoo K. 2021. Pattern of tree diversity in lowland tropical forest in Nikiwar, West Papua, Indonesia. Dendrobiology 85: 78–91. doi: 10.12657/denbio.085.008
- Nugroho Y, Suyanto, Makinudin D, Aditia S, Yulimasita DD, Afandi AY, Harahap MM, Matatula J, Wirabuana PYAP. 2022. Vegetation diversity, structure and composition of three forest ecosystems in Angsana coastal area, South Kalimantan, Indonesia. Biodiversitas Journal of Biological Diversity 23: 2640–2647. doi: 10.13057/biodiv/d230547
- Pan Y, McCullough K, Hollinger DY. 2018. Forest biodiversity, relationships to structural and functional attributes, and stability in New England forests. Forest Ecosystems 5: 1–12. - DOI: 10.1186/s40663-018-0132-4
- Poorter H, Niklas KJ, Reich PB, Oleksyn J, Poot P, Mommer L. 2012. Biomass allocation to leaves, stems and roots: Meta-analyses of interspecific variation and environmental control. New Phytologist 193: 30–50. doi: 10.1111/j.1469-8137.2011.03952.x
- Pretzsch H, Biber P, Schütze G, Uhl E, Rötzer T. 2014. Forest stand growth dynamics in Central Europe have accelerated since 1870. Nature Communications 5: 1–10. DOI: 10.1038/ncomms5967
- Purwaningsih. 2004. Ecological distribution of Dipterocarpaceae species in Indonesia. Biodiversitas Journal of Biological Diversity 5: 89–95. doi: 10.13057/biodiv/d050210
- Sadono R, Wardhana W, Idris F, Wirabuana PYAP. 2021a. Carbon storage and energy production of *Eucalyptus urophylla* developed in dryland ecosystems at East Nusa Tenggara. Journal of Degraded and Mining Lands Management 9: 3107–3114. DOI: 10.15243/JDMLM.2021.091.3107
- Sadono R, Wardhana W, Wirabuana PYAP, Idris F. 2021b. Allometric equations for estimating aboveground biomass of Eucalyptus urophylla S.T. Blake in East Nusa Tenggara. Journal of Tropical Forest Management 27: 24–31. - DOI: 10.7226/jtfm.27.1.24
- Sari VM, Manurung TF, Iskandar AM. 2019. Identification of tree species in the Dipterocarpaceae Family at Sambas Botanical Gardens Sambas Regency West Kalimantan. Jurnal Hutan Lestari 10: 370–386.
- Sasaki N, Asner GP, Pan Y, Knorr W, Durst PB, Ma HO, Abe I, Lowe AJ, Koh LP, Putz FE. 2016. Sustainable management of tropical forests can reduce carbon emissions and stabilize timber production. Frontiers in Environmental Science 4: 1–13. - doi: 10.3389/fenvs.2016.00050
- Setiahadi R. 2021. Comparison of individual tree aboveground biomass estimation in community forests using allometric equation and expansion factor in magetan, east java, Indonesia. Biodiversitas Journal of Biological Diversity 22: 3899–3909. doi: 10.13057/biodiv/d220936
- Simmons EA, Morgan TA, Hayes SW, Ng K, Berg EC. 2021. Timber use, processing capacity, and capability within the USDA forest service, rocky mountain region timber-processing area. Journal of Forestry 118: 233–243. doi: 10.1093/JOFORE/FVAA011
- Siregar M, Undaharta NKE. 2018. Tree standing dynamics after 30 years in a secondary forest of Bali, Indonesia. Biodiversitas Journal of Biological Diversity 19: 22–30. - doi: 10.13057/biodiv/d190104
- Taillardat P, Friess DA, Lupascu M. 2018. Mangrove blue carbon strategies for climate change mitigation are most effective at the national scale. Biology Letters 14: 1–7. - doi: 10.1098/rsbl.2018.0251
- Tawer P, Maturbongs R, Murdjoko A, Jitmau M, Djitmau D, Siburian R, Ungirwalu A, Wanma A, Mardiyadi Z, Wanma J, Rumatora A, Mofu W, Sinery A, Fatem S, Benu N, Kuswandi R, Lekitoo K, Khayati L, Tambing J. 2021. Vegetation dynamic post-disturbance in tropical rain forest of bird's head peninsula of west Papua, Indonesia. Annals of Silvicultural Research 46. doi: 10.12899/ASR-2145
- Wang Z, Du A, Xu Y, Zhu W, Zhang J. 2019. Factors limiting the growth of eucalyptus and the characteristics of growth and water use underwater and fertilizer management in the dry season of Leizhou Peninsula, China. Agronomy. 9: 1–17. DOI: 10.3390/agronomy9100590
- Wardhana W, Widyatmanti W, Soraya E, Soeprijadi D, Larasati B, Umarhadi DA, Hutomo YHT, Idris F, Wirabuana PYAP. 2020. A hybrid approach of remote sensing for mapping vegetation biodiversity in a tropical rainforest. Biodiversitas Journal of Biological Diversity. 21: 3946–3953. - doi: 10.13057/biodiv/d210904
- Wirabuana PYAP, Hendrati RL, Baskorowati L, Susanto M, Mashudi M, Budi Santoso Sulistiadi H, Setiadi D, Sumardi D, Alam S. 2022a. Growth performance, biomass accumulation, and energy production in age series of clonal teak plantation. Forest Science and Technology 18: 67–75. DOI: 10.1080/21580103 2022.2063952
- Wirabuana PYAP, Mulyana B, Meinata A, Idris F, Sadono R. 2021a. Allometric equations for estimating merchantable wood and aboveground biomass

of community forest tree species in Jepara District. Forestry Ideas 27: 496–515.

Wirabuana PYAP, Sadono R, Juniarso S, Idris F. 2020. Interaction of fertilization and weed control influences on growth, biomass, and carbon in eucalyptus hybrid (*E. pellita* × *E. brassica*). Journal of Tropical Forest Management 26: 144–154. - DOI: 10.7226/jtfm.26.2.144

Wirabuana PYAP, Sadono R, Matatula J. 2022b. Competition influences tree dimension, biomass distribution, and leaf area index of Eucalyptus Urophylla in dryland ecosystems at East Nusa Tenggara. Agriculture and Forestry 68: 191–206. - doi: 10.17707/AgricultForest.68.1.12

Wirabuana PYAP, Setiahadi R, Sadono R, Lukito M, Martono DS. 2021b. The influence of stand density and species diversity into timber production and carbon stock in community forest. Indonesian Journal of Forestry Research 8: 13–22. - doi: 10.20886/ijfr.2021.8.1.13-22

Yang XZ, Zhang WH, He QY. 2019. Effects of intraspecific competition on growth, architecture and biomass allocation of *Quercus Liaotungensis*. Journal of Plant Interactions 14: 284–294. - DOI: 10.1080/17429145 2019.1629656

Yue JW, Guan JH, Deng L, Zhang JG, Li G, Du S. 2018. Allocation pattern and accumulation potential of carbon stock in natural spruce forests in northwest China. Peerl 2018: 1–21. - doi: 10.7717/peerj.4859

Zambiazi DC, Fantini AC, Piotto D, Siminski A, Vibrans AC, Oller DC, Piazza GE, Peña-Claros M. 2021. Timber stock recovery in a chronosequence of secondary forests in Southern Brazil: Adding value to restored landscapes. Forest Ecology and Management 495: 1–11. - DOI: 10.1016/j.foreco.2021.119352

362		

Spatial distribution of vegetation diversity, timber production, and carbon storage in secondary tropical rainforest at South Borneo

ORIGINA	ALITY REPORT			
SIMILA	4% ARITY INDEX	12% INTERNET SOURCES	8% PUBLICATIONS	2% STUDENT PAPERS
PRIMAR	Y SOURCES			
1	smujo.io			4%
2	ejourna Internet Sour	l.forda-mof.org		2%
3	biodiver	rsitas.mipa.uns.a	ac.id	2%
4	journal.i	•		1 %
5	Emma S Remote Product Rainfore	Wardhana, Wira Soraya, Djoko So Sensing for Esti ion and Carbon est", 2020 6th Ind nce on Science	eprijadi et al. ' mating Timbe in Tropical ternational	"Hybrid r

Pandu Yudha Adi Putra Wirabuana, Rina Laksmi Hendrati, Liliana Baskorowati, Mudji Susanto et al. "Growth performance, biomass accumulation, and energy production in age series of clonal teak plantation", Forest Science and Technology, 2022

Publication

7	Sitti Leomo, Syamsu Alam, Enal Afrianto, La Ode Jamil, Muhidin "Cover Crop Residue Effects on Soil and Corn Performance in Ex- Nickel Mining Soils", Pakistan Journal of Biological Sciences, 2021 Publication	<1%
8	doaj.org Internet Source	<1%
9	docplayer.net Internet Source	<1%
10	jurnal.balithutmakassar.org Internet Source	<1%
11	www.agricultforest.ac.me Internet Source	<1%
12	"Land Degradation Neutrality: Achieving SDG 15 by Forest Management", Springer Science and Business Media LLC, 2022 Publication	<1%
	Corbord Dichlor Loca Alaiandra Davada Lanaz	

Gerhard Pichler, Jose Alejandro Poveda Lopez, Gianni Picchi, Enda Nolan, Maximilian Kastner, Karl Stampfer, Martin Kühmaier. "Comparison of remote sensing based RFID and standard

<1%

tree marking for timber harvesting", Computers and Electronics in Agriculture, 2017

Publication

14	www.frontiersin.org Internet Source	<1%
15	www.zora.uzh.ch Internet Source	<1%
16	Jaime L. Johnson, Jacqueline L. Raw, Janine B. Adams. "First report on carbon storage in a warm-temperate mangrove forest in South Africa", Estuarine, Coastal and Shelf Science, 2020 Publication	<1%
17	Manoj Kumar, Shalini Dhyani, Naveen Kalra. "Chapter 1 Protecting Forest Structure and Functions for Resilience and Sustainability Concerns in the Changing World", Springer Science and Business Media LLC, 2022 Publication	<1%
18	edepot.wur.nl Internet Source	<1%
19	link.springer.com Internet Source	<1%
20	tel.archives-ouvertes.fr Internet Source	<1%



<1%

"Mixed-Species Forests", Springer Science and Business Media LLC, 2017

<1%

Publication

Managing Forest Ecosystems, 2008.

<1%

Rodine Tchiofo Lontsi, Marife D. Corre, Oliver van Straaten, Edzo Veldkamp. "Changes in soil organic carbon and nutrient stocks in conventional selective logging versus reduced-impact logging in rainforests on highly weathered soils in Southern Cameroon", Forest Ecology and Management, 2019

Publication

Exclude quotes

On

Exclude matches

Off

Exclude bibliography O