by Bambang Joko Priatmadi

Submission date: 04-Dec-2022 05:12PM (UTC+0700) Submission ID: 1970677690 File name: The\_sorption\_and\_desorption\_of\_organic\_carbon\_onto\_tropical.pdf (1.05M) Word count: 7305 Character count: 36608

#### JOURNAL OF DEGRADED AND MINING LANDS MANAGEMENT

ISSN: 2339-076X (p); 2502-2458 (e), Volume 8, Number 2 (January 2021): 2643-2652 DOI:10.15243/jdmlm.2021.082.2643

#### **Research Article**

## The sorption and desorption of organic carbon onto tropical reclaimed-mining soils with coal fly-ash application

#### Akhmad R. Saidy\*, Bambang J. Priatmadi, Meldia Septiana, Afiah Hayati

Department of Soil, Faculty of Agriculture, Lambung Mangkurat University, Jalan Jenderal Achmad Yani KM 36 Simpang Empat Banjarbaru 70714, South Kalimantan, Indonesia

\*corresponding author: asaidy@ulm.ac.id

Received 5 December 2020, Accepted 20 December 2020

**Abstract:** Coal fly ash, resulted from coal combustion in power plants, with relatively high amounts of aluminium, iron, calcium, and magnesium oxides may modify the sorption capacity of soils. A batch experiment was conducted to examine the capacity of reclaimed mining soils (RMS) to adsorb organic carbon (OC) in response to coal fly ash application. Extraction of dissolved OC was carried out from dried albizia shoot residue and reacted with the RMS at dissolved OC concentrations varying from 0 to 175 mg C L<sup>-1</sup> at pH 5.5. The results showed that the sorption capacity of the RMS for OC increased significantly with coal fly ash application, which may relate to increasing the contents exchangeable Ca and Mg, dithionite– and oxalate–extractable aluminium and iron, and surface areas of soils. Desorption experiment indicated that only 5–23% of the OC initially sorbed onto soil–coal fly ash interactions was freed using a single extraction step, suggesting that most of the OC is strongly sorbed to the mineral surfaces. Results of the study indicate an important role of fly ash in increasing OC sorption capacity of soils and reducing the percentage of OC sorption from the RMS–coal fly ash association.

Keywords: mineralization, retention, sequestration, sorption, stabilization

To cite this article: Saidy, A.R., Priatmadi, B.J., Septiana, M. and Hayati, A. 2021. The sorption and desorption of organic carbon onto tropical reclaimed-mining soils with coal fly-ash application. J. Degrade. Min. Land Manage. 8(2): 2643-2652, DOI: 10.15243/jdmlm. 2021.082.2643.

#### Introduction

Coal surface mining in tropical areas has disturbed thousands of hectares of soils. Surface mining activities result in significant changes in physical, chemical and biological characteristics of soils (Ussiri et al., 2006; Pardo et al., 2014; Yuan et al., 2018; Feng et al., 2019). Mining operations such as land clearing and removal of top soil layers result in a decrease in soil organic carbon (SOC) contents 55 hrestha and Lal, 2011; Liu et al., 2017; Kumar 2 al., 2018). Observations on the coal-mined soils which has been reclaimed by planting forest tree for 22-25 years showed that OC content reached 4.7 to 41.6 g C kg<sup>-1</sup> soil (Yuan et al., 2017). Ahirwal and Maiti (2017) reported that the SOC content of the RMS was equivalent to that of the undisturbed site after 14 years of revegetation. The RMS is potentially

www.jdmlm.ub.ac.id

utilized for sequestration of carbon as indicated by considerable quantities of carbon are stored following the restoration of mined-soil (Tripathi et al., 2016). The SOC contents of the RMS was positively correlated with clay contents (Shrestha and Lal, 2011; Zhang et al., 2019). These results suggest that the RMS experiencing relatively high contents of clays has a high capacity for carbon sequestration.

The sorption of OC onto soil mineral surfaces performs a significant function in a variety of natural environments. Biodegradation of mineral-bound organic carbon, available nutrients and bioavailability of contaminants in soils are influenced by the OC sorption (Adhikari et al., 2019; Bento et al., 2019; Martz et al., 2019; Verbeeck et al., 2019). Only a portion of the OC sorbit to mineral surfaces could be released back to soils (Saidy et al., 2013; Nguyen and

Marschner, 2016), indicating high stability of mineral-bound OC. Moreover, the mineral bound-OC mineralize in a slower rate and to smaller magnitude than OC either in soil solution or not protected by soil minerals (Saidy et al., 2015; Adhikari et al., 2019; Fujii et al., 2019; Singh et al., 2019). Lately, Sleutel et al. (2010) showed data that the experimental microbial decomposition of OC in soils had a negative correlation with the amount of OC sorbed to minerals. Results of this study imply that the sorption of OC onto surface minerals control the deposition and the stabilization of OC in the soil environment. The significance of mineralprotected OC in controlling the contents of soil OC is found in several studies (e.g. Kalbitz et al., 2005; Oren and Chefetz, 2012; Giannetta et al., 2019; Nguyen et al., 2019).

Clay minerals and hydrous-oxides controls soil OC-mineral surface interaction. The sorption and the stabilization of OC in soil have been found to be influenced by the different types of phyllosilicate clays (Nguyen and Marschner, 2016; Singh et al., 2016) and soil clay contents (Roychand and Marschner, 2014; Hayakawa et al., 2018). Sites for OC sorption onto soil minerals are also provided by iron and aluminium hydrous-oxides; therefore, the presence of these hydrous-oxides in soils influence the mineral-OC associations. Several studies showed that the presence of oxalate-extractable and dithioniteextractable of iron and aluminium in soils increased the amounts and the strength of OC-mineral association (Oren and Chefetz, 2012; Saidy et al., 2013; Kutzner et al., 2018), thereby improved the stability of the mineral bound-OC against microbial decomposition (Hayakawa et al., 2018; Fujii et al., 2019; Singa et al., 2019). This suggests that the importance of phyllosilicate clays and hydrous-oxides of aluminium and iron in the increasing soil OC contents through soil OC stabil stabil

Coal fly-ash that resulted from coal combustion in power plants contains high amounts of oxides of aluminium, iron, calcium, and magnesium (Pandey and Singh, 2010; Ram and Masto, 2014). Thus, coal fly-ash is frequently added to soils for soil property improvement. Many studies show the improvement of soil pH, soil available phosphorus, micronutrient contents, and soil microbial activities following coal fly ash application (Nayak et al., 2015; He et al., 2017; Ribeiro et al., 2018; Schönegger et al., 2018). Many studies were conducted recently on the influence of phyllosilicate clays and iron-aluminium hydrous-oxides on the preservation of OC in soils, while only a few studies looked at the utilization of unused materials such as coal fly ash to improve the sorption of OC onto mineral surface for OC stabilization. The aim of this study was to examine the sorption of OC onto the RMS in response to coal fly ash application. For this aim, this study shows the influence of coal fly ash addition on (i) the changes in physical-chemical characteristics of the RMS, (ii) changes in the sorption isotherms derived from the Langmuir equation and (iii) desorption of OC bound to the surface of the RMS.

#### **Materials and Methods**

#### Sampling of soil and coal fly ash

The research site was located in the Kecamatan Satui, District of Tanah Bumbu, Province of South Kalimantan, Indonesia. The site is a surface mine of coal and was reclaimed by the application of topsoil, and then revegetated with albizia (*Albizia chinensis*). This research site has an annual rainfall in the range of 1157–4459 mm, with nearly 75% rainfall occurs in the period of March–July. The mean annual rainfall and temperature are 3001 mm and 27.5 °C, respectively. Mean minimum temperature is 22.7 °C occurring in June, while the mean maximum temperature is 31.9 °C occurring in November.

Two reclaimed mining soils experiencing different ages: Gatotkaca (reclaimed in 2014) and Sadewa (reclaimed in 1997) were chosen for this research. The soils were sampled from a depth of 0-30 cm using a cylindrical core (5 cm in diameter) at several different points. After cleaning for litter and plant roots, soil samples were placed on a rack in a closed room for airdrying, sieved to obtain soil samples with a size of < 2.0 mm, and kept in polyvinyl chloride (PVC) containers at 4 °C for soil characterization and incubation experiment. Coal fly ash was collected from the Coal Power Plant of Asam Asam, the District of Tanah Laut, Province of Kalimantan Selatan, Indonesia. Samples of coal fly ash were transferred to the laboratory, air-dried for several days, then sieved to obtain coal fly ash with a diameter of <2.0 mm prior to being used for the experiments. Coal fly ash properties for this research have been reported by Saidy et al. (2020).

#### Incubation experiment

An amount of air-dried soils ( $\approx 29$  g) was mixed homogeneously with coal ash fly corresponding to field application of 0, 20, 40, 60 and 80 Mg ha<sup>-1</sup> in PVC tubes ( $\emptyset$ =1.95 cm). The mixtures of coal fly ash-soils were compressed to obtain a thickness of 20 cm and a soil bulk density (BD) as determined in the field. Distilled water was then added carefully to the mixtures to obtain 70% water-filled pore space (WFPS), and then incubated at a constant temperature for 15 days. Addition of distilled water to the PVC tubes was conducted periodically to compensate for the loss of water through evaporation and to guarantee steady water contents during the incubation time. At the end of incubation, the soil mixtures were then sub-sampled for determining selected soil chemical properties.

#### Characterization of soils and coal fly ashamended soils

Soil texture of reclaimed-mining soils was measured using the sieving and sedimentation method (Gee and Bander, 1986), and BD of soils was determined using the cylindrical metal ring sampler (Blake and Hartge, 1986). The measurement of the organic C and total N contents in the soils was carried out using a LECO CNS2000 (LECO Corporation, MI, USA). Soil pH was measured using the electrode glass method (1:5 = mass: volume) (McLean, 1982). Measurement of total P in soils was carried out by soil digestion using 60% HClO<sub>4</sub>, then the amount of total P in the digested soils was quantified spectrophotometrically (Olsen and Sommers, 1982). Exchangeable cations of reclaimed-mining soils (Na, K, Ca and Mg) were obtained using 1.0 M NH<sub>4</sub>OAc at pH 7.0, and the concentration of exchangeable cations in the extract was measured using atomic absorption spectrophotometry (Shimadzu AA6300G). Cation exchangeable capacity (CEC) of soils was quantified using the 1.0 M NH4OAc method (Rhoades, 1982).

Selected soil chemical characteristics were measured at the end of the incubation experiment. Exchangeable Ca, Mg and CEC of coal fly ash-amended soils were quantified using the methods explained formerly. Extraction and determination of aluminium and iron by oxalate (Al<sub>0</sub> and Fe<sub>0</sub>) and dithionite (Fe<sub>D</sub>) solutions were conducted using the method described by Blakemore et al. (1987). Adsorption and desorption of nitrogen at 77 K using an autosorb apparatus (Nova 4200 Analyser, Boynton Beach, USA) was applied to coal fly ash-amended soils to quantify the specific surface areas (SSA).

#### Preparation of dissolved organic carbon

Dissolved OC was acquired by the extraction of an oven-dried albizia (*Albizia chinensis*) shoot residue by combining 1000 mL of distilled water to 100 g of ground albizia (<2.0 mm) in 2000 mL of beaker glass, then swirled slowly for 15 minutes. After settling for 48 h, the filtrate was

Journal of Degraded and Mining Lands Management

separated from residues using a 0.45  $\mu$ m cellulose membrane filter (Merck Chemicals and Life Science, Germany). This solution contains 17.8 g C L<sup>-1</sup> (determined using the wet digestion method (Heanes 1984)). Ten dissolved OC solutions ranging from 0 to 175 mg C L<sup>-1</sup> were made by diluting the filtrate of OC with a mixture solution of 1.4×10<sup>-4</sup> *M* K<sub>2</sub>SO<sub>4</sub>, 1 (2)10<sup>-4</sup> *M* CaCl<sub>2</sub>.2H<sub>2</sub>O and 1.7×10<sup>-4</sup> *M* NaCl, then the pH of the diluted OC solutions was corrected to 5.5 by HCl or NaOH addition.

#### Sorption and desorption experiments

The batch equilibrium method was employed to carry out the sorption experiments by adong of 30 mL of dissolved OC solution at pH 5.5 to 0.03 mg soils in centrifuge tubes. The mixture of dissolved OC-soils were stirred for 12 hours at room temperature, and the suspensions were centrifuged at 2000 g for 20 minutes, and the supernatants were filtered through 0.45-µm nyl syringe filters. The amounts of dissolved OC in the filtrate was quantified by the modified method of Walkley and Black (Heanes, 1984), and the amounts of sorbed dissolved OC onto soils was measured as differences between the concentration of OC in the initial and 5 mal solutions. The data of sorbed OC onto soils were then fitted to the Langmuir equation by the non-linear curve fitting method (de Levie, 2001).

Desorption experiments were conducted by exposing the soil-dissolved OC association with the greatest OC loading to 20 mL desorption solution, shaken for 12 hours at room temperature, centrifuged at 2000 g for 10 minutes, then a 0.45um nylon syringe filter was used to filter the supernatant. Desorption solution was a mixture solution of 1.4×10-4 M K2SO4, 1.4×10-4 M CaCl<sub>2</sub>.2H<sub>2</sub>O and 1.7×10<sup>-4</sup> M NaCl, and the pH of the desorption solution was corrected to 5.5 by HCl or NaOH addition. Prior shaking, 20 mL desorption solution was combined to the settled soil-dissolved OC associations, 4 ntrifuged at 2000 g for 10 minutes, decanted cautiously to remove OC that did not sorb to the soils. The filtrate was kept at 4 °C before the amounts of OC the desorption solution was quantified using by the modified method of Walkley and Black (Heanes, 1984). The amounts of desorbed OC were normalised to dried-weight of soils, and the % desorption was quantified as,

 $q_{\rm des}/q_{\rm sor} \ge 100\%$ ,

where  $q_{des}$  is  $\underline{q}_{e}$  quantity of desorbed OC (mg C g<sup>-1</sup>) and  $q_{sor}$  is the quantity of sorbed OC (mg C g<sup>-1</sup>) at the greatest OC loading (data from the sorption experiment).

#### Statistical analysis

The effect of treatments on the Langmuir parameters and the chemical properties of coal fly ash amended soils were tested by the analysis of variance (ANOVA). Prior to the ANOVA test, the Shapiro-Wilk and Bartlett tests were conducted to validate the normality and homogeneity of data, respectively. The least significant difference (LSD) test at P<0.05 was used to quantify differences in the effect of the treatments on the Langmuir parameters and the chemical properties of coal fly ash amended soils. The package of GenStat (Payne, 2008) was applied for all statistical analyses.

#### **Results and Discussion**

#### Properties of coal fly ash-amended soils

Gatotkaca soil had a higher clay content than Sadewa soil, so that the soil texture in Gatotkaca was clay, while Sadewa soil had a loam clay texture. Bulk density of Gatotkaca soil also had bulk density was slightly higher compared to that of Sadewa soil. However, the organic content of C and total N was higher in Sadewa soil than in Gatotkaca soil. Exchangeable cations and CEC in both soils were comparable (Table 1). Differences in soil physical and chemical characteristics between both soils were attributed to the difference in the duration of reclamation and revegetation. Sadewa soil had a longer duration of land reclamation and revegetation than Gatotkaca soil so that the contribution of biomass from the vegetation resulted in the improvement if soil properties in Sadewa soil. Several previous

studies have also shown improvements in the properties of reclaimed mining soils after revegetation and land reclamation. Yuan et al. (2018) reported decreasing soil BD after 30 years of reclamation and revegetation. Organic carbon, total nitrogen and total phosphorus increased with increasing reclamation period (Xie et al., 2017). Mukhopadhyay et al. (2014) found that based on the mine soil quality index (MSQI), it will require at least 17 years for the recovery of mining soils to have adequate nutritional and microbial properties such as soils that have not been mined. Regardless of coal fly ash application, Sadewa soil had higher exchangeable Ca and Mg contents, CEC, contents of Fe<sub>D</sub>, Al<sub>o</sub>, Fe<sub>o</sub> and SSA than Gatotkaca soil (Table 2). Coal fly ash application to both soils increased the contents of exchangeable Ca and Mg, FeD, FeO, and Alo, in which these increases were in line with the amounts of added coal fly ash (Table 2). Coal fly ash encompassed quite high amounts of Ca, Mg, Al and Fe (Saidy et al., 2020); thus, the addition of coal fly ash raised the amounts of exchangeable Ca and Mg, Fe<sub>D</sub>, Fe<sub>O</sub>, and Al<sub>O</sub> of the amended soils. Results of this study are in agreement with the previous studies that reported the improvement of soil chemical characteristics following coal fly ash application (Pandey and Singh, 2010; Riehl et al., 2010). Contrast to other soil chemical characteristics, CEC reduced when coal fly ash was applied to the soils (Table 2). This reduction may be attributed to decreasing the number of negative charges of soils through the electrostatic interactions between the negative charges of soils and positive charges of cations contained in the coal fly-ash.

Table 1. Characteristics of soil used in the experiment. Numbers in the parenthesis showed the standard deviation (n=3).

Soil Characteristics	Gatotkaca	Sadewa	
Texture			
Sand (%)	18.49 (3.45)	30.64 (6.87)	
Silt (%)	30.47 (9.34)	30.18 (8.34)	
Clay (%)	51.04 (7.43)	39.18 (4.32)	
pH (H <sub>2</sub> O)	3.03 (0.53)	4.32 (0.76)	
Bulk density (kg m <sup>-3</sup> )	1.54 (0.10)	1.42 (0.09)	
Organic C (g kg <sup>-1</sup> )	4.25 (0.98)	16.69 (2.67)	
N (g kg <sup>-1</sup> )	0.62 (0.04)	1.60 (0.09)	
P (g kg <sup>-1</sup> )	0.98 (0.06)	1.89 (0.08)	
Exchangeable Ca (cmol kg <sup>-1</sup> )	0.83 (0.02)	1.18 (0.09)	
Exchangeable Mg (cmol kg <sup>-1</sup> )	1.27 (0.06)	1.12 (0.09)	
Exchangeable K (cmol kg <sup>-1</sup> )	0.85 (0.05)	1.54 (0.12)	
Exchangeable Na (cmol kg <sup>-1</sup> )	0.23 (0.40)	0.34 (0.03)	
Exchangeable Al (cmol kg <sup>-1</sup> )	4.34 (0.21)	3.65 (0.43)	
CEC (cmol kg <sup>-1</sup> )	21.89 (1.23)	26.89 (2.12)	

Table 2. Characteristics of	f the tropical reclaimed-mining s	soils applied with	different amounts of coal fly-
ash. Numbers in p	parenthesis showed the standard	deviation (n=3).	

Amount of coal fly-ash (Mg ha <sup>-1</sup> )	Ca* (cmol kg <sup>-1</sup> )	Mg (cmol kg <sup>-1</sup> )	CEC (cmol kg <sup>-1</sup> )	Fер (g kg <sup>-1</sup> )	Feo (g kg <sup>-1</sup> )	Alo (g kg <sup>-1</sup> )	SSA (g kg <sup>-1</sup> )
Gatotkaca							
0	0.80 (0.10)	1.27 (0.03)	22.36 (0.55)	2.15 (0.19)	1.22 (0.20)	0.78 (0.12)	15.25 (0.99)
20	2.99 (0.07)	( )	19.29 (0.86)	( )	( )	1.70 (0.17)	
40	3.61 (0.08)	2.52 (0.12)	17.51 (0.25)	3.45 (0.07)	3.22 (0.05)	2.23 (0.11)	24.00 (0.39)
60	4.96 (0.13)	3.07 (0.18)	16.23 (0.22)	3.91 (0.06)	3.70 (0.16)	2.80 (0.22)	25.41 (1.09)
80	5.51 (0.03)	4.20 (0.14)	15.09 (0.81)	4.30 (0.23)	4.37 (0.17)	3.06 (0.07)	28.15 (1.44
Sadewa							
0	1.16 (0.14)	1.01 (0.22)	26.88 (1.10)	4.12 (0.14)	2.25 (0.09)	1.55 (0.33)	19.87 (1.35
20	3.44 (0.60)	3.03 (0.09)	23.17 (0.33)	5.32 (0.30)	3.71 (0.36)	2.48 (0.18)	26.22 (1.90
40	4.59 (0.08)	3.58 (0.12)	20.84 (0.47)	5.92 (0.08)	4.56 (0.22)	2.99 (0.12)	27.47 (1.12
60	6.06 (0.06)	4.53 (0.25)	18.73 (0.66)	6.12 (0.14)	5.19 (0.25)	3.35 (0.18)	30.24 (1.81
80	7.42 (0.51)	5.37 (0.59)	17.03 (0.24)	6.51 (0.29)	5.80 (0.17)	3.49 (0.22)	31.10 (2.05

\*Ca = exchangeable calcium; Mg = exchangeable magnesium; CEC = cation exchangeable capacity; Fe<sub>D</sub> = dithioniteextractable iron; Fe<sub>D</sub> = oxalate-extractable iron; Al<sub>D</sub> = oxalate-extractable alumnium; SSA = specific surface areas.

Results of our previous study showed that the coating of oxide-hydroxides of Fe and Al to phyllosilicate clays resulted in a reduction in CEC of the clays due to ionic bonding between negative charges of phyllosilicate clays and positive charges of oxide-hydroxides of Fe and Al (Saidy et al., 2013).

### Organic carbon sorption to reclaimed-mining soils with coal fly-ash addition

The sorption isotherms of dissolved OC to reclaimed-mining soils applied with the different amounts of coal fly-ash are displayed in Figure 1. All of these isotherms can be defined as type L isotherms, which could be modelled satisfactorily using the Langmuir equation (Figure 1), with  $r^2$ values were in the range of 0.97 to 0.99 (Table 3). Increases in the Qmax values of both Gatotkaca and Sadewa soils were observed with increasing the amounts of applied coal fly-ash (Table 3). Increasing these Qmax values may relate to increasing SSA of soils. The addition of 20-80 Mg ha-1 coal fly ash resulted in increases in SSA from 15 to 28 m<sup>2</sup> g<sup>-1</sup> and from 20 to 31 m<sup>2</sup> g<sup>-1</sup> for Gatotkaca and Sadewa soils, respectively (Table 2). Surface areas of soils, as measured by the adsorption of dinitrogen gas, could be used to estimate the external surface area of minerals that is possibly accessible for OC sorption. Relationship between SSA and the sorption of OC has been found in the previous studies. Saidy et al. (2013) reported that coating of clay minerals with iron oxide led to increases in the SSA, and eventually resulted in a higher OC sorption capacity than clay minerals without iron oxide coating.

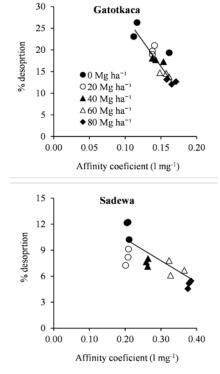


Figure 1. Sorption isotherms of dissolved OC onto two reclaimed-mining soils applied with different amounts of coal fly-ash. Symbols indicated experimental data a life the lines represented the Langmuir equation fitted to the experimental data.

Amount of fly-ash (Mg ha <sup>-1</sup> )	Q <sub>max</sub> (mg kg <sup>-1</sup> )	k (L mg <sup>-1</sup> )	r <sup>2</sup>
Gatotkaca			
0	1424.04 (38.42) a*)	0.130 (0.016)	0.99
20	1595.07 (13.96) b	0.139 (0.001)	0.97
40	2270.56 (12.81) c	0.145 (0.005)	0.99
60	2768.92 (10.37) d	0.156 (0.004)	0.99
80	3124.29 (9.30) e	0.165 (0.004)	0.99
Sadewa			
0	3452.77 (2.52) a	0.208 (0.002)	0.99
20	3645.23 (10.61) b	0.206 (0.003)	0.99
40	3820.36 (16.58) c	0.262 (0.002)	0.99
60	4031.32 (7.07) d	0.338 (0.014)	0.99
80	4216.99 (1.21) e	0.381 (0.005)	0.99

Table 3.	Parameters of the Langmuir equation fits to the sorption of dissolved OC onto two reclaimed-
	mining soils applied with different amounts of coal fly-ash. Numbers in parenthesis showed the
	standard deviation (n=3).

\*) Similar letters in each column indicated no statistical difference between treatments based on the LSD test at P < 0.05.

Significant positive relationships between SSA and the sorption of OC were reported in other studies (Kahle et al., 2004; Rakhsh et al., 2020). The higher SSA of soils observed with the larger amount of added fly-ash have been suggested to favour more adsorption sites provided by fly-ash for OC-soil interactions and thereby facilitate higher the OC sorption capacity.

Increasing  $Q_{max}$  values of soils with coal fly ash application may also be ascribed to increasing the contents of exchangeable Ca and Mg. Increasing exchangeable Ca and Mg with coal fly ash application (Table 2) was coincident with increasing  $Q_{max}$  values of amended soils (Table 3). Polyvalent cations such as Ca and Mg increase OC sorption onto soils through their function as bridging between negatively energies of soils and negatively charges of OC (Feng et al., 2005; Sowers et al., 2018).

Result of this result is in agreement with other studies (e.g. Mavi et al., 2012; Saidy et al., 2013; Singh et al., 2018) who observed increasing OC sorption onto soils through cation bridging with the presence of exchangeable Ca and Mg. Increasing contents of Feo, Feo and Alo due to coal fly ash application also contributes to increasing the Qmax values of reclaimed-mining soils. It is well documented that reactive sites provided by iron oxides (Feox) and aluminium oxides (Alox) and amorphous aluminosilicate phases control the amounts of OC sorption onto soils (Eusterhues et al., 2005). Kothawala et al. (2009) reported a positive and significant correlation between the amounts of Fe and Al oxides and the  $Q_{\text{max}}$  values observed for 52 soil samples. Removal of sesquioxides (Fe/Al oxides) from soil clay fractions by extraction resulted in lower OC sorption compared to those without sesquioxide removal (Singh et al., 2016). Under such the experimental settings, we observed that the application of 20-80 Mg coal fly-ash ha-1 to Gatotkaca soil led to 12-119% increases in the Qmax values, while the values increased only 6-22% in Sadewa soil (Table 3). More responsive Qmax values to coal fly ash application in Gatotkaca soil than in Sadewa soil may attribute to larger changes in the amounts of FeD, FeO, and Alo in Gatotkaca soil than in Sadewa soil. The amounts of Fe<sub>D</sub>, Fe<sub>O</sub>, and Al<sub>O</sub> in Gatotkaca soil increased 37-100%, 146-258%, and 119-294% with 20-80 Mg coal fly ash ha-1, respectively, while only 29-58%, 65-158%, and 59-125% increases in iron- and aluminium-oxides were observed in Sadewa soil (Table 3). Results of this research indicate the profound effect on iron- and aluminium-oxides on the sorption of OC onto soils.

### Desorption of organic carbon to soils with coal fly-ash application

Not all OC sorbed onto soils could be removed using a single extraction. Result of variance analysis revealed that the proportion of OC desorbable from Gatotkaca and Sadewa soils was substantially affected by the coal fly ash addition (P<0.05). The amounts of desorbable OC from both soils reduced with coal fly-ash addition, in which desorption of OC was higher in Gatotkaca soil compared to that in Sadewa soil (Table 4). Coal fly-ash application to Gatotkaca soil caused a reduction in desorbable OC from 23% to 13-20%, while reduction from 12% to 5-8% in the amount of desorbed OC was observed form Sadewa soil (Table 4). The amount of desorbed

OC (%) in the current study was lower than stated by Singh et al. (2016) who found that 6–55% of sorbed OC onto soil clay fractions varying in mineralogy was released by a single extraction. Kahle et al. (2004) found 17–50% OC desorption from different phyllosilicate clays and soil clays a petion. A similar result was also reported by Mikutta et al. (2007) who found 2-35% desorption of OC originally sorbed to pyrophyllite, goethite and vermiculite. However, results obtained in this study were in line with results a four previous study that reported only 6–14% desorption of OC originally sorbed to illite and smectite coated with oxy-hydroxides of iron (Saidy et al., 2013). The addition of coal fly ash improved the contents of  $Fe_D$ ,  $Fe_O$  and  $Al_O$  in soils (Table 2), which in turn affected the desorption of OC from soils. A smaller proportion of OC desorption was noticed a th larger coal fly ash application may attribute to the stronger OC-iron oxide associations (Kahle et al., 2004; Singh et al., 2016). Results of this study confirmed that strong chemosorptive bonding of OC-iron oxides controls the amounts of released OC originally sorbed onto iron oxides and soil samples (Kaiser and Guggenberger, 2000).

Table 4. Desorption of OC observed at the maximum sorption onto two reclaimed-mining soils applied with different amounts of coal fly ash. Numbers in parenthesis showed the standard deviation (n=3).

Amount of coal fly- ash (Mg ha <sup>-1</sup> )	Adsorption (mg kg <sup>-1</sup> )	Desorption (mg kg <sup>-1</sup> )	% desorption
Gatotkaca			
0	1335.31 (58.45)	243.96 (13.40)	22.91 (2.03) d*)
20	1581.50 (17.25)	227.04 (14.44)	19.90 (0.60) c
40	2103.91 (3.42)	238.87 (7.63)	17.68 (0.23) b
60	2605.39 (6.05)	213.50 (11.13)	13.47 (0.29) a
80	2977.87 (13.52)	197.36 (15.35)	12.64 (0.32) a
Sadewa			
0	3231.75 (7.26)	372.94 (21.50)	11.54 (0.66) c
20	3462.21 (13.22)	283.53 (18.39)	8.19 (0.55) b
40	3655.37 (13.48)	277.61 (9.09)	7.60 (0.27) b
60	3927.29 (9.19)	269.70 (20.36)	6.86 (0.50) b
80	4139.42 (16.76)	209.34 (11.67)	5.06 (0.27) a

\*) Similar letters indicated no statistical difference between treatments based on the LSD test at P<0.05.

The increasing affinity of OC sorbed to soils with coal fly ash application may also contribute to decreasing OC desorption. The affinity coefficient derived from the Langmuir equation had a negative and significant correlation with the proportion of dearbed OC (r = -0.87; P<0.01 for Gatotkaca soil, and r = -0.80; P<0.01 for Sadewa soil Figure 2). This result is in line with the concept that strong OC sorption onto the mineral surface led to the small proportion of OC desorption (Henrichs, 1995). Results of this study are also consistent with previous studies that found OC desorption decreased with increasing the affinite of OC derived from the Langmuir equation (Mikutta et al., 2007; Saidy et al., 2013).

#### Conclusion

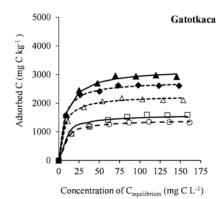
This study revealed that, under the experimental settings, coal fly ash application caused changes in the properties of reclaimed-mining soils.

Journal of Degraded and Mining Lands Management

Increasing the amounts of applied coal fly ash lead to increasing exchangeable magnesium, calcium, oxalate and dithionite extractable iron and aluminium and specific surface areas of reclaimed-mining soils. As a consequence, the maximum sorption capacity of reclaimed-mined soils for organic carbon sorption increased with coal fly ash application.

Results of this study demonstrate that the capability of reclaimed mining soils to adsorb organic carbon could be controlled by interactions with coal fly ash; which in turn multivalent cations and oxide hydrous iron and aluminium present in the coal fly ash seem to modify the sorption capacity of the soils. Not all organic carbon initial sorbed onto reclaimed-mining soils (5-23%) was freed using a single extraction step, suggesting strong sorption of organic carbon onto the mineral surfaces. Fly ash application reduced desorption of organic carbon, in which a higher amount of applied coal fly ash led to a

lower proportion of desorbable organic carbon from soil-coal fly ash association.



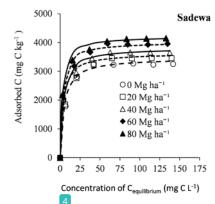


Figure 2. Relationship between the affinity coefficient (k) derived from the Langmuir equation and OC desorption of two reclaimedmining soils applied with different amount of coal fly-ash.

#### Acknowledgements

The authors acknowledged the Ministry of Education and Culture, the Republic of Indonesia for funding of this research through the Hibah Kompetensi 2017.

#### 1 References

- Adhikari, D., Dunham-Cheatham, S.M., Wordofa, D.N., Verburg, P., Poulson, S.R. and Yang, Y. 2019. Aerobic respiration of mineral-bound organic carbon in a soil. *Science of The Total Environment* 651: 1253-1260.
- Ahirwal, J. and Maiti, S.K. 2017. Assessment of carbon sequestration potential of revegetated coal mine overburden dumps: A chronosequence study from

dry tropical climate. Journal of Environmental Management 201: 369-377.

- Bento, L.R., Castro, A.J.R., Moreira, A.B., Ferreira, O.P., Bisinoti, M.C. and Melo, C.A. 2019. Release of nutrients and organic carbon in different soil types from hydrochar obtained using sugarcane bagasse and vinasse. *Geoderma* 334: 24-32.
- Blake, G.R. and Hartge, K.H. 1986. Bulk density. In: A. Klute (ed), Methods of Soil Analysis Part 1: Physical and Mineralogical Methods. American Society of Agronomy-Soil Science Society of America, Inc. Madision, WI., pp. 363-375.
- Blakemore, L.C., Searle, P.L. and Daly, B.K. 1987. Methods for Chemical Analysis of Soils. New Zealand Soil Bureau, Scientific Report 80, Department of Scientific and Industrial Research, Lower Hutt, New Zealand.
- de Levie, R. 2001. How to Use Excel in Analytical Chemistry and in General Scientific Data Analysis. Cambridge University Press, Cambridge, UK.
- Eusterhues, K., Rumpel, C. and Kögel-Knabner, I. 2005. Organo-mineral associations in sandy acid forest soils: Importance of specific surface area, iron oxides and micropores. *European Journal of Soil Science* 56: 753-763.
- Feng, X., Simpson, A.J. and Simpson, M.J. 2005. Chemical and mineralogical controls on humic acid sorption to clay mineral surfaces. Organic Geochemistry 36: 1553-1566.
- Feng, Y., Wang, J., Bai, Z. and Reading, L. 2019. Effects of surface coal mining and land reclamation on soil properties: A review. *Earth-Science Reviews* 191: 12-25.
- Fujii, K., Hayakawa, C., Inagaki, Y. and Ono, K. 2019. Sorption reduces the biodegradation rates of multivalent organic acids in volcanic soils rich in short-range order minerals. *Geoderma* 333: 188-199.
- Gee, G.W. and Bander, J.W. 1986. Particle size analysis. 2nd Edition ed. In: A. Klute (ed), Method of Soil Analysis Part 1. Physical and Mineralogical Methods. Agronomy Society of America and Soil Science Society of America. Madison, pp. 234-289.
- Giannetta, B., Zaccone, C., Plaza, C., Siebecker, M.G., Rovira, P., Vischetti, C. and Sparks, D.L. 2019. The role of Fe(III) in soil organic matter stabilization in two size fractions having opposite features. *Science* of The Total Environment 653: 667-674.
- Hayakawa, C., Fujii, K., Funakawa, S. and Kosaki, T. 2018. Effects of sorption on biodegradation of lowmolecular-weight organic acids in highly-weathered tropical soils. *Geoderma* 324: 109-118.
- He, H., Dong, Z., Peng, Q., Wang, X., Fan, C. and Zhang, X. 2017. Impacts of coal fly ash on plant growth and accumulation of essential nutrients and trace elements by alfalfa (Medicago sativa) grown in a loessial soil. *Journal of Environmental Management* 197: 428-439.
- Heanes, D. 1984. Determination of total organic-C in soils by an improved chromic acid digestion and spectrophotometric procedure. *Communications in Soil Science and Plant Analysis* 15: 1191-1213.
- Henrichs, S.M. 1995. Sedimentary organic matter preservation: an assessment and speculative

synthesis-a comment. Marine Chemistry 49: 127-136.

- Kahle, M., Kleber, M. and Jahn, R. 2004. Retention of dissolved organic matter by phyllosilicate and soil clay fractions in relation to mineral properties. *Organic Geochemistry* 35: 269-276.
- Kaiser, K. and Guggenberger, G. 2000. The role of DOM sorption to mineral surfaces in the preservation of organic matter in soils. Organic Geochemistry 31: 711-725.
- Kalbitz, K., Schwesig, D., Rethemeyer, J. and Matzner, E. 2005. Stabilization of dissolved organic matter by sorption to the mineral soil. *Soil Biology & Biochemistry* 37: 1319-1331.
- Kothawala, D.N., Moore, T.R. and Hendershot, W.H. 2009. Soil properties controlling the adsorption of dissolved organic carbon to mineral soils. *Soil Science Society of America Journal* 73: 1831-1842.
- Kumar, S., Singh, A.K. and Ghosh, P. 2018. Distribution of soil organic carbon and glomalin related soil protein in reclaimed coal mine-land chronosequence under tropical condition. *Science of The Total Environment* 625: 1341-1350.
- Kutzner, S., Schaffer, M., Licha, T., Worch, E. and Börnick, H. 2018. Sorption of cationic organic substances onto synthetic oxides: Evaluation of sorbent parameters as possible predictors. *Science* of The Total Environment 643: 632-639.
- Liu, X., Bai, Z., Zhou, W., Cao, Y. and Zhang, G. 2017. Changes in soil properties in the soil profile after mining and reclamation in an opencast coal mine on the Loess Plateau, China. *Ecological Engineering* 98: 228-239.
- Martz, M., Heil, J., Marschner, B. and Stumpe, B. 2019. Effects of soil organic carbon (SOC) content and accessibility in subsoils on the sorption processes of the model pollutants nonylphenol (4-n-NP) and perfluorooctanoic acid (PFOA). Science of The Total Environment 672: 162-173.
- Mavi, M.S., Sanderman, J., Chittleborough, D.J., Cox, J.W. and Marschner, P. 2012. Sorption of dissolved organic matter in salt-affected soils: Effect of salinity, sodicity and texture. *Science of The Total Environment* 435-436: 337-344.
- McLean, E.O. 1982. Soil pH and lime requirement. In: A.L. Page, D.R. Keeney (eds), Methods of Soil Analysis Part 2: Chemical and Biological Properties. Soil Science Society of America. Madison WI., pp. 199-224.
- Mikutta, R., Mikutta, C., Kalbitz, K., Scheel, T., Kaiser, K. and Jahn, R. 2007. Biodegradation of forest floor organic matter bound to minerals via different binding mechanisms. *Geochimica et Cosmochimica Acta* 71: 2569-2590.
- Mukhopadhyay, S., Maiti, S.K. and Masto, R. 2014. Development of mine soil quality index (MSQI) for evaluation of reclamation success: A chronosequence study. *Ecological Engineering* 71: 10-20.
- Nayak, A., Raja, R., Rao, K., Shukla, A., Mohanty, S., Shahid, M., Tripathi, R., Panda, B., Bhattacharyya, P. and Kumar, A. 2015. Effect of fly ash application on soil microbial response and heavy metal

accumulation in soil and rice plant. *Ecotoxicology* and environmental safety 114: 257-262.

- Nguyen, M.L., Goldfarb, J.L., Plante, A.F., Lau, B.L.T. and Hockaday, W.C. 2019. Sorption temperature and the stability of iron-bound soil organic matter. *Geoderma* 341: 93-99.
- Nguyen, T.T. and Marschner, P. 2016. Sorption of Water-Extractable Organic Carbon in Various Clay Subsoils: Effects of Soil Properties. *Pedosphere* 26: 55-61.
- Olsen, S.R. and Sommers, L.E. 1982. Phosphorus. Second Edition ed. In: A.L. Page, R.H. Miller, D.R. Keeney (eds), Methods of Soil Analysis. Part 2: Chemical and Microbiological Properties. American Society of Agronomy, Inc., and Soil Science Society of America, Inc. Madison, Wisconsin USA, pp. 403-430.
- Oren, A. and Chefetz, B. 2012. Successive sorption– desorption cycles of dissolved organic matter in mineral soil matrices. *Geoderma* 189-190: 108-115.
- Pandey, V.C. and Singh, N. 2010. Impact of fly ash incorporation in soil systems. Agriculture, Ecosystems & Environment 136: 16-27.
- Pardo, T., Clemente, R., Alvarenga, P. and Bernal, M.P. 2014. Efficiency of soil organic and inorganic amendments on the remediation of a contaminated mine soil: II. Biological and ecotoxicological evaluation. *Chemosphere* 107: 101-108.
- Payne, R. 2008. A Guide to Anova and Design in Genstat. VSN International, Hempstead, UK.
- Rakhsh, F., Golchin, A., Beheshti Al Agha, A. and Nelson, P.N. 2020. Mineralization of organic carbon and formation of microbial biomass in soil: Effects of clay content and composition and the mechanisms involved. *Soil Biology and Biochemistry* 151:108036.
- Ram, L.C. and Masto, R.E. 2014. Fly ash for soil amelioration: A review on the influence of ash blending with inorganic and organic amendments. *Earth-Science Reviews* 128: 52-74.
- Rhoades, J.D. 1982. Cation exchange capacity. 2nd Edition. ed. In: A.L. Page, R.H. Miller, D.R. Keeney (eds), Methods of Soil Analysis Part 2: Chemical and Microbiological Properties. American Society of Agronomy, Inc. Soil Science Society of America, Inc. Wisconsin, pp. 149-158.
- Ribeiro, J.P., Tarelho, L. and Gomes, A.P. 2018. Incorporation of biomass fly ash and biological sludge in the soil: effects along the soil profile and in the leachate water. *Journal of Soils and Sediments* 18: 2023-2031.
- Riehl, A., Elsass, F., Duplay, J., Huber, F. and Trautmann, M. 2010. Changes in soil properties in a fluvisol (calcaric) amended with coal fly ash. *Geoderma* 155: 67-74.
- Roychand, P. and Marschner, P. 2014. Respiration and Sorption of Water-Extractable Organic Carbon as Affected by Addition of Ca<sup>2+</sup>, Isolated Clay or Clay-Rich Subsoil to Sand. *Pedosphere* 24: 98-106.
- Saidy, A., Smernik, R., Baldock, J., Kaiser, K. and Sanderman, J. 2015. Microbial degradation of organic carbon sorbed to phyllosilicate clays with and without hydrous iron oxide coating. *European Journal of Soil Science* 66: 83-94.

- Saidy, A., Smernik, R., Baldock, J.A., Kaiser, K. and Sanderman, J. 2013. The sorption of organic carbon onto differing clay minerals in the presence and absence of hydrous iron oxide. *Geoderma* 209: 15-21.
- Saidy, A.R., Hayati, A. and Septiana, M. 2020. Different Effects of Ash Application on the Carbon Mineralization and Microbial Biomass Carbon of Reclaimed Mining Soils. *Journal of Soil Science* and Plant Nutrition 10: 1001-1012.
- Schönegger, D., Gómez-Brandón, M., Mazzier, T., Insam, H., Hermanns, R., Leijenhorst, E., Bardelli, T. and Fernández-Delgado Juárez, M. 2018. Phosphorus fertilising potential of fly ash and effects on soil microbiota and crop. *Resources*, *Conservation and Recycling* 134: 262-270.
- Shrestha, R.K. and Lal, R. 2011. Changes in physical and chemical properties of soil after surface mining and reclamation. *Geoderma* 161: 168-176.
- Singh, M., Sarkar, B., Biswas, B., Churchman, J. and Bolan, N.S. 2016. Adsorption-desorption behavior of dissolved organic carbon by soil clay fractions of varying mineralogy. *Geoderma* 280: 47-56.
- Singh, M., Sarkar, B., Bolan, N.S., Ok, Y.S. and Churchman, G.J. 2019. Decomposition of soil organic matter as affected by clay types, pedogenic oxides and plant residue addition rates. *Journal of Hazardous Materials* 374: 11-19.
- Singh, M., Sarkar, B., Sarkar, S., Churchman, J., Bolan, N., Mandal, S., Menon, M., Purakayastha, T.J. and Beerling, D.J. 2018. Stabilization of Soil Organic Carbon as Influenced by Clay Mineralogy. *Advances in Agronomy* 148: 33-84.
- Sleutel, S., Abdul Kader, M., Ara Begum, S. and De Neve, S. 2010. Soil-organic-matter stability in sandy cropland soils is related to land-use history. *Journal of Plant Nutrition and Soil Science* 173: 19-29.

- Sowers, T.D., Stuckey, J.W. and Sparks, D.L. 2018. The synergistic effect of calcium on organic carbon sequestration to ferrihydrite. *Geochemical Transactions* 19: 4.
- Tripathi, N., Singh, R.S. and Hills, C.D. 2016. Soil carbon development in rejuvenated Indian coal mine spoil. *Ecological Engineering* 90: 482-490.
- Ussiri, D., Lal, R. and Jacinthe, P. 2006. Soil properties and carbon sequestration of afforested pastures in reclaimed minesoils of Ohio. *Soil Science Society of America Journal* 70: 1797-1806.
- Verbeeck, M., Warrinnier, R., Gustafsson, J.P., Thiry, Y. and Smolders, E. 2019. Soil organic matter increases antimonate mobility in soil: An Sb(OH)6 sorption and modelling study. *Applied Geochemistry* 104: 33-41.
- Xie, X., Pu, L., Wang, Q., Zhu, M., Xu, Y. and Zhang, M. 2017. Response of soil physicochemical properties and enzyme activities to long-term reclamation of coastal saline soil, Eastern China. *Science of The Total Environment* 607-608: 1419-1427.
- Yuan, Y., Zhao, Z., Li, X., Wang, Y. and Bai, Z. 2018. Characteristics of labile organic carbon fractions in reclaimed mine soils: Evidence from three reclaimed forests in the Pingshuo opencast coal mine, China. *Science of The Total Environment* 613-614: 1196-1206.
- Yuan, Y., Zhao, Z., Zhang, P., Chen, L., Hu, T., Niu, S. and Bai, Z. 2017. Soil organic carbon and nitrogen pools in reclaimed mine soils under forest and cropland ecosystems in the Loess Plateau, China. *Ecological Engineering* 102: 137-144.
- Zhang, Z. and Wang, J. and Li, B. 2019. Determining the influence factors of soil organic carbon stock in opencast coal-mine dumps based on complex network theory. *Catena* 173: 433-444.

ORIGINALITY REPORT

SIMIL	9% ARITY INDEX	<b>17%</b> INTERNET SOURCES	12% PUBLICATIONS	<b>%</b> STUDENT PAPERS
PRIMA	RY SOURCES			
1	<b>jdmlm.u</b> Internet Sourc			13%
2	eprints.	ulm.ac.id		2%
3	repo-do	sen.ulm.ac.id		2%
4	J. Sande onto dif and abs	dy, R.J. Smernik, rman. "The sorp fering clay mine ence of hydrous ma, 2013	otion of organ erals in the pre	ic carbon

Exclude quotes On Exclude bibliography Off Exclude matches < 2%