

## **ORIGINAL RESEARCH**

**Open Access** 

# The effect of wet-salting preservation method on the physicochemical and microbial quality of *Dasyatis* sp.

Novianti Adi Rohmanna<sup>1\*</sup>, Zuliyan Agus Nur Muchlis Majid<sup>2</sup>, Syifa' Rabbani<sup>3</sup>, Sri Kumalaningsih<sup>3</sup>, Sucipto<sup>3</sup>

<sup>2)</sup> Department of Plantation Crop Cultivation, Politeknik Hasnur, South Kalimantan, Indonesia

<sup>3)</sup> Department of Agro-industrial Technology, Faculty of Agricultural Technology, Universitas Brawijaya, Malang, Indonesia

KEYWORDS	ABSTRACT
Dasyatis sp.	Microbial <i>Dasyatis</i> sp. (stingray fish) was a popular fish in Indonesia. Commonly,
Microbial quality	this fish is processed into smoked fish and perishable products. Therefore, it needs a
Physicochemical	preservation method through the handling process. Wet salting was considered as an efficient and inexpensive preservation method. This study aimed to determine the
Wet-salting method	effect of brine concentration on the physicochemical and microbial quality of <i>Dasyatis</i> sp. The research used a Completely Randomized Design with factor of brine concentration (i.e. 10%, 20% and 30%). The statistical analysis consists of variance analysis (ANOVA) and followed by LSD or DMRT test ( $\alpha$ =5%). The fish sample was soaked in brine solution at different concentrations for one hour. Total crude protein, physicochemical (total volatile basic nitrogen/TVB-N, tri-methyl amine/TMA, and pH), and (total plate count/TPC) were analyzed. The results showed that the brine concentration effect of physicochemical and microbiological of <i>Dasyatis</i> sp (p<0.05). The best treatment was obtained at the application of 10% brine concentration, which had physicochemical parameters as follows: 6.92 pH, 6.110 mgN/100g TVB-N, 5.520 mgN/100g TMA, 16.78 % protein, and 0.537x10 <sup>5</sup> CFU/ml TPC.

### Introduction

Fish is a food source that has a high protein content. Dasyatis sp. (local: stingrays fish) contains 16.86% protein (Sulistijowati et al., 2018) and is the most likely fish product by a local community. However, Dasyatis sp. is a perishable product (Gassem, 2019; Idakwo et al., 2016) and has a short shelf life (Masniyom, 2011). Several bacteria colony found in the skin and stinger of Dasyatis sp. such as Oceanimonas sp. and Sediminibacterium sp. (Silva et al., 2020). It was the cause of fish quality degeneration. Oceanimonas sp. produces enzymes that catalyze urea hydrolysis into ammonia (Yeganeh et al., 2015). Therefore, Dasyatis sp. needs further handling, such as food preservation.

Food preservation has a role in improving food quality and shelf life (Amit et al., 2017). Several methods of preserving food, mainly fish products, are curing, salting, drying, and chilling

(Ahmed et al., 2018). The processing of Dasyatis sp. product is still limited to the curing process. The salting method becomes a potential candidate to be developed as a pre-treatment before the curing process. According to Bakhiet and Khogalie (2012) and Albarracin et al. (2011), the salting process before the curing process can reduce water activity, thereby inhibiting microbial growth (Solomon et al., 2017). The salting method is one of the traditional preserving fish used for long period (Bakhiet and Khogalie, 2012; Immaculate et al., 2016) and consists of wetsalting and dry-salting methods (Thorarinsdottir et al., 2011). The wet salting method is an efficient and inexpensive preservation method and one of the most preferred in food industries.

wet-salting In the method, brine concentration (Ahmed et al., 2018) and the duration salting process (Bellagha et al., 2007) affect the product quality.

<sup>&</sup>lt;sup>1)</sup>Department of Agro-industrial Technology, Faculty of Agriculture, Universitas Lambung Mangkurat, South Kalimantan, Indonesia

Parameter	Analysis Result	References
Protein (%)	19.20	16.86**
TVB-N (mgN/100g)	4.52	<30**
TMA (mgN/100g)	4.89	<15*
pH	6.78	<8**
TPC $(10^5 \text{ CFU/ml})$	2.4	<5*

**Table 1.** Chemical analysis of fresh *Dasyatis* sp.

Source: \*SNI (Indonesian National Standart)

\*\*Santoso et al., 2007

The effect of the duration salting process on the quality of Dasyatis sp. has been evaluated previously. According to Majid et al. (2020), Dasyatis sp. preservation with a wet-salting process method for one hour in 10% brine have significant total volatile basic nitrogen (TVB-N), tri-methyl amine (TMA), total plate count (TPC), pH, and protein values of 6.11 mgN/100g; 5.52 mgN/100g; 0.537 x10<sup>5</sup> CFU/mL; 6.93 and 16.78% respectively. However, this study did not evaluate the effect of brine concentration on the quality of Dasyatis sp. Therefore, this study aimed to analyze the effect of brine concentration on the physicochemical and microbial quality of Dasyatis sp.

#### **Research Methods**

#### Sample Preparation

1.6 kg of *Dasyatis* sp. was chopped into small pieces with length  $15\pm2$  cm, wide  $10\pm2$  cm, and weight  $250\pm20$  g. The samples were frozen and then transported to the Bioindustry Laboratory within a cooler box. Afterward, the sample was washed with water before being used.

## Salting Process

The wet salting method adopted SNI 2721.3:2009 (Indonesian National Standard) and Immaculate et al. (2016). 6-10% of brine concentration will prevent spoilage bacteria's action. In this study, the fish was soaked in 10, 20, and 30% of brine solution for one hour. After salting, the wet salted fishes were towel-dried, and excess salt was eliminated in dry salted fishes before analysis. Protein content, pH, TVB-N, TMA, and TPC were analyzed in triplicates.

## **Protein Content Analysis**

The total crude protein of *Dasyatis* sp. was analyzed by the Kjeldahl method (AOAC, 1999) 0.5 mL tablet Kjeldahl and 15 mL  $H_2SO_4$  (Merck) were added to 2 g dry samples. The sample was then destructed for one hour. 25 mL distilled water, and 40% NaOH solution (Sigma Aldrich) were added to the sample until it turned brown. After that, the sample was distilled, and 20 mL,  $H_3BO_3$  3% (Sigma Aldrich), and PP indicator (Sigma Aldrich) were added. The sample was titrated by HCl 0.1 N (Sigma Aldrich) until it turned pink.

## Physicochemical Analysis

10 g samples of *Dasyatis sp.* were homogenized in sterile blenders with 90 mL distilled water. The pH value was measured using a pH meter (pHTestr 30 Eutech) (Binici and Kurt, 2017). Total volatile basic nitrogen (TVB-N) was determined on steam distillation using the Kjeldahl distillation apparatus and titration. Trimethyl amine (TMA) was determined by the Conway micro diffusion method (Cobb et al., 1973).

## Microbiological Analysis

Plate count agar (PCA, Merck) was used to obtain the total plate count (TPC). 10 g samples of *Dasyatis* sp. were homogenized in sterile blenders with 90 mL 0.1% peptone water (Merck). The homogenates were serially diluted in the same diluent. 1 mL was taken from the prepared dilutions, and four parallel inoculations were performed using the pour plate method. Plates were incubated on an incubator (Vision VS1203P3L) for 48 hours at  $35 \pm 1$  °C (Binici and Kurt, 2017), and the number of viable microorganisms was counted and expressed as colony-forming units per gram (log 10 CFU/g).

## Statistical Analysis

Statistical analysis was performed using SPSS 26.0. The design of the experiment was a Completely Randomized Design. The difference in the means between the groups was analyzed using the LSD test. Duncan's multiple range tests were applied to make multiple means comparison with p-value < 0.05.

#### **Results and Discussion**

 Table 1 shows the chemical analysis of fresh

 Dasyatis sp. It indicates that the parameters tested

are in close agreement with previous studies. According to some studies, the limit acceptable of protein content, TMA, TVB-N, pH, and TPC in fresh stingray fish was 16.86%, < 15 mgN/100 g,

< 30 mgN/100 g, < 8, and <  $5 \times 10^5$  CFU/ml, respectively. Analysis result of this study shows the parameter on chemical analysis of fresh *Dasyatis* sp. acceptable.

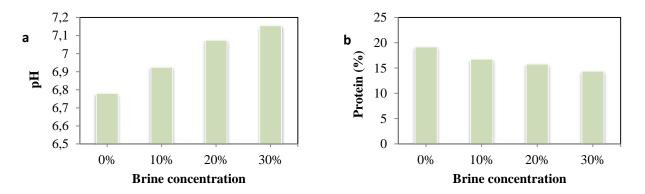


Figure 1. Physicochemical analysis results: (a) pH and (b) Protein

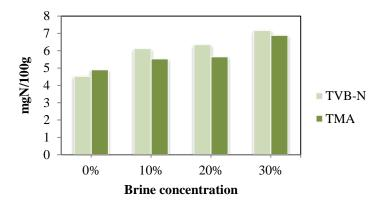


Figure 2. Physicochemical analysis results: TMA and TVB-N

The result of this study showed that brine affects physicochemical concentration (pH. protein, TVB-N, and TMA) and total microbial (TPC) (p < 0.05). Figure 1a shows the result of the pH analysis. The addition of 30%, 20%, and 10% brine concentrations to pH were 7.155, 7.075, and 6.925, respectively. The pH value after salting performance increases, and it is acceptable. According to Kayim and Can (2010), the pH values of fresh fish are neutral (7.00). The increase of pH value after the fish dies is caused by amino acids dissociation in the presence of salt (Mueda, 2015). A previous study by Immaculate et al. (2016) showed that the increasing pH value is caused by the decomposition of nitrogenous compounds and the autolysis process. The Asian Food handling newsletter reported that the pH of 7.35 is an acceptable upper limit.

Figure 1b shows the protein analysis results. The total protein content after salting indicates a gradual reduction parallel to increasing the brine concentration. The presence of salt to fish has effect on the protein loss, mainly in the wet salting process. It can be influenced by some factor such as the type of fish, the length of time for salting, and salt concentration (Binici and Kaya, 2017). According to Pourashouri et al. (2015) and Latifa et al. (2014), the protein in salted fish was lower than that of the fresh fish. The fish protein is breakdown into amino acids and peptides during storage, thus affecting the protein losses (Lee et al., 2018). According to Mukit et al. (2016), a decrease of protein from  $18.29 \pm 0.62\%$  to  $17.52 \pm$ 0.40 was due to various factors, including protein denaturation throughout the salting process, protein dissolved (Ahmed et al., 2018), and the presence of salting-out (Oliyaei et al., 2019). The presence of salt can affect protein losses (Duong-Ly and Gabelli, 2014); at approximately of 1-5% (Bate-smith and Bendall, 1956).

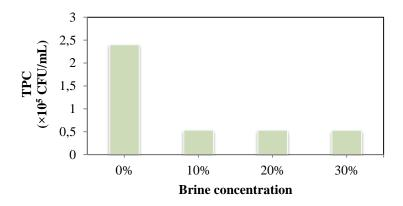


Figure 3. Microbiological analysis results

TVB-N and TMA values in this research increase continuously with salt concentration (Figure 2). This is not in agreement with the study of Besas and Dizon (2016) and Immaculate et al. (2016). In this research, increasing brine concentration causes an increase in the TVB-N and TMA values. The formation of TMA and TVB-N are influenced by various factors, including bacterial growth, fish species, processing methods, and storage conditions (Immaculate et al., 2016).

The content of lipoprotein compounds in the matrix fish is disrupted through enzymatic activity. This has effect on increasing the value of TMAO, which also causes an increase in the value of TVB-N and TMA. The activity of spoilage bacteria and enzymatic activity is known to increase TVB-N and TMA value (Singapurwa et al., 2017).

Figure 3 shows the result of TPC analysis on Dasyatis sp. The findings show that fresh Dasyatis sp. had TPC  $(2.4 \times 10^5 \text{ CFU/mL})$  higher than Dasyatis sp at 10%, 20%, and 30% brine concentrations  $(0.537 \times 10^5 \text{ CFU/mL}, 0.534 \times 10^5 \text{ CFU/mL})$ CFU/mL, and  $0.532 \times 10^5$  CFU/mL respectively). The salting method on Dayastis sp. was found to effectively inhibiting microorganisms' growth. The osmotic pressure on the salting method can transport water on microbial cells. This affects microbial destruction. This is supported by Immaculate et al. (2016) that high brine concentration can inhibit spoilage microorganisms' growth.

#### Conclusion

The physicochemical and total microbial of *Dasyatis* sp was significantly changed during the salting process. It was possibly affected brine concentration and salting duration. The brine concentration of 10% was the most reliable

alternative compared to that of at concentration 20% and 30%. The addition of 10% salt concentration found to be more effective to decrease microbes  $0.5327x \ 10^5$  CFU/mL with16.78% protein content, 6.110 mgN/100g TVB-N, 5.520 mgN/100g TMA, and 6.92 pH.

#### References

- Ahmed, E. O., Ali, M. E., El hag., G. A., and Aziz A. A. A. (2018) 'Effect of different salt concentrations level on chemical composition of wet-salted fermented product (fessiekh)', *International Journal of Fisheries and Aquatic Studies*, 6(2), pp. 280–284
- Albarracín, W., Sánchez, I. C., Grau, R., and Barat, J. M. (2011) 'Salt in food processing; usage and reduction: a review', *International Journal of Food Science & Technology*, 46 (7), pp. 1329– 1336
- Amit, S. K., Uddin, M. M., Rahman, R., Islam, S. M. R., and Khan, M. S (2017) 'A review on Mechanisms and commercial aspects of food preservation and processing' *Agriculture and Food Security*, 6(51), pp. 1-22
- AOAC. (1999) Official Methods of Analysis of AOAC International. 16<sup>th</sup> Ed. Volume 1. USA: AOAC International.
- Bakhiet, H. H. A., and Khogalie, F. A. E. (2012) 'Effect of different salt concentrations on chemical composition of the fish hydrocynus spp.', *Online Journal of Animal and Feed Research*, 1(6), pp. 461–464
- Bate-Smith, E. C., and Bendall, J. R. (1956) 'Changes in muscle after death', *British Medical Bulletin*, 12 (3), pp. 230-235
- Bellagha, S. A., Sahli, A., Farhat, N. Kechaou, and Glenza A. (2007) 'Studies on salting and drying of sardine (*Sardinella aurita*): Experimental kinetics and modeling', *Journal Food Engineering*, 78, pp. 947-952
- Besas, J. R., and Dizon, E. I. (2012) 'Influence of salt concentration on histamine formation in fermented tuna Viscera (*Dayok*)', *Food and*

Nutrition Science, 3, pp. 201–206

- Binici, A., and Kaya, G. K. (2017) 'Effect of brine and dry salting methods on the physicochemical and microbial quality of chub (*Squalius cephalus* Linnaeus, 1758)', *Food Science and Technology*, 38, pp. 66–70
- Cobb, B. F., Aoaniz, I., and Thompson, C. A. (1973)
  'Biochemical and microbial studies on shrimp: Volatile nitrogen and amino nitrogen analysis', *Journal of Food Science*, 38, pp. 431-435
- Duong-Ly, K. C., and Gabelli, S. B. (2014) 'Salting out of proteins using ammonium sulfate precipitation', *Methods in Enzymology*, 541, pp: 85-94
- Gassem, M. A. (2019) 'Microbiological and chemical quality of a traditional salted-fermented fish (Hout-Kasef) product of Jazan Region, Saudi Arabia', *Saudi Journal of Biological Sciences*, 26(1), pp. 137–140
- Idakwo, P. Y., Negbaenebor, C. A., Badau, M. H., and Gbenyi, D. I. (2016) 'Total volatile base nitrogen (TVBN) and trimethylamine (TMA) content of "Bunyi youri" as influenced by the addition of glucose and clove during storage', *International Journal of Biotechnology and Food Science*, 4(5), pp. 81–85
- Immaculate J. K., Prakash, S., and Patterson, J. (2016) 'Wet and dry salting processing of double spotted queen fish *Scomberoides lysan* (Forsskål, 1775)', *International Journal of Fisheries and Aquatic Studies*, 4(3), pp. 330–338
- Latifa, G. A., Chakraborty, S. C., Begüm, M., Nahid, M. N., and Farid, F. B. (2014) 'Nutritional quality analysis of bangladeshi fish species, *M. tengra* (Hamilton-Buchanan, 1822) preserved with different salt curing methods in laboratory condition', *American Journal of Food and Nurition*, 2(6), pp. 100-107
- Lee, H., Kim, M. S., Lee, W., and Cho, B. (2018) 'Determination of the total volatile basic nitrogen (TVB-N) content in pork meat using hyperspectral fluorescence imaging', *Sensors and Actuators B*, 259, pp. 532-539
- Kayim, M., and Can, E. (2010) 'The pH and total fat values of fish meat in different iced storage period', *Asian Journal of Animal and Veterinary Advances.* 5 (5), pp. 346-348
- Majid, Z., Rohmanna, N., and Robbani, S. (2020) 'Effect of brine time on quality of wet-salted fish', *Tropical Wetland Journal*, 6(1), pp. 05-09
- Masniyom, P. (2011) 'Deterioration and shelf-life extension of fish and fishery products by modified atmosphere packaging', *Songklanakarin Journal of Science and Technology*, 33(2), pp:181-192
- Mueda, R. T. (2015) 'Physico-chemical and color characteristics of salt-fermented fish sauce from anchovy *Stolephorus commersonii*', *International Journal of the Bioflux Society*, 8(4), pp. 565-572
- Mukit, S. S., Hoque, M. S., Roy S., Rahman, M. B.,

and Chakma, S. (2016) 'Effects of different types and concentrations of salt on the quality aspects of salted hilsa (*Tenualosa ilisha*)', *International Journal of Innovative Research*, 1(1), pp. 30–39

- Oliyaei, N., Moosavi-Nasab, M., and Ghorbani, M. (2019) 'Effect of salt and alkaline on the physicochemical properties of the protein isolates extracted from lanternfish (*Benthosema pterotum*)', *Iranian Journal of Fisheries Sciences*, 18(2), pp. 371–385
- Pourashouri, P., Yeganeh, S., and Shabanpour, B. (2015) 'Chemical and microbiological changes of salted caspian kutum (*Rutilus frisii kutum*) roe', *Iranian Journal of Fisheries Sciences*, 14(1), pp. 176-187
- Santoso, J., Yasin, A. W. N., and Santoso. (2007) 'Perubahan sifat fisiko-kimia daging lumat ikan cucut dan pari akibat pengaruh pengkomposisian dan penyimpanan dingin (The effect of composition and chill storage on physicochemical properties change leaching of shark and stingray mince)', Jurnal Perikanan dan Kelautan, 12 (1), pp. 1–7 [in Indonesian]
- Silva, F. G., Santos, H. F., Assis Leite, D. C., Lutfi, D. S., Vianna, M., and Rosado, A. S. (2020) 'Skin and stinger bacterial communities in two critically endangered rays from the South Atlantic in natural and aquarium settings', *MicrobiologyOpen*, 9(12), pp. 1-16
- Singapurwa, N. M. A. S., Sudiarta, I. W., Semariyani, A. A. M., and Kant, M. L. (2017) 'The type of fish and storage time to the characteristics of *pedetan* in Jembrana Bali', *Sustainable Environment Agricultural Science*, 1(1), pp. 12– 18
- Solomon, O., Kingsley, A., and Anosike, S. (2017) 'Effects of salts on preservation and metabolic activities of fish and meat microflora', *Journal of Industrial Research and Technology*. 6 (1), pp. 90-102
- Sulistijowati, R., Harmin, R. M., and Djon, H. (2018) 'Chemical quality of dried stingray (*Dasyatis* sp.) marinated with belimbing wuluh (*Averrhoa* blimbi L.)', International Journal of Innovative Science and Research Technology, 3(8), pp. 562-569
- Thorarinsdottir, K. A., Arason, S., Sigurgisladottir, S., Valsdottir, T., and Tornberg, E. (2011) 'Effects of different pre-salting methods on protein aggregation during heavy salting of cod fillets', *Food Chemistry*, 124(1), pp. 7–14
- Yeganeh, L. P., Azarbaijani, R., Mousavi, H., Fazeli, S. A. S., Amoozgar, M. A., and Salekdeh, G. H. (2015) 'Genome-wide analysis of *Oceanimonas* sp. GK1 isolated from Gavkhouni Wetland (Iran) demonstrates presence of genes for virulence and pathogenicity', *Cell Journal*, 17 (3), pp. 451–60