This site uses cookies. By continuing to use this site you agree to our use of cookies. To find out more, see our Privacy and Cookies policy.



## Table of contents

#### Volume 980

#### 2020

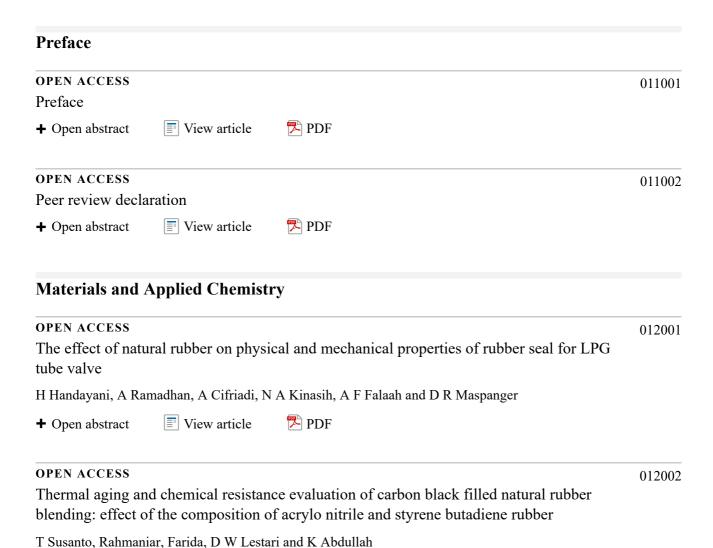
◆ Previous issue Next issue ▶

1st International Conference on Science and Technology for Sustainable Industry (ICSTSI 2020) 6-7 August 2020, Banjarbaru, Indonesia

Accepted papers received: 04 November 2020

Published online: 31 December 2020

Open all abstracts



View article

🄁 PDF

+ Open abstract

	_	characteristics and physic-mechanical properties  Marlina, M Purbaya, M Chalid and A Hasan	
+ Open abstract	View article	PDF	
OPEN ACCESS  Failure analysis o	of aluminum allove	casting in four-wheels vehicle rims	012004
Surasno and B Tjah	_	custing in rour wheels vehicle rims	
+ Open abstract	View article	PDF	
OPEN ACCESS			012005
Current developm (as a photocatalys		d challenges of biological synthesis of nanoparticle	
L Agustina, S Supri	hatin, M Romli and P	Suryadarma	
+ Open abstract	View article	PDF	
OPEN ACCESS Synthesis and chananoparticle bioc		nine-functionalized sugarcane bagasse fiber magnetic	012006
R Juwita, C Irawan,	, R Jelita and I F Nata		
+ Open abstract	View article	₱ PDF	
OPEN ACCESS Preparation of ma	•	e biocomposites using rice husk and sugarcane	012007
Y S Dewi, H Wijay	anti, R A Lestari and l	I F Nata	
+ Open abstract	View article	PDF	
OPEN ACCESS  Molecular dynam recovery applicat		anocellulose-oil-water interaction in enhanced oil	012008
M Ledyastuti and J	Jason		
+ Open abstract	View article	PDF	
		lin by intercalation and exfoliation method	012009
I D G P Prabawa, R	Y Lestari, S Hamdi a		
+ Open abstract	View article	PDF	
OPEN ACCESS			012010

The development of indonesian local clay as a lightweight expanded clay aggregate (LECA) for organic growing medium

Subari, Hernawan, K Wahyudi, I Rosmayanti and Nurhidayati

+ Open abstract

View article

🔁 PDF

OPEN ACCESS 012011

The Effect of TiO<sub>2</sub> additives on the antibacterial properties (*Escherichia coli* and *Staphylococcus aureus*) of glaze on ceramic tiles

E Maryani, N S Nurjanah, E P Hadisantoso and R B Wijayanti

+ Open abstract

View article

**PDF** 

OPEN ACCESS 012012

The effect of solvent in the hydrogenation of lauric acid to lauryl alcohol using Ru-Fe/TiO<sub>2</sub> catalyst

Ibrahim, M Riski and Rodiansono

+ Open abstract

View article

PDF

OPEN ACCESS 012013

Selective hydrogenation of levulinic acid to  $\gamma$ -valerolactone using bimetallic Pd-Fe catalyst supported on titanium oxide

A P Damayanti, H P Dewi, Ibrahim and Rodiansono

+ Open abstract

View article

🔁 PDF

OPEN ACCESS 012014

Synthesis and characterization of magnetic adsorbent based on Fe<sub>2</sub>O<sub>3</sub>-fly ash from Pulang Pisau's power plant of Central Kalimantan

D A P Wardani, L Rosmainar, R M Iqbal and S N Simarmata

+ Open abstract

View article

PDF

OPEN ACCESS 012015

The identification of the components, molecular structures and quality of stamp ink from gambier extract

S Silfia, S Sofyan, F Failisnur and G Yeni

+ Open abstract

View article

🔁 PDF

OPEN ACCESS 012016

Properties of cellulose and modified cellulose-alginate for rifampicin drug delivery

R J D Arianto and Sunardi

+ Open abstract

View article

🔁 PDF

OPEN ACCESS 012017

Sodium alginate-chitosan nanocomposite as a novel carrier agent for cinnamaldehyde: characterisation and release studies

**OPEN ACCESS** 

Improving aluminum strength with chemical modification based on titanium and boron elements

E Rahman, R Kumar, V Monandes and R Yadi

+ Open abstract

#### Wood and Non Wood Forest Products Technology

**OPEN ACCESS** 012023

Redistillation of wood vinegar from peat swamp species

R S Wahyuningtyas

5/1/2021

+ Open abstract

OPEN ACCESS

+ Open abstract

**OPEN ACCESS** 

+ Open abstract

**OPEN ACCESS** 

+ Open abstract

**OPEN ACCESS** 

+ Open abstract

batik cloth

View article 🔼 PDF + Open abstract

**OPEN ACCESS** 012024

4/14

Redistillation and characterization of liquid smoke from ulin wood (Eusideroxylon zwageri Teijsm. & Binn.) and its ability as a chitosan solvent

A B Junaidi, A Nursyifa and Abdullah

#### Food, Cosmetics and Medicines

5/1/2021

aureus

review

OPEN ACCESS

E M Satmalawati, Y Pranoto, D W Marseno and Y Marsono

View article 🔼 PDF + Open abstract

**OPEN ACCESS** 012031

Morphological, thermal, and pasting properties of cocoyam (*Xanthosoma sagittofolium*) starch from three locations in Mollucas Islands

C G C Lopulalan, Y	Pranoto, Y Marsono	and D W Marseno	
<b>+</b> Open abstract	View article	PDF	
~ ~	•	ns fermented with <i>Lactobacillus plantarum</i> HL-15 in ggeran, Yogyakarta	012032
T Marwati, T F Djaa	afar, S D Indrasari, S	Widodo, N Cahyaningrum, A Fajariyah, Sulasmi, D E Susanto,	R Yanti
and E S Rahayu			
+ Open abstract	View article	PDF	
OPEN ACCESS Nixtamalization a N Musita	pplication to shelf	life of corn flour	012033
+ Open abstract	View article	PDF	
control point (CC Nglanggeran, Yog	P) determination or gyakarta	ing practices (GMP) implementation and critical n the cocoa powder processing in Agricultural Techno I	012034 Park
T F Djaafar, T Utam	ni, T Marwati, P C Pra	amesi, R Wikandari and E S Rahayu	
+ Open abstract	View article	PDF	
•	•	ned chocolate: A preliminary study nti, T Marwati, T F Djaafar, T Utami and E S Rahayu	012035
+ Open abstract	View article	PDF	
OPEN ACCESS The effect of tiwa musculus L.) S H Saputra, S Isma		nk on the malondialdehyde levels in mice (Mus	012036
+ Open abstract	View article	PDF	
• Open abstract	- View difficie		
and zinc and the p	parent of rice breed	swamp local brown rice as a nutrition source of iron ing	012037
I Khairullah and M			
+ Open abstract	View article	PDF	

OPEN ACCESS 012038

Cadmium binding to antioxidant enzymes: in silico study

N Komari and E Suhartono

R Rohadi, I Iswoyo and D Larasati

## Analysis and Methods Validation, Industrial Process Optimalization & Manufacturing Science and Technology

OPEN ACCESS 012045

Empty fruit bunches, potential fiber source for Indonesian pulp and paper industry

L Indriati, N Elyani and S F Dina

The effect of sodium bicarbonate ratio for the mechanical properties of underarm pads

🔼 PDF

+ Open abstract

**OPEN ACCESS** 

+ Open abstract

OPEN ACCESS

+ Open abstract

OPEN ACCESS

+ Open abstract

**OPEN ACCESS** 

+ Open abstract

rubber for crutches

card

Nasruddin, A T Bondan and S Agustini

View article

012052

IOP Conference Series: Materials Science and Engineering, Volume 980, 2020 - IOPscience **OPEN ACCESS** 012053 Characterization of 17-4 PH stainless steel metal injection molding feedstock using mixing torque data S Virdhian, M Doloksaribu, S Supriadi, N M Balfas, B Suharno and A D Shieddieque View article PDF + Open abstract Biorefinery, Bioenergy, and Renewabale Energy & Biotechnology **OPEN ACCESS** 012054 The initial study on the synthesis and characterization of NaZr<sub>2</sub>(PO<sub>4</sub>)<sub>3</sub> from West-Borneo ZrSiO<sub>4</sub> R Septawendar, F Arifiadi, D Taufik, K Wahyudi and Suhanda View article 🔁 PDF + Open abstract **OPEN ACCESS** 012055 The effect of chelating agents on the formation of manganese oxide (MnO) in the synthesis of sodium manganese oxide (Na<sub>2</sub>Mn<sub>3</sub>O<sub>7</sub>) H A Marlina, K Sebayang, S Gea, Z Noer, R Septawendar and B Sunendar View article 🔁 PDF + Open abstract **OPEN ACCESS** 012056 The comparison of cathodic and anodic plasma electrolysis performance in the synthesis of biodiesel N Saksono, J J C Pranata, Y Muharam and Harianingsih + Open abstract View article 🔁 PDF **OPEN ACCESS** 012057 Optimisation and characterisation studies of biodiesel production from black soldier fly larvae fed by soya residue A Kamari, S Ishak, M I A M Hussin, S T S Wong, J Jumadi and N M Yahaya + Open abstract View article 🔼 PDF **OPEN ACCESS** 012058 Conversion of rubber seed oil into biodiesel with potassium oxide alumina supported by  $(K_2O/Al_2O_3)$  catalyst J A Karo Karo, H Husin, F Nasution, F T Yani, S Maliki, D D Prayuda and F Hasfita + Open abstract View article 🔼 PDF **OPEN ACCESS** 012059 Performance and engine exhaust emissions in a mixture of pertamax with PET plastic oil

K Winangun, W T Putra, G A Buntoro, A Nirmala and I Puspitasari

+ Open abstract

| View article | PDF |

https://iopscience.iop.org/issue/1757-899X/980/1

### **Waste Treatment and Environmental Management**

**OPEN ACCESS** 

The potentials of biochar from agricultural waste as a carrier material of biofertilizer for swamplands

E Maftuah, M Saleh and E Pratiwi

5/1/2021

**OPEN ACCESS** 

+ Open abstract

**OPEN ACCESS** 

+ Open abstract

OPEN ACCESS

+ Open abstract

**OPEN ACCESS** 

+ Open abstract

of biodiesel

+ Open abstract

**OPEN ACCESS** 

A Susilawati, E Maftuah and A Fahmi

+ Open abstract

OPEN ACCESS 012066

10/14

Alternate wetting and drying system (AWD) combined with farmyard manure to increase rice yield and reduce methane emission and water use

N Al Viandari, T A Adriany and A Pramono

View article 🔼 PDF + Open abstract

**OPEN ACCESS** 

+ Open abstract

5/1/2021

**OPEN ACCESS** 

+ Open abstract

**OPEN ACCESS** 

+ Open abstract

OPEN ACCESS

+ Open abstract

**OPEN ACCESS** 

straw pulping

+ Open abstract

**OPEN ACCESS** 

Overcoming constraint of tidal swampland with water management with one-way flow system to increase of rice growth

W A Yusuf and E Setiawati

+ Open abstract

**OPEN ACCESS** 012073

Activated carbon from Nypa (Nypa fruticans) leaves applied for the Fe and Mn removal

I Syauqiah, M Elma, D P Mailani and N Pratiwi

+ Open abstract

View article

PDF

OPEN ACCESS 012074

The effect of addition of bacterium *Pseudomonas aeruginosa* on biodegradation of methyl orange dye by brown-rot fungus Gloeophyllum trabeum

+ Open abstract	View article	PDF	
OPEN ACCESS Degradation of lin	near alkylbenzene s	sulfonate (LAS) using TiO <sub>2</sub> -chitosan composite as a	012075
N A Rizky, U Irawa	ti and T Rohman		
+ Open abstract	View article	PDF	
OPEN ACCESS Water quality assorby ponding system	•	y of current palm oil mill effluent (POME) treatment	012076
J Jumadi, A Kamari	and S T S Wong		
+ Open abstract	View article	PDF	
OPEN ACCESS Comparing the eftreatment	fectiveness of chito	osan and conventional coagulants for coal wastewater	012077
A Maria, E Mayasar	ri, U Irawati and Zulfi	kurrahman	
+ Open abstract	View article	PDF	
anaerobic bacteria	1 0	sludge bed (EGSB) reactor using granulated wastewater treatment: pilot scale	012078
+ Open abstract	View article	<b>PDF</b>	
	rrate (FeO <sub>4</sub> <sup>2-</sup> ) and u	ultrasonic waves ability as <i>Coliform</i> antibacterial in antan	012079
N Kurniawati, S Sur	nariyati, K Karelius, L	Hakim, W Krestina and D A P Wardani	
+ Open abstract	View article	PDF	
	n lead ion adsorptiong ( <i>Dendrocalamus</i>	on determination performance using activated carbon s asper)	012080
A Zakaria, N Yulian	i, A Oktaviani and Fa	chrurrazie	
+ Open abstract	View article	PDF	
OPEN ACCESS The implementati L Indrayani and M	_	ry standard batik industry to develop eco-friendly	012081

+ Open abstract View article 🔁 PDF **OPEN ACCESS** 012082 The potential of food waste as bioplastic material to promote environmental sustainability: A review M O Ramadhan and M N Handayani 🔁 PDF View article + Open abstract **OPEN ACCESS** 012083 A review: The use of mangrove for biomonitoring on aquatic environment R Wilda, A M Hamdan and R Rahmi View article 🔁 PDF + Open abstract OPEN ACCESS 012084 Biodegradation of buried crude oil in soil microcosm by fungal co-culture DHY Yanto and A Hidayat **PDF** + Open abstract View article JOURNAL LINKS Journal home Information for organizers

Reprint services from Curran Associates


Search for published proceedings

Information for authors

Contact us







#### **PAPER • OPEN ACCESS**

# Preparation of magnetic nanoparticle biocomposites using rice husk and sugarcane bagasse fibers as the matrix

To cite this article: Y S Dewi et al 2020 IOP Conf. Ser.: Mater. Sci. Eng. 980 012007

View the <u>article online</u> for updates and enhancements.

## Preparation of magnetic nanoparticle biocomposites using rice husk and sugarcane bagasse fibers as the matrix

#### Y S Dewi, H Wijayanti, R A Lestari, I F Nata\*

Department of Chemical Engineering, Faculty of Engineering, Lambung Mangkurat University, South Kalimantan, Indonesia 70714

Email: ifnata@ulm.ac.id

**Abstract.** Fiber is one of the important components to construct a matrix structure. Biomass is a potential material as a fiber resource for matrix. Rice husk and sugarcane bagasse consist of 36.6 % and 60% cellulose, respectively. This current research focused on evaluating the production of amine functionalized magnetic nanoparticle biocomposites produced by mixture of rice husk (RH) and sugarcane bagasse (SB) fibers. First, RH and SB fibers were dried and crushed close to 60 mesh for each, followed by a delignification at 80 °C for 2 h in 1% w/v of NaOH. Through by one-step solvothermal process, it was done by adding delignified ratio of RH and SB fibers (1:1; 1:2; 1:3; 1:4) to mixture of ethylene glycol, FeCl<sub>3</sub>.6H<sub>2</sub>O, and 1.6-hexanediamine at 200 °C for 6 h. The magnetic nanoparticles appeared on the fibers surface which contained 97.97% Fe. The magnetite was formed proved by the specific peaks at 36°, 43°, and 57° by X-Ray Diffraction.(XRD). The Fourier Transformed Infrared (FT-IR) identified N–H bending vibration and Fe-O in the biocomposites at 1640 cm<sup>-1</sup> and 582 cm<sup>-1</sup>, respectively. The restructure of matrix, iron, and amine groups on the biocomposites surface can affect the adsorption capacity of various waste water treatments.

#### 1. Introduction

One of the biggest natural resources in South Kalimantan is rice. South Kalimantan has a unique type of rice known as "Beras Banjar". Cellulose content in the rice husk is 34.34%—43.80% [1]. Besides rice husk, another organic material that contains fiber is sugarcane bagasse. Sugarcane has cellulose content about 35.3%-45.5% [2]. The utilization of rice and sugarcane bagasse will generate waste. A large amount of this waste has impacted the environment. Nowadays, rice husks are only used to compress soft or burn soil. As a result, the combustion activity can cause air pollution. Meanwhile, sugarcane bagasse is usually used for paper making, animal feed [3] or fuel in the inseminator. The fiber content in both materials has the potential to be natural fibers used in biocomposites material production. One of the utilization of biomass waste for various applications is the use of adsorbent as it has good specific strength and is lightweight, environmentally friendly, and easy to get due to its abundant availability in the nature [4].

Through this biomass waste technology approach, it can be isolated to obtain fiber or cellulose. The RH and SB were designed to be a matrix for the adsorbent in ion removal and as hybrid composites. Modification surface of rice husk and sugarcane bagasse fibers was done to increase the properties by chemical treatment technique [5]. Besides, de-polymerizing lignin, hydrolyzing hemicellulose and breaking the covalent bonds between lignocellulosic components were done using aqueous sodium hydroxide (NaOH) solution in the RH and SB fiber treatments [6]. Many researchers have reported

Content from this work may be used under the terms of the Creative Commons Attribution 3.0 licence. Any further distribution of this work must maintain attribution to the author(s) and the title of the work, journal citation and DOI.

ICSTSI 2020 IOP Publishing

IOP Conf. Series: Materials Science and Engineering 980 (2020) 012007 doi:10.1088/1757-899X/980/1/012007

that utilization of biomass fibers is in accordance with the function as well as physical and mechanical properties of the material, such as an adsorbent that can absorb dyes [7,8] metal ions Cu (II) and Cd (II) and choromium [9,10] Pb(II) ions [11,12] and Fe(III) ions [13]. The combination of sugarcane bagasse fiber with carbon as an adsorbent as a biocomposite material to absorb color gives good results [14].

The source of fiber material in the composite manufacturing uses the cellulose fibers of RH and SB. The magnetic nanoparticles are attached on the fiber surface of RH and SB in the form of biocomposites by the matrix provided. In addition, the development of magnetic nanoparticle synthesis with a one-step process by modifying functional groups with rice husk fiber as an adsorbent has been investigated [1]. The novelty in this research is the fiber source for the biocomposites is from the combination of rice husk fiber and sugarcane bagasse fiber. There has been no research that develops biocomposites with a variety of these two fiber source compositions through a one-step process. This research is to investigate the best composition of combination of RH and SB fibers for the biocomposites formation. The characterization of biocomposites such as surface morphology, component content, crystalline structure, and functional groups are also investigated.

#### 2. Materials and methods

#### 2.1 Materials

The following are some materials used in this research. The rice husk was obtained in Gambut, Banjar District, and the sugarcane bagasse was obtained from an iced sugarcane seller in Banjarbaru, South Kalimantan. There were also 1.6-hexanediamine  $(C_6H_{12}N_2)$ , ethylene.glycol.  $(C_6H_6O_2)$ , iron (III) chloride hexahydrate (FeCl<sub>3</sub>.6H<sub>2</sub>O), sodium acetate anhydrous  $(C_2H_3NaO_2)$ , ethanol  $(C_2H_5OH)$  that were taken from UPT BPPTK LIPI. Last, hydrochloric acid (HCl) and sodium hydroxide (NaOH) were obtained from Sigma Aldrich.

#### 2.2. Delignification

Rice husk (RH) and sugarcane bagasse (SB) were washed to remove impurity particles, dried at  $80\,^{\circ}\text{C}$  for 24 h then crushed using a blender, and the RH and SB powder was sieved to pass  $\pm$  60 mesh size. Afterward, the dry powder of RH and SB was dissolved in 1% NaOH solution (40% v/v), then stirred at 100 rpm for 2 hours and heated at  $80\,^{\circ}\text{C}$  to remove the lignin. The RH and SB fiber powder was later washed with distilled water until the filtrate reached a neutral pH and dried for 3 hours at  $80\,^{\circ}\text{C}$ . The results of fibers were in the forms of RH-D and SB-D.

#### 2.3. Preparation of RH and SB fibers with magnetic nanoparticle biocomposites

The one-step solvothermal process was done to synthesize the combined fibers of RH and SB biocomposites that produced the magnetic nanoparticle biocomposites. First, 24 mL of ethylene glycol was added to 1.6 g of sodium acetate anhydrous and 0.8 g of iron (III) chloride were heated at 60 °C and stirred at 200 rpm for 15 minutes. During the time, 7 mL of 1.6 hexanediamine and 0.5 g of RH-D and SB-D were added into the solution with the weight ratios of 1:1; 1:2; 1:3 and 1:4. The mixture of fibers was put into a solvothermal reactor (Teflon Stainless Steel Autoclave) then heated at 200 °C for 6 h. After the reaction, the biocomposites were washed with distilled water and ethanol three times for each to remove any residual chemicals. Finally, it produced four types of biocomposites, namely BM-1:1, BM-1:2, BM-1:3; and BM-1:4.

#### 2.4. Characterization

Analysis of Field-Emission Scanning Electron Microscopy (FE-SEM, JOEL JSM-6500F) was used to observe the morphological structure of RH, BS, RH-D, SB-D, and BM. XRF measured the energy-dispersive X-Ray Fluorescence with a condition operation at 20 kv voltage and 77 UA current. The functional groups of the surface on RH, RH-D, SB, SB-D and BM were identified by Fourier Transform Infra-Red Spectrometry (FT-IR, bio-rad, digilab FTS-3500). Measurement of the X-ray

Diffraction (XRD) by using copper k-alpha ( $CuK\alpha$ ) radiation was performed using the Rigaku D/max-b XRD. The condition was kept at 400 kv voltage and 100 ma current. Crystalline Index (CrI) was calculated as in equations 1.

$$CrI = \frac{I_{002} - I_{am}}{I_{002}} \tag{1}$$

where CrI is crystalline index (%),  $I_{am}$  is intensity of amorph and  $I_{002}$  is intensity of crystal part.

#### 2.5. Analysis

Retro-titration method was conducted to determine the amine contents in the samples [15]. In brief, the analysis started by dropping 50 mg of samples into 0.01 M HCl of 25 mL. The mixture was shaken for 2 hours. Then, 5 mL of supernatant was titrated with 0.01 N NaOH after the centrifugation. The concentration of amine was calculated as in equations 2.

$$C_{NH_2} = \left[ \frac{(C_{HCl} \times V_{HCl}) - (5C_{NaOH} \times V_{NaOH})}{m_{sample}} \right]$$
 (2)

where m is mass of sample (g),  $C_{NaOH}$  is concentration of NaOH (mmol/L),  $V_{NaOH}$  is volume of NaOH which used in titration of unreacted acid excess (L),  $C_{HCl}$  is HCl concentration solution (mmol/L) and  $V_{HCl}$  is volume of HCl (L)

#### 3. Results and discussion

Rice husk (RH) and sugarcane bagasse (SB) are biomass cellulose that have a complex structure. In order to collect the cellulose, the materials should be processed through delignification. RH and SB gave differences on the structures of morphology and crystal, and functional groups in the samples. After the delignification process, the color of rice husk fiber changed from the initial color brown to grey. On the other hand, the original color of SB before the treatment with NaOH solution was brown and became brighter after the treatment. The changing of color in the materials is shown in figure 1 and 2 (inset). The micrograph results of rice husk and sugarcane bagasse in 60-mesh size by FE-SEM analysis with 5000x magnification are also shown in figure 1 and figure 2. Based on figure 1a, the surface of rice husk formed a lump which was identified as silica concentrated at a certain point observed by FE-SEM. Meanwhile, the surface of sugarcane bagasse fiber (figure 2a) had the conical protrusions and bright spots at the in-order distance identified as silica which was concentrated in the domical protrusion area, so that the fiber surface looked very undulated and had side-by-side sloping areas [16].




Figure 1. Images of the morphology of rice husk (a) before and (b) after delignification.

ICSTSI 2020 IOP Publishing

IOP Conf. Series: Materials Science and Engineering 980 (2020) 012007 doi:10.1088/1757-899X/980/1/012007

Rice husk and sugarcane bagasse fibers were produced through the delignification process by decomposing lignin, hemicellulose and silica contained in the fibers. In this case, the increasing roughness of the surface and the cracking of conical protrusions occurred due to the treatment with NaOH solution. In addition, due to the leaching of lignin, hemicellulose and silica the RH-D and SB-D became shrinking as shown in figure 1b and figure 2b.





Figure 2. Images of the morphology of sugarcane bagasse (a) before and (b) after delignification.

The morphological structure of magnetic nanoparticle biocomposites with the addition of 1.6-hexanediamine is shown on figure 3. The magnetic nanoparticles were grown on the fiber surface and smaller in size around 30-50 nm. To determine the particle size and to modify the surface spontaneously, hexanediamine played an essential role in the process of magnetic formation. The 1.6-hexanediamnie in the mixture will inhibit the magnetic growth from FeCl<sub>3</sub> because the amine groups are kept on the surface that prevents the particle growth [17]. The results of this study regarding the formation of magnetite are in accordance with the findings from [1,18,17].



**Figure 3**. Images of the morphology of rice husk and sugarcane bagasse biocomposites of a) BM-1:1; (b) BM-1:2; (c) BM-1:3 and (d) BM-1:4.

A different ratio of RH-D and SB-D in the preparation of biocomposites has shown a number of magnetic that could be produced from these materials. As shown in figure 3, all samples had been distributed well on the surface of fibers. Due to the structure and composition of the fibers, the samples had slightly different amine contents. The BM-1:1, BM-1:2; BM-1:3; and BM-1:4 contained as much as 2.64; 2.30; 2.30; 2.37 mmol/g of amine group, respectively. Further, the iron contents of BM-1:1, BM-1:2; BM-1:3; and BM-1:4 were detected by XRF as much as 97.97%, 97.52%, 96.49% and 95.58%, respectively. As a result, the highest iron and amine contents were found in the biocomposisites with ratio 1:1 or BM-1:1.

Analyses for crystalline index (CrI) and cellulose crystal structure of rice husk (RH) and sugarcane bagasse (SB) were done through XRD. The cellulose crystal displayed dominant peaks shown at an angle of 2 theta between 20°-80° [19]. In order to calculate the intensity of crystal in the samples, it was taken between the angles by XRD data. Meanwhile, the amorph characteristic showed wide diffraction of angle XRD pattern at 2 angle between 0°-20° at which the XRD pattern was seen to diffract widely [20]. Additionally, the lignocelluloses which contained cellulose had peaks in its amorphous form at 16.0° (cellulose I) and at 22.2° (cellulose II) in its crystal form (figure 4). The delignification treatment with NaOH solution of rice husk (RH) and sugarcane bagasse (SB) fibers could increase the intensity or crystal structure of the rice husk (19) and sugarcane bagasse fibers This caused the loss of hemicellulose and lignin content after treatment.

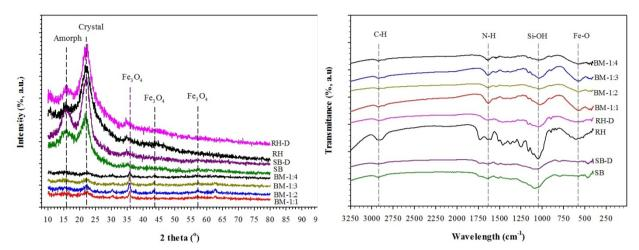
This study also recorded the increased crystalinity index (CrI) values of rice husk and sugarcane bagasse fibers which were 90.32% and 36.8% respectively as displayed in table 1. The crystalline cellulose had been formed due to the increased intensity of the crystal peaks while the peak of amorph showed a reduced polysaccharide structure identified through a broad peak [21]. The crystalline and amorph peaks were used as the indication to measure the organized crystalline cellulose and a less-organized polysaccharide structure.

Samples	Characterist	CrI (%)	
	Amorph (16.0 °C)	Crystal (22.2 °C)	
RH	464	665	43.319
RH-D	564	1029	82.447
SB	771	1208	56.680
SB-D	686	1218	77 551

Table 1. Components of peaks characteristics of RH, RH-D, SB, SB-D.

The apparent magnetic on the samples also could be identified by XRD. Based on figure 4, the specific peaks for magnetite was at 36°, 43°, and 57° (JCPDS card 39-0664). This proved that the magnetic was successfully formed in the biocomposites. Based on research of Nata et.al., 2018 (1), the results showed that the formation of magnetite was 30-50 nm size, the iron content in RHB-MH was about 19.85% which confirmed by an EDX analysis and the increased crystalinity index (CrI) of rice husk was about 16.77% confirmed by XRD.

The results of FT-IR spectra of RH, RH-D, SB, SB-D, BM-1:1; BM-1:2; BM-1:3; BM-1:4 can be seen in figure 5. The vibration spectra at 582 cm<sup>-1</sup> showed that Fe-O in Fe<sub>3</sub>O<sub>4</sub> stretched for all the samples of biocomposites. This peak did not appear on the RH and SB fibers. Modification of amine group in the biocomposites for N-H bending vibration was also confirmed by the specific peak at 1640 cm<sup>-1</sup>. In addition, the wavenumbers of RH and RH-D for C-H stretching vibration are shown at the peak of 2920 cm<sup>-1</sup>. Last, the wavenumber of Si content in the fibers was detected at 1050 cm<sup>-1</sup> as Si-OH band.



**Figure 4.** XRD analysis of RH, RH-D, SB, SS-D, BM-1:1; BM-1:2; BM-1:3; BM-1:4.

**Figure 5.** FT-IR spectra of RH, RH-D, SB, SS-D, BM-1:1; BM-1:2; BM-1:3; BM-1:4.

#### 4. Conclusions

Some conclusions are drawn from this study. The combination of rice husk (RH) and sugarcane bagasse (SB) fibers as the matrix for biocomposites was successfully prepared by a one-step hydrothermal process. The magnetic nanoparticles were formed on the surface of rice husk (RH) and sugarcane bagasse (SB) fibers approved by XRD and FE-SEM analyses. The best composition of RH-D and SB-D fibers was achieved in a ratio of 1:1. Moreover, the amine content in the particle was about 2.6 mmol/g which was confirmed by FT-IR. The magnetite was formed in this reaction, and this was proved by the specific peaks at 36°, 43°, and 57° by XRD. The magnetic nanoparticles appeared on the fiber surface that contained 97.97% Fe. All in all, the magnetic nanoparticle biocomposites based on the cellulose is a potential candidate as a matrix for biocomposites.

#### Acknowledgements

We would like to express our thanks to the DGHE, Ministry of Education and Culture of the Republic of Indonesia for the financial support for magister thesis research with contract No. 113.1.12/UN8.2/PG/2020.

#### References

- [1] Nata IF, Putra MD, Nurandini D, Irawan C, Fitriani R, Isnaini MD 2018 Rice Husk Fiber Magnetic Nanoparticle Biocomposites Preparation and Characterization IOP Conference Series: Earth and Environmental Science 175 12005
- [2] Supranto S, Tawfiequrrahman A, Yunanto DE 2015 Sugarcane Bagasse Conversion to High Refined Cellulose Using Nitric Acid, Sodium Hydroxide and Hydrogen Peroxide as the Delignification Agents. Journal of Engineering Science and Technology **35** 46
- [3] Ilindra, Ambuj, Dhake JD 2008 Microcrystalline Cellulose from Bagasse and Rice Straw Indian Journal of Chemical Technology **15** 497
- [4] Hameed BH, Ahmad AA 2009 Batch adsorption of methylene blue from aqueous solution by garlic peel, an agricultural waste biomass Journal of hazardous materials **164** 870
- [5] Rokbi M, Osmani H, Imad A, Benseddiq N 2011 Effect of Chemical treatment on Flexure Properties of Natural Fiber-reinforced Polyester Composite Procedia Engineering **10** 2092

- [6] Karp SG, Woiciechowski AL, Soccol VT, Soccol CR 2013 Pretreatment strategies for delignification of sugarcane bagasse: a review. Brazilian Archives of Biology and Technology **56** 679
- [7] Guimarães Gusmão KA, Alves Gurgel LV, Sacramento Melo TM, Gil LF 2012 Application of succinylated sugarcane bagasse as adsorbent to remove methylene blue and gentian violet from aqueous solutions Kinetic and equilibrium studies Dyes and Pigments **92** 967
- [8] Zhang Z, Moghaddam L, O'Hara IM, Doherty WOS 2011 Congo Red adsorption by ball-milled sugarcane bagasse Chemical Engineering Journal 178 122
- [9] Dos Santos VCG, De Souza JVTM, Tarley CRT, Caetano J, Dragunski DC 2011 Copper Ions Adsorption from Aqueous Medium Using the Biosorbent Sugarcane Bagasse In Natura and Chemically Modified Water, Air, & Soil Pollution 216 351
- [10] Mahmood-ul-Hassan M, Suthar V, Rafique E, Ahmad R, Yasin M 2015 Kinetics of cadmium, chromium, and lead sorption onto chemically modified sugarcane bagasse and wheat straw Environmental Monitoring and Assessment 187 470
- [11] Hamza IAA, Martincigh BS, Ngila JC, Nyamori VO 2013 Adsorption studies of aqueous Pb(II) onto a sugarcane bagasse/multi-walled carbon nanotube composite Physics and Chemistry of the Earth, Parts A/B/C 66 157
- [12] Yu J-X, Wang L-Y, Chi R-A, Zhang Y-F, Xu Z-G, Guo J 2013 Competitive adsorption of Pb<sup>2+</sup> and Cd<sup>2+</sup> on magnetic modified sugarcane bagasse prepared by two simple steps Applied Surface Science **268** 163
- [13] Nata IF, Mirwan A, Wicakso DR, Irawan C, Isnaini MD, Fitriani R 2020 Adsorption of Fe<sup>3+</sup> ion from Aqueous Solution onto Rice Husk Biocomposite Magnetic Nanoparticle IOP Conference Series: Earth and Environmental Science **506** 012006
- [14] Rattanachueskul N, Saning A, Kaowphong S, Chumha N, Chuenchom L 2017 Magnetic carbon composites with a hierarchical structure for adsorption of tetracycline, prepared from sugarcane bagasse via hydrothermal carbonization coupled with simple heat treatment process Bioresource technology 226 164
- [15] Nata IF, Sureshkumar M, Lee C-K 2011 One-pot preparation of amine-rich magnetite/bacterial cellulose nanocomposite and its application for arsenate removal RSC Advances 1 625
- [16] de Carvalho Neto AGV, Ganzerli TA, Cardozo AL, Fávaro SL, Pereira AGB, Girotto EM 2014 Development of composites based on recycled polyethylene/sugarcane bagasse fibers Polymer Composites 35 768
- [17] Irawan C, Nata IF, Lee C-K 2019 Removal of Pb(II) and As(V) using magnetic nanoparticles coated montmorillonite via one-pot solvothermal reaction as adsorbent Journal of Environmental Chemical Engineering 7 103000
- [18] Effendi EZ, Hariadi YC, Salaahuddin MD, Irawan C, Nata IF 2019 Utilization Of Rice Husk Cellulose as a Magnetic Nanoparticle Biocomposite Fiber Source for the Absorpstion of Manganese (Mn) Ions in Peat Water Journal of Science and Applied Chemistry 22 220
- [19] Hashemian S, Hosseini SH, Salehifar H, Salari K 2013 Adsorption of Fe(III) from Aqueous Solution by Linde Type-A Zeolite American Journal of Analytical Chemistry **04** 123
- [20] Mohadi R, Hidayati N, Lesbani A 2014 Adsorption Desorption of Chromium (III) Ion on Cellulose From Wood Powder International Journal Of Science and Engineering (IJSE) 7 77
- [21] Ghali L, Msahli S, Zidi M, Sakli F 2011 Effects of Fiber Weight Ratio, Structure and Fiber Modification onto Flexural Properties of Luffa-Polyester Composites Advances in Materials Physics and Chemistry 01 78